

IDT INTERNATIONAL LIMITED 萬威國際有限公司

(Incorporated in Bermuda with limited liability) (於百慕達註冊成立之有限公司) (Stock code 股份代號: 167)



Our Vision

Be a leading global company that consistently provides product innovation and creates values that enhance people's quality of life.

Our Mission

- expanding global presence through strengthening distribution network and leveraging international partnership.
- creating innovative products and services by application of new technology and unique design with high quality, user-friendliness and costeffectiveness.
- investing in Oregon Scientific brand through research & development, creative marketing and people development.
- driving business excellence to create the highest value to exceed the expectations of our customers, partners, employees and shareholders.

我們的理念

成為領導全球的企業,不斷推出有創新價值的產品,以提升 人們的生活質素。

我們的使命

- 擴展分銷網絡及利用國際合作夥伴的實力,不斷拓展萬 威的國際市場領域。
- 應用嶄新科技及獨特的設計,創造高效能、高質素及使用方便的產品與服務。
- 在產品研發,創新市場推廣及人才培育投入資源,以增 強品牌知名度。
- 追求卓越業績及創造更高價值,以超越客戶,合作夥伴、員工及股東的期望。

Contents 目錄

Corporate Profile	公司簡介	2
Group Financial Summary	集團財務概要	4
Corporate Information	公司資料	6
Corporate Structure	公司架構	8
Chairman's Statement	主席報告書	9
Operations Review	業務回顧	12
Employee Development and Social Responsibilities	員工發展與社會責任	18
Directors and Senior Management	董事及高級管理人員	21
Directors' Report	董事會報告書	25
Corporate Governance Report	企業管治報告書	34
Independent Auditor's Report	獨立核數師報告書	53
Consolidated Income Statement	綜合收益表	55
Consolidated Balance Sheet	綜合資產負債表	56
Consolidated Statement of Changes in Equity	綜合權益變動表	58
Consolidated Cash Flow Statement	綜合現金流轉報表	59
Notes to the Consolidated Financial Statements	綜合財務報表附註	61

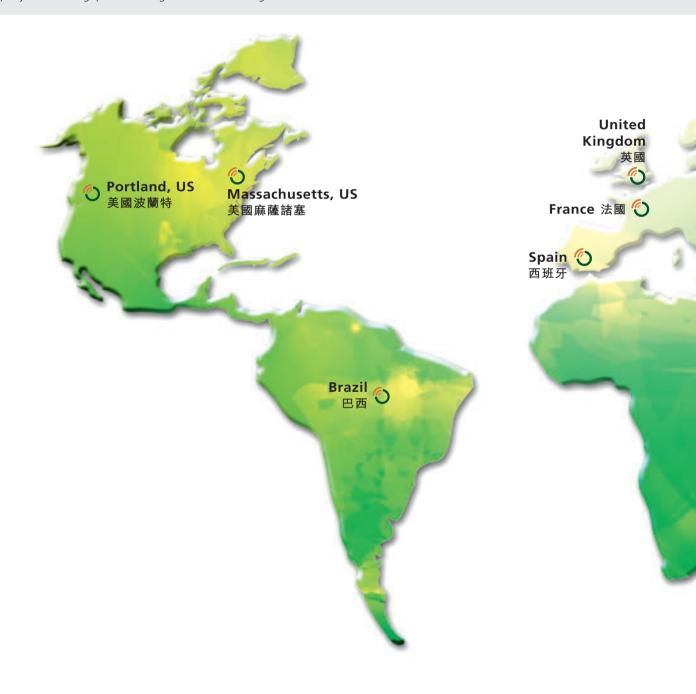
Corporate Profile 公司簡介

IDT, established in 1977, is a leader in the design, development, manufacturing, marketing and distribution of lifestyle consumer electronic products through the application of innovative LCD and microprocessor technology under three main categories: LCD consumer electronic products; electronic learning products and telecommunications products.

In the past 30 years, IDT's reputation and corporate image have been consistently developed in the international markets. IDT's own brand "Oregon Scientific" has been widely recognised globally. Its innovative consumer electronic products have gained high degree of recognition and consumer confidence for enhancing the people's quality of living.

IDT International Limited was listed on The Stock Exchange of Hong Kong Limited in 1988 (Stock Code: 167).

In 1997, as a spin-off from IDT International Limited, its LCD consumer electronic products division became a separate listed company on The Singapore Exchange Securities Trading Limited.

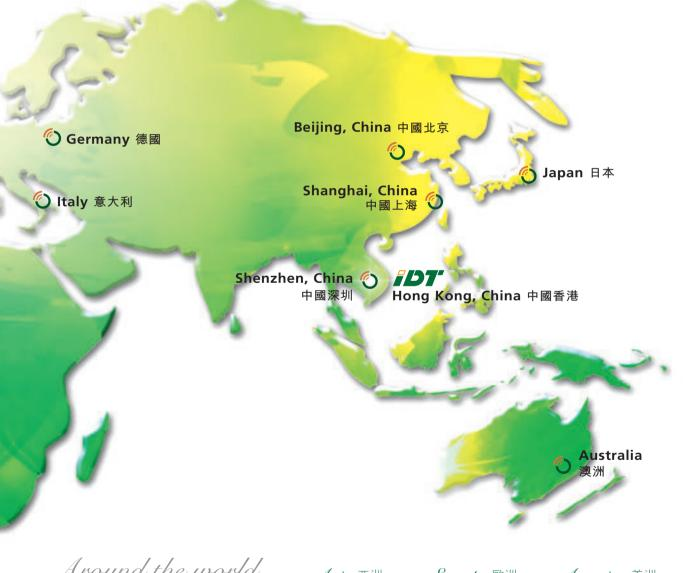


萬威,於一九七七年創立,為設計、開發、製造、市場推廣及分銷時尚生活電子消費產品之領導者。其產品應用先進的液晶體顯示(LCD)及微型處理器科技,主要可分為三個類別:液晶體顯示電子消費產品、電子教學產品及電訊產品。

過去三十載,萬威之聲譽和企業形象不斷邁向國際市場。萬威旗下品牌「Oregon Scientific」更成為世界聞名品牌,其創新電子消費產品已廣被認為能提升生活質素,更成為顧客信心保證。

萬威國際有限公司於一九八八年於香港聯合交易所有限公司上市(股份代號:167)。

於一九九七年,萬威國際有限公司分拆其液晶體電子消費產品部門,成為一間於新加坡交易所有限公司掛牌上市的獨立公司。



Around the world — Asia 亞洲 — Europe 歐洲 — America 美洲—

IDT operates 12 wholly owned marketing and distribution subsidiaries in 10 countries around the world. Our business presence has been established in over 35 countries through distributors.

萬威經由分佈於全球十個國家的十二間市場推廣及分銷全資附屬公司推廣業務。我們的業務領域遍佈至超過 三十五個國家,由分銷商經營。

Group Financial Summary 集團財務概要

RESULTS			業績					
		Year ended March 31,						
			在	は至三月三十一日	1止年度			
		2009	2008	2007	2006	2005		
		нк\$′М	HK\$'M	HK\$'M	HK\$'M	HK\$'M		
		港幣百萬元	港幣百萬元	港幣百萬元	港幣百萬元	港幣百萬元		
						(Restated)		
						(重列)		
Turnover	營業額	1,720.7	2,112.5	2,204.0	2,372.2	2,894.7		
Drafit (less) hafara tayatian	吃 我 並 ※ 利 (転 掲)	20.5	(2.7	(104.6)	(241.5)	107.1		
Profit (loss) before taxation Taxation	除税前溢利(虧損) 税項	38.5 (7.2)	62.7 (41.5)	(104.6) (30.6)	(241.5) (5.8)	187.1 (0.5)		
		(7.2)	(41.5)	(30.0)	(5.6)	(0.5)		
Profit (loss) for the year	本年度溢利(虧損)	31.3	21.2	(135.2)	(247.3)	186.6		
Attributable to:	可分為:							
Equity holders of the Company	本公司股權持有人	24.6	17.5	(151.1)	(263.4)	129.6		
Minority interests	少數股東權益	6.7	3.7	15.9	16.1	57.0		
	> >0.00 (1.1) p. m.							
		31.3	21.2	(135.2)	(247.3)	186.6		
Dividends	股息	Nil零	Nil零	Nil零	Nil零	166.9		
		HK cents	HK cents	HK cents	HK cents	HK cents		
		港幣仙	港幣仙	港幣仙	港幣仙	港幣仙		
		72 11 11	78.11	70.11	73 11 11	, 5		
Earnings (loss) per share	每股盈利(虧損)							
– Basic	一基本	0.98	0.70	(6.29)	(12.11)	6.22		
– Diluted	- 攤薄後	N/A 不適用	N/A 不適用	N/A 不適用	N/A 不適用	6.21		
PERFORMANCE DATA (RESTATED)	表現數據(重列)							
Average return on total	權益總額平均回報(%)							
equity (%)		2.4	1.7	(14.3)	(20.8)	8.7		
Net assets per share (HK cents)	每股資產淨值(港幣仙)	39.9	42.1	43.7	49.3	70.1		

ASSETS AND LIABILITIES

資產及負債

As at March 31,

於三月三十一日

	2009	2008	2007	2006	2005
	HK\$'M	HK\$'M	HK\$'M	HK\$'M	HK\$'M
	港幣百萬元	港幣百萬元	港幣百萬元	港幣百萬元	港幣百萬元
投资 物業	_	_	_	_	14.8
	210 7	252.0	260 1	307.1	318.0
					81.8
					26.4
	34.0	54.0			296.4
	45.0	40.4			
					78.8
					1,515.2
流動負債	(592.6)	(665.1)	(736.1)	(890.9)	(839.3)
總資產減流動負債	1,017.4	1,155.3	1,068.1	1,093.5	1,492.1
一年後到期之財務租約					
債務	(1.4)	(4.3)	(0.9)	(0.1)	(0.1)
一年後到期之銀行借貸	-	(78.5)	-	-	-
遞延税項負債	(17.7)	(17.9)	(18.9)	(21.5)	(27.8)
雄 关 飨 頞	008.3	1.054.6	1 0/10 3	1 071 0	1,464.2
少數股果權益	(251.0)	(260.9)	(264.8)	(256.4)	(276.1)
* 4 司职持计 左 1					
平公可股權持有人 所佔之權益	747.3	793.7	783.5	815.5	1,188.1
	債務 一年後到期之銀行借貸 遞延税項負債 權益總額 少數股東權益 本公司股權持有人	#K\$'M 港幣百萬元 投資物業 - 物業、機器及設備 219.7 無形資産 78.8 商譽 34.0 長期銀行存款 - 遞延税項資産 45.8 流動資産 1,231.7 流動負債 1,017.4 (592.6) 總資産減流動負債 1,017.4 - (592.6) 總資産減流動負債 (1.4) - 年後到期之銀行借貸 - 遞延税項負債 (17.7) 權益總額 998.3 (251.0)	HK\$'M 港幣百萬元 港幣百萬元 港幣百萬元 上投資物業	HK\$'M	HK\$'M HK\$'M HK\$'M HK\$'M 港幣百萬元 港幣百萬元 港幣百萬元 港幣百萬元 港幣百萬元 港幣百萬元 港幣百萬元 大田 大田 大田 大田 大田 大田 大田 大

Corporate Information 公司資料

DIRECTORS

Executive:

Raymond Chan, JP, Chairman & Chief Executive Officer Chan Pau Shiu Yeng, Shirley

Independent Non-Executive:

Lo Kai Yiu, Anthony Kao Ying Lun Jack Schmuckli Kenichi Ohmae

AUDIT COMMITTEE

Lo Kai Yiu, Anthony, *Chairman* Kao Ying Lun Jack Schmuckli

NOMINATION COMMITTEE

Jack Schmuckli, *Chairman*Kao Ying Lun
Chan Pau Shiu Yeng, Shirley

REMUNERATION COMMITTEE

Jack Schmuckli, *Chairman* Kao Ying Lun Chan Pau Shiu Yeng, Shirley

COMPANY SECRETARY

Fung Yee Man

PRINCIPAL BANKERS

The Hongkong and Shanghai Banking Corporation Limited BNP Paribas

AUDITORS

Deloitte Touche Tohmatsu

董事

執行:

陳煒文,太平紳士(主席兼行政總裁) 陳鮑雪榮

獨立非執行:

羅啟耀 高英麟 Jack Schmuckli 大前研一

審核委員會

羅啟耀*(主席)* 高英麟 Jack Schmuckli

提名委員會

Jack Schmuckli(*主席)* 高英麟 陳鮑雪瑩

薪酬委員會

Jack Schmuckli *(主席)* 高英麟 陳鮑雪榮

公司秘書

馮綺文

主要往來銀行

香港上海滙豐銀行有限公司 法國巴黎銀行

核數師

德勤 • 關黃陳方會計師行

SOLICITOR

Bermuda:

Conyers Dill & Pearman

SHARE REGISTRARS

Bermuda:

The Bank of Bermuda Limited Bank of Bermuda Building 6 Front Street Hamilton HM 11 Bermuda

Hong Kong:

Union Registrars Limited Rooms 1901-02, Fook Lee Commercial Centre Town Place 33 Lockhart Road, Wanchai Hong Kong

BERMUDA REGISTERED OFFICE

Clarendon House, Church Street Hamilton HM 11 Bermuda

HONG KONG PRINCIPAL PLACE OF BUSINESS

Block C, 9th Floor, Kaiser Estate 41 Man Yue Street Hunghom, Kowloon Hong Kong

STOCK CODE

167

WEBSITE

www.idthk.com www.oregonscientific.com

INVESTOR RELATIONS CONSULTANT

Strategic Financial Relations Limited

律師

百慕達:

Conyers Dill & Pearman

股份過戶登記處

百慕達:

The Bank of Bermuda Limited Bank of Bermuda Building 6 Front Street Hamilton HM 11 Bermuda

香港:

聯合證券登記有限公司 香港 灣仔駱克道33號 中央廣場 福利商業中心1901-02室

百慕達註冊辦事處

Clarendon House, Church Street Hamilton HM 11 Bermuda

香港主要營業地點

香港 九龍紅磡 民裕街41號 凱旋工商中心9樓C座

股份代號

167

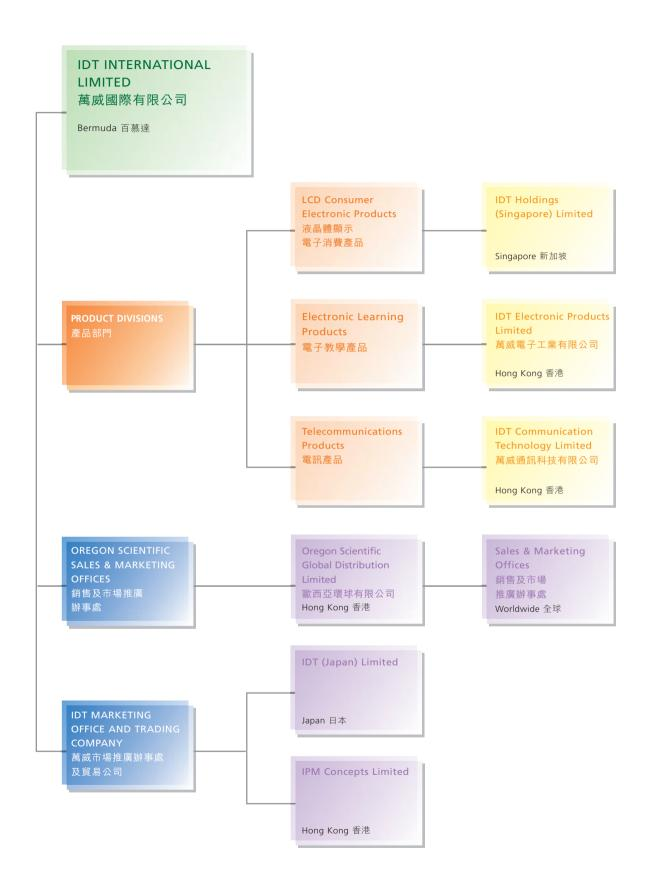
網址

www.idthk.com www.oregonscientific.com

投資者關係顧問

縱橫財經公關顧問有限公司

Corporate Structure 公司架構



Chairman's Statement 主席報告書



Dear Shareholders,

On behalf of the Board of Directors, I am pleased to present the Group's annual report for the year ended March 31, 2009.

Financial year 2009 was a challenging year, not just for the Group, but for the whole industry and the global economy. The financial turmoil swept the entire world and inevitably affected consumer sentiment, particularly in the second half of the financial year. As a result, the Group's sales decreased by 19% to HK\$1,720.7 million. Despite this, the Group had been able to improve profitability through successful finetuning of its business model and enhancement of operational efficiency. Net profit attributable to equity holders increased by 41% to HK\$24.6 million. Gross margin surged by 1% to 37% while total operating expenses decreased 16% to HK\$619.5 million. Furthermore, the Group's liquidity position and working capital continued to improve.

In a nutshell, the Group adopted the following strategies in order to achieve growth in profit during the year:

- replace unprofitable small accounts and recruit new distributors to increase sales penetration more effectively
- restructure overseas sales and distribution offices to allow flexibility towards changing market demand
- develop innovative and new categories of products that align with the premium life-style image of Oregon Scientific and support the trading up strategy

致各股東:

本人謹代表董事會提呈本集團截至二零零九年三月 三十一日止年度之年報。

二零零九年財政年度對本集團、整個行業以至全球經濟都充滿挑戰。金融危機席捲全球,打擊消費氣氛,情況於財政年度下半年尤其顯著。結果,本集團之銷售額減少19%至港幣1,720.7百萬元。儘管如此,本集團憑藉成功調整業務模式及提升營運效益,因此仍能夠錄得盈利增長。股權持有人應佔純利增加41%至港幣24.6百萬元。毛利率上升1%至37%,而總營運開支則減少16%至港幣619.5百萬元。此外,本集團之資金流動狀況及營運資金水平亦持續錄得改善。

概括而言,年內,本集團採取下列措施,成功令業 務錄得溢利增長:

- 取代並無利潤前景之小賬目,聘請新分銷商以 更有效地增加銷售滲透
- 重整海外業務之銷售及分銷辦事處以靈活應變 市場需求之轉變
- 開發嶄新之產品系列,體現Oregon Scientific 之精優產品形象及支持精優產品之策略

- expand into new channels such as E-Commerce to complement sales in traditional channels
- improve supply chain and materials management, to achieve reduction in cost of purchase and better inventory control
- increase production efficiency and tighten control on delivery lead time to reduce cost of manufacture
- strive for operational efficiency improvement to contain operating cost and increase productivity
- improve cashflow and minimize cost of financing via the centralized treasury management

OUTLOOK

We expect weak consumer sentiment and poor economic environment to continue at least in 2009. The Statistics Department of Hong Kong announced a decrease of 22.2% in total volume of exported goods in the first quarter of 2009 over the same period last year. Meanwhile, many institutions still predict a decline in world economy with various degrees of recession in key markets in the coming year. Despite all these challenges, with the Group's proven record of turning challenges into opportunities, we are committed to further improve profitability and liquidity.

To achieve these goals and to combat against the challenging operating environment, we will focus our resources on the following:

Drive Innovation and Grow New Product Categories

The Group will maintain, if not increase, our investment in research and development, while continue to leverage on external partnerships in product design and applications. Riding on the premium life-style image of the Oregon Scientific brand, a full collection of the Wellness products will be launched. The Group is dedicated to develop world class and technologically advanced products with on-going innovation and design capability, to satisfy the needs of customers in different age group, gender and living environment.

Expand New Markets and New Channels

In existing markets, we will transform and consolidate small key accounts and focus on new markets and new channels with an aim to increase sales penetration and build up a strong brand communication network.

- 增加至電子商貿等新渠道,與傳統之銷售渠道 相輔相成
- 加強供應鏈及物料管理,以減低採購成本及達 致更佳存貨控制
- 加強生產效能及嚴謹控制交付時間,以減低生產成本
- 致力提升經營效益,以維持經營成本及促進生產力
- 透過中央庫存管理增加現金流量及將融資成本 減至最低

展望

本集團預期二零零九年之消費信心及經濟環境將會持續疲弱。香港政府統計處公佈,二零零九年第一季度之出口貨品總數較去年同期減少22.2%。此外,多間機構仍然預測全球經濟於未來一年呈現衰退,而主要市場更出現若干程度之經濟倒退。儘管面對種種挑戰,憑藉本集團轉危為機之往績,本集團承諾將會進一步加強盈利能力及流動資金。

為達致目標及應付充滿挑戰之經營環境,本集團將 集中資源於以下各方面:

推動創新及發展新產品系列

本集團將維持(倘並無增加)於研發方面之投資,並繼續藉著外界合作夥伴於產品設計及應用方面之優勢。藉著Oregon Scientific品牌於優質生活品味之品牌形象,本集團將推出全套系列之保健產品。本集團憑藉不斷改良及提升設計能力,致力開發世界級先進科技產品,以滿足不同年齡、性別及階層之客戶需求。

開拓新市場及新渠道

於現有市場,本集團將改革及整固小型主要賬目並 專注於新市場及銷售渠道,以增加銷售滲透及建立 強勁品牌交流網絡。

Improve Operational Excellence

Although the Group may benefit from easing raw materials and labor costs, we will continue to enhance our supply chain management and achieve cost efficiency improvement. The Group will ride on its centralized procurement function, with just-in-time manufacture through a balance of in-house and outsource production, strengthen the demand forecasting process in order to improve inventory management and tighten production and delivery lead-time.

Looking forward, despite the impact of the global economic downturn and an uncertain operating environment, the Group is well prepared for the challenges ahead. The Group will continue to develop innovative smart living products which satisfy our customer's needs. As always, the Group is committed to improving profitability and generating good returns to our shareholders.

APPRECIATION

On behalf of the Board of Directors, I wish to express my gratitude to our shareholders and business associates for the continued support and extend our appreciation to our management team and staff members for their hard work and dedication in the past financial year.

Raymond Chan, JP Chairman & Chief Executive Officer

harlynn

July 7, 2009 Hong Kong

提升營運表現

儘管本集團可享有較低之原材料及勞工成本,本集 團將繼續加強其供應鏈管理,務求達致更佳成本效 益。本集團將藉著其中央採購措施、透過集團內部 及外判生產之配合達至準時生產及加強需求預測程 序,以提升存貨管理及縮減生產及付運時間。

展望將來,儘管受到全球經濟衰退及經營環境不明 朗之影響,本集團已準備就緒面對未來之挑戰。本集 團將繼續開發迎合客戶需求之創新時尚生活產品。 一如既往,本集團承諾定必提升盈利能力,為股東締 造最佳回報。

致謝

本人謹代表董事會感謝各股東及業務夥伴一直對本 集團之支持,亦感謝管理團隊及全體員工於過去財 政年度內努力不懈的工作及盡心效力。

Marlapur

陳煒文,太平紳士 主席兼行政總裁

二零零九年七月七日 香港

Operations Review 業務回顧

OPERATIONS REVIEW

The financial year 2009 was a challenging one. The financial turmoil had swept the entire world and inevitably affected the consumer sentiment, particularly in the second half of the financial year. However, the Group's profit attributable to equity holders increased 41% to HK\$24.6 million for the year ended March 31, 2009. This was achieved through our persistent effort to implement our new business model, focusing on containing costs and on high margin products.

The Group's turnover for the year ended March 31, 2009 amounted to HK\$1,720.7 million, a 19% reduction from last year. This was mainly attributable to the exit of non-core products and decline in customer demand especially in Americas and Europe.

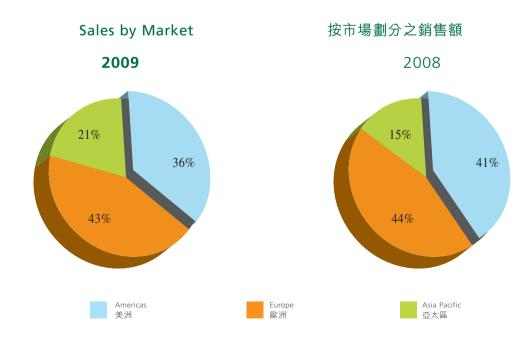
Total sales of the Oregon Scientific brand products for the year ended March 31, 2009 was HK\$1,033.4 million, a decrease of 25% from last year. ODM sales dropped only by 7% to HK\$687.3 million. However, sales in the Asia Pacific region recorded an increase of 11% and 13% over last year for both Oregon Scientific brand and ODM respectively.

業務回顧

二零零九年財政年度充滿挑戰。金融危機橫掃全球,嚴重打擊消費氣氛,尤以財政年度下半年為甚。然而,本集團截至二零零九年三月三十一日止年度之股權持有人應佔溢利增加41%至港幣24.6百萬元,實有賴本集團致力實施新業務模式、集中於控制成本及高利潤產品。

本集團截至二零零九年三月三十一日止年度之營業額為港幣1,720.7百萬元,較去年下跌19%,主要由於本集團不再生產非核心產品及消費者需求減少所致,特別是於美洲及歐洲。

截至二零零九年三月三十一日止年度,Oregon Scientific品牌產品之總銷售額為港幣1,033.4百萬元,較去年下跌25%。原設計製造產品之銷售額只下跌7%至港幣687.3百萬元。然而,Oregon Scientific品牌及原設計製造產品於亞太區之銷售額分別較去年增長11%及13%。



The Group's gross profit for the year ended March 31, 2009 was HK\$632.4 million, decreased 16% from last year. However, gross margin increased from 36% to 37%. The increase in gross margin was the result of the combined effort in streamlining

the number of product groups, focusing on profitable sales, re-engineering product design and strengthening the centralized supply chain management. The Group will continue to strive to increase production efficiency through factory and plant rationalization for better efficiency and returns.

Distribution and selling expenses decreased 20% to HK\$332.9 million, in line with the drop in sales. Administrative expenses reduced 16% to HK\$197.4 million which included an exchange loss of HK\$14.4

million. If excluding current year's exchange loss of HK\$14.4 million, administrative expenses would have dropped 22% to HK\$183.0 million. Research and development investment remains an important driver for innovation for new products to the Group. Total research and development investment continues to be maintained at 5% of the Group's total sales.

Total operating expenses decreased 16% to HK\$619.5 million. Excluding exchange loss of HK\$14.4 million, total operating expenses dropped 18% to HK\$605.1 million. Operating profit dropped from HK\$86.7 million to HK\$54.3 million. If excluding this year's exchange loss of HK\$14.4 million and last year's exchange gain of HK\$47.0 million, operating profit this year would be HK\$68.7 million compared with last year's HK\$39.7 million. This represented HK\$29.0 million or 73% improvement over last year.

本集團截至二零零九年三月三十一日止年度之毛利 為港幣632.4百萬元,較去年減少16%。然而,毛利 率由36%增加至37%。毛利增加主要為精簡產品類 別數目、致力於具利潤前景之銷售、重新籌劃產品設

計及加強中央化供應鏈管理之成果。本集團將繼續致力透過最優化之生產設施及廠房以提升生產效率,從而取得最佳效率及回報。

分銷及銷售開支減少20%至港幣332.9百萬元,與銷售情況一致。行政開支減少16%至港幣197.4百萬元,當中包括匯兑虧損港幣

14.4百萬元。若撇除本年度之匯兑虧損港幣14.4百萬元,行政開支則減少22%至港幣183.0百萬元。研發投資仍是本集團推動創意新產品之關鍵。研發投資佔本集團總銷售額仍然維持於5%。

本集團之總營運開支減少16%至港幣619.5百萬元。若撇除匯兑虧損港幣14.4百萬元,總營運開支則減少18%至港幣605.1百萬元。經營溢利由港幣86.7百萬元減少至港幣54.3百萬元。若撇除本年度之匯兑虧損港幣14.4百萬元及去年之匯兑收益港幣47.0百萬元,本年度之經營溢利將為港幣68.7百萬元,而去年則為港幣39.7百萬元,即較去年上升73%或港幣29.0百萬元。

Sales by Product Group 按產品類別劃分之銷售額 2009 2008 18% 18% 49% 45% 37% 33% LCD Consumer Electronics Products Electronic Learning Products Telecommunication and other Products 電子教學產品 液晶體顯示電子消費產品 電訊及其他產品

OREGON SCIENTIFIC

Total sales in the Oregon Scientific brand was HK\$1,033.4 million, a drop of 25% compared to last year. This represented 60% of the Group's total sales.

The global economic downturn caused a reduction in demand in the US and Europe, which in turn caused sales in Americas to drop 32% to HK\$416.5 million and sales in Europe to drop 23% to HK\$504.8 million. Re-engineering of Oregon Scientific's business continues to strengthen the leadership position of the Time and Weather category through product innovation and streamlining of fixed overheads.

On the other hand, sales in Asia Pacific recorded a strong growth of 11% to HK\$112.1 million. The launch of the new Health & Wellness, and Sports & Fitness categories was well received by the market, particularly in the successful launch of the I-Balance negative ion accessories collection and the new back massager "I-Comfort".

LCD CONSUMER ELECTRONIC PRODUCTS

Sales dropped 11% to HK\$843.6 million, accounting for 49% of the Group's total sales.

Sales of Oregon Scientific branded products decreased 20% to HK\$474.3 million. The drop in sales reflected the keen competition on mature and traditional products, which in turn caused pricing pressure. The introduction of new products such as crystal clocks and weather forecast watches, partly helped mitigate the effects of market competition.

ODM sales increased 4% to HK\$369.3 million. The Group is committed to producing high end products with innovative designs and technology. The Group also strives to offer quality solutions and to meet the needs of its ODM customers who embrace active lifestyles, appreciate new technologies and at the same time are both environmental and health conscious.

ELECTRONIC LEARNING PRODUCTS

Sales dropped 26% to HK\$575.8 million, accounting for 33% of the Group's total sales.

Sales of Oregon Scientific branded products decreased 27% to HK\$462.0 million. Notwithstanding the good performance of its award-winning products such as Action Camera and Smart Globe in the current year, overall performance was affected by the decrease in sales from traditional laptop business and decline in customer demand in a weak global market environment.

OREGON SCIENTIFIC

Oregon Scientific品牌之總銷售額為港幣1,033.4百萬元,較去年下跌25%,佔本集團總銷售額之60%。

全球經濟衰退導致美洲及歐洲之需求減少,令美洲之銷售額下跌32%至港幣416.5百萬元,而歐洲之銷售額則下跌23%至港幣504.8百萬元。本集團重新籌劃Oregon Scientific之業務,務求透過產品革新及精簡固定經常性開支,以繼續提升時間及天氣資訊產品系列之領導地位。

另一方面,亞太區之銷售額錄得強勁增長11%至港幣112.1百萬元。本集團新推出之健康及保健以及運動及健身產品系列廣受市場歡迎,特別是成功推出I-Balance負離子配飾系列及嶄新之背部按摩器「I-Comfort」。

液晶體顯示電子消費產品

整體銷售額下跌11%至港幣843.6百萬元,佔本集團 總銷售額之49%。

Oregon Scientific品牌產品之銷售額減少20%至港幣474.3百萬元,銷售額下跌乃由於發展成熟及傳統產品之競爭激烈,因此對產品定價構成壓力。本集團推出水晶鐘及配備天氣預報功能之手表等新產品後,均有助減低部份市場競爭之影響。

原設計製造產品之銷售額增加4%至港幣369.3百萬元。本集團承諾生產具創新設計及科技之高檔產品。本集團亦致力為其原設計製造客戶提供最佳解決方案及迎合其崇尚活躍生活、追求新科技,並同時符合環保及健康需要之要求。

電子教學產品

整體銷售額減少26%至港幣575.8百萬元,佔本集團 總銷售額之33%。

> Oregon Scientific品牌產品之銷售額減少 27%至港幣462.0百萬元。儘管其免提 防水數碼攝錄機及「SmartGlobe™」(智 能地球儀)等得獎產品於本年度錄得良 好表現,惟傳統手提電腦業務之銷售下 跌及全球經濟環境疲弱令消費需求下跌,

均對整體銷售造成影響。

ODM sales decreased 21% to HK\$113.8 million, largely attributable to the decreasing customer demand and poor market sentiment. The Group continues to stick to its strategy of focusing on premium and high margin products without sacrificing quality.

原設計製造產品之銷售額減少21%至港幣113.8百萬元,大部份由於消費需求減少及市場氣氛疲弱所致。 本集團將繼續實施主攻利潤較高優質產品之策略。

TELECOMMUNICATION AND OTHER PRODUCTS

Sales dropped 23% to HK\$301.3 million, accounting for 18% of the Group's total sales.

Sales of Oregon Scientific branded products decreased 36% to HK\$97.1 million. Intense competition in the cordless phone market combined with contraction in customer demand in the US and Europe contributed to the decrease in sales. On the other hand, Asia Pacific recorded a big jump in sales by 109%. The growing awareness on health issues in Hong Kong led to a good performance in sales of Oregon Scientific Branded products, particularly in the Health and Wellness category.

電訊產品及其他產品

整體銷售額減少23%至港幣301.3百萬元,佔本集團 總銷售額之18%。

Oregon Scientific品牌產品之銷售額減少36%至港幣97.1百萬元。由於無線電話市場之競爭激烈,加上美國及歐洲客戶之需求減少,因此銷售額減少。另一方面,亞太區之銷售額則錄得大幅增長109%。隨著香港對健康問題日益關注,令Oregon

Scientific品牌產品之銷售錄得良好表現,

特別是健康及保健系列。

WORKING CAPITAL

The inventory balance as at March 31, 2009 was HK\$249.1 million, which represented a decrease of 13% compared with last year, largely due to improvement in supply chain management. Inventory turnover increased to 84 days compared with last year's 77 days.

Trade debtors balance as at March 31, 2009 was HK\$225.7 million, a 38% decrease compared with last year. Trade debtors turnover was 48 days compared with last year of 63 days, as a result of the improvement in debt collection.

LIQUIDITY AND TREASURY MANAGEMENT

The Group's total borrowings as at March 31, 2009 were HK\$350.2 million (2008: HK\$399.6 million). The borrowings are all current in nature, mainly denominated in HK dollars and on floating rates basis. Gearing ratio decreased from 38% to 35% at March 31, 2009. At the balance sheet date, there was no charge on the Group's assets and there were 2,502,271,088 ordinary shares in issue.

The Group's total cash and bank balances were HK\$632.4 million (2008: HK\$638.7 million). Net cash position as at March 31, 2009 was HK\$282.2 million, an increase of HK\$43.1 million or 18% against previous year end. The Group has sufficient cash and liquidity to meet its financial needs.

營運資金

二零零九年三月三十一日之存貨結餘為港幣249.1百萬元,較去年減少13%。此乃由於改良供應鏈管理所致。存貨周轉日數增加至84天,去年則為77天。

於二零零九年三月三十一日,應收賬款為港幣225.7 百萬元,較去年減少38%。應收賬款周轉期為48天 (去年為63天)。由於加強收回債務所致。

流動資金及財務管理

於二零零九年三月三十一日,本集團之總借貸為港幣350.2百萬元(二零零八年:港幣399.6百萬元)。該等借貸屬於流動負債,主要以港元計值及以浮動利率計息。資本負債比率由38%下降至二零零九年三月三十一日之35%。於結算日,本集團資產並無抵押及已發行2,502,271,088股普通股。

本集團之總銀行結餘及現金為港幣632.4百萬元(二零零八年:港幣638.7百萬元)。於二零零九年三月三十一日,現金淨額達港幣282.2百萬元,較去年年結時之結餘增加港幣43.1百萬元或18%。年內,本集團具備充裕現金及流動資金,足以應付營運資金所需。

The Group's exposure to foreign currency stems mainly from the net cash flow and net working capital translation of its overseas subsidiaries. Hedging of foreign currency exposures is done through natural hedges and forward contracts. As at March 31, 2009, there were forward contracts in place to hedge against possible exchange risk from future net cash flows. Speculative currency transactions are strictly prohibited. Management of currency risk is the responsibility of the Group's headquarters in Hong Kong.

CAPITAL EXPENDITURE

For the year ended March 31, 2009, the Group invested HK\$30.8 million (2008: HK\$42.5 million) in capital expenditure, mainly in purchases of plant and machinery, equipment and computer systems. These capital expenditures were financed primarily by internal resources.

There were no material acquisition and disposals of subsidiaries and associated companies in the course of the year ended March 31, 2009.

CONTINGENT LIABILITIES

As at March 31, 2009, the Group had no contingent liabilities (2008: nil).

HUMAN RESOURCES AND REMUNERATION POLICY

As at March 31, 2009, the Group had about 3,249 employees. The Group fully recognizes the importance of its employees who contribute significantly to its success and continues to maintain and upgrade the capabilities of its workforce by providing them with adequate and regular training.

The Group's remuneration policy is to provide compensation packages at market rates which reward individual's performance and attract, retain and motivate high quality employees. The compensation packages offered by the Group are comparable with other organizations of similar size and business nature and are reviewed annually. The components of employee's remuneration package consists of base salary, double pay, fringe benefits including pension scheme, medical insurance, life and personal accident insurance, employee compensation and business travel insurance as well as incentives like discretionary cash bonus and the opportunities to participate in the Group's share option schemes.

Details of the schemes and the number of options granted to the Group's employees are set out in note 25 to the financial statements from page 103 to page 109. Details of pension schemes operated by the Group are set out in the note 31 to the financial statements on page 117. In Xixiang, Shenzhen, China where the Xixiang Facilities are located, staff welfare rates 本集團之外幣風險主要來自兑換其海外附屬公司流動現金淨額及營運資金淨額。本集團積極運用自動對沖及遠期合約對沖外匯風險。於二零零九年三月三十一日,本集團已運用遠期合約對沖因兑換集團未來流動現金淨額而可能產生之外匯風險。本集團嚴禁任何投機性貨幣交易。外幣風險之管理工作由本集團香港總部進行。

資本開支

截至二零零九年三月三十一日止年度,本集團於資本開支方面的投資達港幣30.8百萬元(二零零八年:港幣42.5百萬元),主要用於購置廠房及機器、設備及電腦系統。此等資本開支主要以內部資源撥付。

截至二零零九年三月三十一日止之年度內,本集團 並沒有進行有關附屬公司及聯營公司的重大收購及 出售。

或然負債

於二零零九年三月三十一日,本集團並無或然負債 (二零零八年:無)。

人力資源及薪酬政策

於二零零九年三月三十一日,本集團僱用約3,249名僱員。本集團深明僱員對本集團取得今日成就實在功不可沒,並為員工提供充足及定期培訓,藉以不斷保持及提升員工之工作表現。

本集團之薪酬政策旨在提供符合市場水平的薪津組合,以回報僱員之個人表現,並且吸引、挽留並激勵能幹員工。本集團之薪津組合可與其他規模和業務性質相若之機構提供薪津組合媲美,而本集團亦會每年對此進行檢討。僱員之薪津組合包括以下各項:基本薪金、雙糧及額外福利(包括退休保障計劃、醫療保險、人壽及個人意外保險、僱員補償及公幹保險)。此外集團亦提供酌情現金花紅等獎勵,而僱員亦有機會參與本集團之購股權計劃。

有關計劃及其授予本集團員工之購股權數目詳情載 於第103頁至第109頁之財務報表附註25。本集團提 供之退休保障計劃之詳情載於第117頁之財務報表附 註31。於西鄉設施之所在地,中國深圳西鄉,員工福 are set with reference to the prevailing labour laws in China. Accommodation and leisure facilities are also provided to local staff at Xixiang Facilities.

The Group's remuneration philosophy for executive directors and senior executives is based upon creating a strong link between performance and reward in accordance with the following principles:

- Fixed salaries and benefits are set at median-market level against comparator groups of companies selected on the basis of similar size and business nature and benchmarked with the prevailing market conditions; and
- Performance-related bonus is linked to the achievement of pre-defined performance targets including financial targets, performance index and pre-agreed management objectives.

The emolument of the directors are recommended by the remuneration committee with reference to companies of comparable business type or scale, and the nature and quantity of work at both Board and Board Committee levels (including frequency of meetings and nature of agenda items) in order to compensate directors reasonably for their time and efforts spent. The directors' emolument is approved by the Board pursuant to the mandate granted by the shareholders at annual general meetings. It comprises of five components, namely base salary, benefits, annual performance-related bonus, share options and pension scheme. In addition, each director is paid a basic director's fee for his/her service as director of the Company. Additional fees are paid to a director for appointment as a member of a particular committee. Non-executive directors receive no base pay, benefits, bonus or pension except director's fee and reimbursement for expenses incurred in connection with their directorship of the Company. No individual director is allowed to participate in the procedures for deciding his/ her individual remuneration package. Full details of the remuneration of and fees paid to the directors in the year ended March 31, 2009 are set out in note 7 to the financial statements on page 85. All directors are entitled to participate in the share option schemes of the Company and its Singapore listed subsidiary. Details of the schemes and the number of options granted to directors of the Company are set out in note 25 to the financial statements from page 103 to page 109.

Raymond Chan, JP

Chairman & Chief Executive Officer

July 7, 2009 Hong Kong 利水平乃參考中國現行之勞工法而制定。駐西鄉設 施之本地員工均獲提供住宿及消閒設施。

本集團釐定執行董事及高級行政人員之理念為使其 表現與回報緊密掛鈎,箇中所根據之原則如下:

- 本集團先選出一系列規模及業務性質相若之公司作比較指標,使固定薪金及福利定於市場水平的中位數,並以現行市況作基準;及
- 2. 績效花紅與能否達到既定表現目標(包括財務目標、表現指數及預先協定之管理目標)掛鈎。

董事酬金由薪酬委員會參考業務種類或規模相若之 公司,以及董事會與董事委員會之工作性質和工作量 (包括會議次數及議題性質)後提出建議,務求董事 可就所付出之時間及貢獻得到合理報酬。董事酬金由 董事會根據股東於股東週年大會上授予之授權而批 准。董事酬金由五個項目組成,分別是基本薪金、福 利、全年績效花紅、購股權及退休保障計劃。此外, 各董事均可就其以本公司董事身份而提供的服務收 取基本董事袍金。如董事獲委任為個別委員會之成 員,其將獲發額外袍金。除董事袍金與及因出任本公 司董事而獲得之可報銷開支外,非執行董事並不獲 發基本薪金、福利、花紅或退休保障。各董事不得參 與釐定本身薪酬福利之程序。截至二零零九年三月 三十一日止年度支付予董事之薪酬及袍金的詳情載 於第85頁之財務報表附註7。各董事均享有參與本公 司及其於新加坡上市之附屬公司的購股權計劃的權 益。有關計劃以及授予本公司董事之購股權數目的 詳情載於第103頁至第109頁之財務報表附註25。

陳煒文,太平紳士 主席兼行政總裁

二零零九年七月七日 香港

Employee Development and Social Responsibilities 員工發展與社會責任

ORGANIZATIONAL DEVELOPMENT

To align our work culture with corporate strategies and core values, a series of programs related to business direction and vision were conducted. Performance management programs and team effectiveness workshops were conducted to ensure individual goals and team objectives are in sync. To provide a common platform for all employees to share information, a monthly online corporate newsletter, *SmartNews*, is available.

SmartNews covers a wide range of topics, ranging from market information, technology & innovation updates that has a direct impact on work, to more social articles about staff activities, smart-living lifestyles, and of course, our success stories. To further enhance the work environment, positive & encouraging messages are sent via email to all staff on the first morning of each week to boost morale. Through our corporate culture, members of the IDT family "strive for excellence" in line with IDTACT which stands for:

- Innovation
- Devotion & passion
- Teamwork
- Accountability & ownership
- Can do
- Trust & respect

LEADERSHIP DEVELOPMENT

The Leadership program was tailored to suit all leaders of different levels. Its aim is to strengthen participant's leadership competencies to meet business needs. Participants met regularly to share their work experience and management insights. Team effectiveness and coaching skills were emphasized to enhance their leadership.

The 360 degree feedback survey for our key managers was conducted in Sept, 2008. The questions focused on behaviors and competencies needed for effective teamwork. The candidates chosen to be surveyed completed a self evaluation exercise and gained insights into how superiors and peers perceived them. Equipped with this knowledge, they could benefit from adjusting behaviors and developing skills that would further allow them to excel at their jobs. This proved to be a highly effective development tool for self-reflection & development.

組織發展

為使工作表現與公司策略及核心價值一致,本集團推行了一系列的整合計劃及企業文化發展活動,包括績效管理項目及團隊效應工作坊等,落實個人目標與團隊目標是一致性。每月發刊的網上企業新聞報 SmartNews,為所有員工提供共用溝通平台,分享市場動向、科技及創新資訊、員工活動、精明生活模式、及我們的成功故事等。還有每周一早上透過





- 熱誠創造
- 群策群力
- 實踐求成
- 全情投入
- 承擔負責
- 信任尊重

領導發展

為針對不同級別管理人員的需要,本集團精心設計了「領導計劃」,目的是加強集團領導核心能力以滿足商業需要。參與者定期會面並分享各自的工作經驗、管理心得,我們還特別強調"團隊效應"及"有效教練技巧"的培訓,以輔助有效領導力的實踐。

此外,我們在2008年9月為六十多位骨幹經理舉行一個360度反饋調查,問題集中在"團隊效應"的行為及能力。透過分析上司、下屬、同事及自我評價,可更了解個人改善空間,從而調整及改善行為,是一套非常有效的自我反映及學習工具。

STAFF DEVELOPMENT

To enhance knowledge & understanding of their disciplines, a series of training courses and seminars have been conducted in the following areas:

- Professional Programs: to nurture and update professional knowledge through technical seminars & lean workshops.
- Innovation & Creativity: to expose staff to various tools for creativity, such as 6 thinking hats, mind map, blue ocean innovation & creativity algebra.
- Compliance & Quality Discipline: to update knowledge and awareness of compliance & quality issues, such as RoHS & WEEE, ISO 9000 and FMEA.
- Personal Development Series: to enhance overall productivity and effectiveness through courses such as time management, systematic problem solving and effective communication skills.
- Language Training: to enhance English & Putonghua language proficiency to meet business and social demands.

職員發展

為了提升職員的專業水平及工作知識,本集團開展 了以下一系列的培訓課程和研討會:

- 專業技能:學習及更新專業知識,例如:技術研 討會及精益工作坊等專案;
- 創意思維:介紹各種創意工具,例如:六頂思考帽、腦地圖、藍海創意等;
- 品貨及條例必修訓練:為了更新職員的條例資訊,及提升其品質意識,本集團舉辦了無鉛製造、電子廢料處理、質量管理體系課程及失效模式及效應分析等培訓。
- 個人發展系列:為提高職員整體生產力及工作 效率,本集團開設了時間管理、系統解決問題 方法、及有效溝通技巧等課程。
- 語言培訓:為增強職員的英語、普通話水平以滿足公司經營及社會需求

MULTIMEDIA & E-LEARNING

To cope with the increasing learning needs & optimizing training resources, we developed the Web Academy, an online self-learning platform to enable *Just-In-Time* learning. We also publish a bi-weekly newsletter called "Knowledge Express" which contains market & technology updates and is available to all staff via our intranet.



多媒體及網上學習

WELLNESS PROGRAMS FOR EMPLOYEES

The Lunch and Learn Programs were held regularly to promote *Work-Life Balance*. Experts of various disciplines were invited to deliver sessions in various interests, ranging from first aid care, martial arts, to dancing and stretching. Social and recreational programs such as New Hire Lunch Gathering, Annual Outing, Christmas Party and Annual Dinner were held to enhance internal communication and affirm a sense of belonging.

僱員身心健康計劃

定期舉行午餐學習活動,以提升僱員工作與生活之 平衡。研討會及工作坊活動由不同範疇的專家主持, 例如急救、武術、舞蹈與伸展運動等。此外,社交康 樂活動亦定期舉行,以加強內部溝通及僱員的凝聚 力,例如新員工聚餐、週年戶外活動、聖誕聯歡會及 週年晚會。

SOCIAL RESPONSIBILITIES

As with previous years, the Group has actively promoted awareness of social responsibilities to our employees. The Group generously donated our products to organizations such as Orbis, Youth Outreach, Harmony House, Energetic Triathlon Shatin and Hong Kong Sports Institute Ltd to support their charitable programs. We also supported a wide range of fundraising programs such as "Orbis Pin Day", donations for Sichuan Earthquake victims organized by the Red Cross, selling of Valentine's flowers hosted by St. James Settlement for People's Food Bank, "Open Day of Ronald McDonald House" and "Rabobank Christmas Can Food Tree".

CARE FOR THE COMMUNITY

Our volunteer team, formed by our employees and managers, has actively participated in various volunteer services organized by various charitable agencies such as Hong Kong Federation of Youth Group and Harmony House. The team joined "Sports and Fun" to play Taijirouliqiu with the elderly in elderly homes and "Harmony Express" to help promote child counseling and educational services, on interpersonal relationships and how to deal with domestic violence. Since 2005, the Group has been bestowed the award of "Caring Company Logo" by the Hong Kong Council of Social Service in recognition of our care for the community.

EDUCATION SPONSORSHIP

Every year, the Group sponsors the design seminars and workshops hosted by the Hong Kong Design Centre. To promote the awareness of design value and to enhance the expertise of the design professionals and students, we also offer sponsorships to support student projects, contests, and

leadership programs. The "PolyU-IDT Innovative Entrepreneur Contest" and the youth leadership programs organized by the Hong Kong Polytechnic University are two of the key annual sponsorship programs. These programs aim at encouraging the youths to contribute their learning to the society. We also provide summer internship programs for students from tertiary institutions to equip them with the right attitude, knowledge and skills to learn the working environment in the real business world.

社會責任

本集團支持各項慈善活動,以提高關心社會的意識, 鼓勵僱員及公眾人士對社會作出貢獻。活動包括贊 助公司產品支持香港奧比斯、協青社、和諧之家,籌 款活動如「奧比斯襟章日」、香港紅十字會四川地震 賑災捐款、聖雅各福群會為眾膳坊籌款的情人節花 朵義賣、麥當勞叔叔之家開放日及 Rabobank罐頭聖 誕樹等。

關懷社區

本集團義工隊(成員包括各部門的員工及管理人員) 曾參與多個社會服務機構之義工服務,例如香港青 年協會及和諧之家。義工服務包括與長者打柔力球 及參與「和諧快線」啟動禮,協助宣傳教導小朋友認 識和諧的人際關係,以及家庭暴力等問題。自2005 年起,本集團榮獲香港社會服務聯會頒發「商界展關 懷」標誌的殊榮,以嘉許其關心社會。

贊助教育

每年集團均贊助香港設計中心舉辦設計研討會及工作坊,以提升設計專業在社會中的價值、業內人士及設計系學生的水平。集團提供獎學金予多項學生計劃、比賽及領袖訓練計劃,例如「理大萬威科技擂台陣」,贊助完成青年領袖訓練計劃的理大學生舉辦



Directors and Senior Management 董事及高級管理人員

EXECUTIVE DIRECTORS

RAYMOND CHAN, JP

Chairman and Chief Executive Officer, a member of the Executive Committee, aged 60. Dr. Chan founded the IDT business in 1977. He leads the management in setting the Group's mission and objectives, develops and formulates business strategies. He is also the Chairman and Chief Executive Officer of the Singapore listed subsidiary, IDT Holdings (Singapore) Limited. Dr. Chan was an electronic engineer and has been conferred for a degree of Doctor in Business Administration, honoris causa by The Hong Kong Polytechnic University in November 2003. Dr. Chan has over 39 vears' experience in the consumer electronics industry. Before establishing the IDT business, he worked for multi-national semi-conductor companies in the US and Hong Kong. Dr. Chan is a Court Member of The Hong Kong Polytechnic University, a member of Advisory Committee on School of Design of the Hong Kong Polytechnic University, a member of the Assessment Panel for the Small Entrepreneur Research Assistance Programme (SERAP) under the Innovation and Technology Fund (ITF), the Honorary President of The Toys Manufacturers' Association of Hong Kong and Life Patron of The Professional Validation Council of Hong Kong Industries.



Executive Director and a member of the Executive Committee, Nomination Committee and Remuneration Committee, aged 60. Mrs. Chan is the wife of Dr. Raymond Chan and as a co-founder of the Group, she has been involved in developing the IDT business since 1977. Mrs. Chan's main responsibilities are to advise the business and marketing activities, legal affairs and administrative functions of the Group. She is also an Executive Director of the Singapore listed subsidiary, IDT Holdings (Singapore) Limited. Mrs. Chan holds a MBA degree from the University of Hull, UK, a Master of Arts degree in Communication Management from the University of South Australia, and a Master of Arts degree in English for Professional Purposes from the University of Central Lancashire, UK.

執行董事

陳煒文,太平紳士

主席兼行政總裁及執行委員 會成員,六十歲。陳博士於 一九七七年創辦萬威業務。彼 領導管理層制訂本集團之使命 及宗旨,發展及訂定業務策略。 彼亦同時擔任新加坡上市附屬 公司IDT Holdings (Singapore) Limited之主席兼行政總裁。陳 博士曾為電子工程師並於二零 零三年十一月獲香港理工大學 頒授榮譽工商管理博士學位。陳 博士擁有逾三十九年從事電子 消費產品行業之經驗。在創辦萬 威業務前,彼曾任職於美國及香 港之跨國半導體電子公司。陳博 士乃香港理工大學顧問委員會 委員、香港理工大學設計學院顧 問委員會委員、香港創新科技署 小型企業研究資助計劃評審小 組評審員、香港玩具廠商會名譽 會長及香港工業專業評審局永 遠名譽會長。



RAYMOND CHAN, JP 陳煒文, 太平紳士



CHAN PAU SHIU YENG, SHIRLEY 陳鮑雪瑩

陳鮑雪瑩

執行董事兼執行委員會、提名 委員會及薪酬委員會成員, 六十歲。陳太乃陳煒文博士之 妻子,並為集團共同創辦人,自 一九七七年起已參與發展萬威 業務。陳太主要負責就集團之業 務及市場推廣事務提出建議,法 律事務及行政管理工作。彼亦同 時擔任新加坡上市附屬公司IDT Holdings (Singapore) Limited 之執行董事。陳太持有英國 University of Hull之工商管理 碩士學位、University of South Australia傳播管理學文學碩士學 位及英國University of Central Lancashire專業應用學文學碩士 學位。

INDEPENDENT NON-EXECUTIVE DIRECTORS

LO KAI YIU, ANTHONY

Independent Non-Executive Director and Chairman of the Audit Committee, aged 60. Mr. Lo was appointed in July 1990. Mr. Lo is qualified as a chartered accountant with the Institute of Chartered Accountants of Ontario, Canada and is a member of the Hong Kong Institute of Certified Public Accountants. Mr. Lo has over 28 years of experience in banking, finance and investments. He worked for a number of well known financial institutions including serving as a managing director of Indosuez Asia Limited, Suez Asia Investment Management Ltd., HG Asia Limited, ABN Amro Asia Limited and PrimeCredit Limited. He has the relevant experience in internal controls and in preparing and auditing comparable financial statements as well as experience in reviewing or analysing audited financial statements of public companies. Mr. Lo is currently the Chairman of Shanghai Century Capital Ltd.. Mr. Lo is an independent nonexecutive director and members of the audit and nomination committees of the Taiwan Fund Inc., which is listed on the New York Stock Exchange. He also serves as an independent nonexecutive director and the audit committee chairman of Tristate Holdings Limited and Playmates Holdings Limited and serves as an independent non-executive director and member of the audit committee of Convenience Retail Asia Limited, and an independent non-executive director of Lam Soon (Hong Kong) Limited, all are Hong Kong publicly listed companies. Mr. Lo was a member of the Listing Committee of The Stock Exchange of Hong Kong Limited from 1998 to May 2006.

KAO YING LUN

Independent Non-Executive Director and a member of the Audit Committee, Nomination Committee and Remuneration Committee, aged 56. Mr. Kao was appointed in June 1997. He has over 21 years of business and professional experience in investment banking and corporate finance. Mr. Kao holds an Honours Business Administration Degree from Richard Ivey School of Business, The University of Western Ontario and is a Chartered Accountant qualified in Canada.

獨立非執行董事

羅啟耀

獨立非執行董事兼審核委員會主席,六十歲。羅先 生於一九九零年七月獲委任。羅先生為加拿大安大 略省特許會計師公會之特許會計師並註冊為香港會 計師公會之會員。羅先生在銀行、財務及投資業務 方面擁有逾二十八年之經驗。彼曾於多間知名金融 機構任職,其中包括Indosuez Asia Limited 、Suez Asia Investment Management Ltd.、浩威亞洲證券 有限公司、荷銀證券(亞洲)有限公司及安信信貸有 限公司出任董事總經理。彼擁有內部監控與制訂及 審核比較財務報表相關之經驗以及審閱或分析公眾 公司經審核財務報表之經驗。羅先生現為Shanghai Century Capital Ltd.之主席。羅先生為紐約證券交 易所上市公司Taiwan Fund Inc.之獨立非執行董事 兼審核委員會及提名委員會成員。彼亦為Tristate Holdings Limited及Playmates Holdings Limited之 獨立非執行董事兼審核委員會主席及Convenience Retail Asia Limited之獨立非執行董事及審核委員 會成員,以及南順(香港)有限公司之獨立非執行 董事,上述之公司皆為香港上市公司。羅先生由 一九九八年至二零零六年五月曾出任香港聯合交易 所有限公司上市委員會之委員。

高英麟

獨立非執行董事兼審核委員會、提名委員會及薪酬委員會成員,五十六歲。高先生於一九九七年六月獲委任。彼擁有逾二十一年於投資銀行及企業財務之業務及專業經驗。高先生持有西安大略大學Richard Ivey School of Business頒授之榮譽工商管理學位,並為加拿大之合資格執業會計師。

JACK SCHMUCKLI

Independent Non-Executive Director, Chairman of the Nomination Committee and Remuneration Committee and a member of the Audit Committee, aged 69. Mr. Schmuckli was appointed in May 1999. He has over 36 years of professional executive product marketing experience in the photographic and electronics industries. He had been the Chairman and Chief Executive Officer of Sony Europe GmbH for 14 years and had also been an executive member of the board of Sony Corporation, Tokyo. Mr. Schmuckli now holds several non-executive board memberships, mainly in Switzerland.

KENICHI OHMAE

Independent Non-Executive Director, aged 66. Dr. Ohmae was appointed in August 2001. He is a world renowned management consultant and was selected as one of the five management gurus in the world by The Economist in 1994. Dr. Ohmae received his Ph.D. in nuclear engineering from the Massachusetts Institute of Technology and an honorary doctorate from Notre Dame University. He is an expert in formulating creative strategies and developing organisational concepts for both the private and public sectors. He is the founder and President and Chief Executive Officer of Business Breakthrough, Inc. and before that, had been a partner of McKinsey & Company, Inc., an international management consulting firm, for 23 years.

SENIOR MANAGEMENT

LEONG MUN HOONG, LEON

President – LCD Consumer Electronic Products, aged 48. Mr. Leong joined the Group in June 1999. He is responsible for managing the day-to-day operations and strategic direction and planning of the LCD Consumer Electronic Products business of the Group operated separately under the Singapore listed subsidiary, IDT Holdings (Singapore) Limited, in which Mr. Leong is a director of its key operating subsidiary, IDT Technology Limited. Mr. Leong holds a Bachelor of Science degree in Industrial Engineering obtained from the University of Tennessee, US and a Master degree in Business Administration from the University of Warwick, UK. Prior to joining the Group, he was the Managing Director of Strombecker (HK) Ltd.

JACK SCHMUCKLI

獨立非執行董事,提名委員會及薪酬委員會主席 兼審核委員會成員,六十九歲。Schmuckli先生於 一九九九年五月獲委任。彼在攝影及電子產品行業 擁有逾三十六年之專業市場推廣及管理經驗。彼曾 出任 Sony Europe GmbH之主席兼行政總裁達十四 年,並曾為東京 Sony Corporation董事會之執行董 事成員。Schmuckli先生現時主要為瑞士數間公司董 事會之非執行成員。

大前研一

獨立非執行董事,六十六歲,大前博士於二零零一年八月獲委任。彼乃世界著名之管理顧問,曾於一九九四年獲經濟學人雜誌揀選為世界五位在管理方面的權威之一。大前博士獲麻省理工學院頒授學原子力學博士學位,並獲巴黎聖母院大學頒授榮譽博士學位。彼專長為替私人及公共機構制訂創新策略及發展組織概念。彼乃Business Breakthrough, Inc. 之創辦人及主席兼行政總裁,及在這之前,曾擔任國際管理顧問公司麥肯錫公司之合夥人達二十三年。

高級管理人員

梁文雄

液晶體顯示電子消費產品部總裁,四十八歲。梁先生於一九九九年六月加入本集團。彼負責管理本集團在新加坡上市附屬公司IDT Holdings (Singapore) Limited旗下經營之液晶體顯示電子消費產品業務之日常運作與策略性方向及計劃,梁先生亦為其中一家主要營運附屬公司萬威科研有限公司之董事。梁先生持有美國University of Tennessee頒授之工業工程理學士學位及英國University of Warwick之工商管理碩士學位。在加入本集團前梁先生曾擔任Strombecker (HK) Ltd.之董事總經理。

LEE NYET MEE, ESTHER

Executive Vice President – Group Human Resources, aged 50. Ms. Lee joined the Group in April 2008. She is in charge of the human resources and administrative functions of the Group. Ms. Lee is an accomplished professional in human resources with over 21 years of working experience with global and sizable corporations. Prior to joining IDT, she worked for Right Management Hong Kong Limited as Consultant. Previously, she worked for Polycom Hong Kong Limited as Regional Director of Human Resources – Asia Pacific and Siebel Systems Hong Kong Limited (now Oracle) as Director of Human Resources – Asia Pacific & Japan respectively. Ms. Lee holds a degree of Bachelor of Arts from University of Hong Kong. She was awarded Global Remuneration Professional (GRP) and Global Certified Compensation Professional (CCP) from World At Work.

MUI SHUK TING, FLORENCE

Executive Vice President - Corporate Development & Supply Chain Management, aged 34. Ms. Mui joined the Group in June 2007. She is responsible for designing, reviewing and implementing supply chain management, worldwide procurement strategies, logistics operation and Information Technology for the Group. Florence holds a Bachelor degree of Science in Business Management from University of London, UK and a Master degree of Science in Investment Management from City University, UK. Prior to joining IDT, she worked with ASAT Ltd, Hong Kong as Vice President of Corporate Development & Supply Chain. Before that, Florence worked with Asia Financial Securities Ltd as Research (Equity) Analyst.

LAI SIN CHING, CONNIE

Executive Vice President – Oregon Scientific, aged 43. Ms. Lai joined the Group in January 2009. She is responsible for managing the global business of Oregon Scientific and the strategic marketing and brand development all over the world. Ms. Lai possesses 20 years of business management and brand marketing experience. Prior to joining IDT, Ms. Lai worked for ECCO Asia Pacific Limited as Commercial Director, in which she was the director of ECCO HK, Taiwan and Singapore. Previously, she was the Group General Manager of Swire Resources Limited. Ms. Lai holds a degree of Bachelor of Social Sciences, Economics and Management Studies from the University of Hong Kong. She also attended senior executive programs in the renowned academic institutions including INSEAD, IMD and University of Beijing.

李月媚

集團人力資源行政副總裁,五十歲。李女士於二零零八年四月加盟本集團。彼主管集團人力資源及行政職能。李女士乃人力資源上之專才並擁有逾二十一年與環球及大型機構共事之經驗。在加入本集團前,彼曾出任睿仕管理顧問(香港)有限公司之顧問。在此之前,彼曾任職於Polycom Hong Kong Limited之亞太區人力資源董事及Siebel Systems Hong Kong Limited(現稱甲骨文香港有限公司)之人力資源董事(亞太區及日本)。李女士持有香港大學文學士學位。彼獲World At Work頒授Global Remuneration Professional (GRP)及Global Certified Compensation Professional (CCP)獎項。

梅淑婷

企業發展及供應鏈管理行政副總裁,三十四歲。梅女士於二零零七年六月加盟本集團。彼負責集團供應鏈管理、全球採購策略、物流及資訊科技事宜之設計、檢討及推行。梅女士持有英國倫敦大學之商業管理理學士學位及英國 City University 之投資管理理學碩士學位。在加入本集團前,梅女士曾任職於 ASAT Ltd 香港分部之企業發展及供應鏈副總裁。在此之前,彼曾出任 Asia Financial Securities Ltd 之股票研究分析師。

賴倩貞

環球市務、分銷及業務發展部行政副總裁,四十三歲。賴女士於二零零九年一月加盟本集團,主管歐西亞全球業務及市場發展。賴女士擁有二十年市場業務發展及品牌管理經驗。於加盟本集團前,賴女士任職於毅高亞太有限公司的商務總監,並委任任職於毅高亞太有限公司的舊事。此外,她亦曾出任太古資源有限公司的集團總經理。賴女士持有香港大學社會科學經濟及管理學學士學位,並於多間國際有名的研究學院包括INSEAD,IMD及北京大學等修讀高級管理人員的研修科程。

Directors' Report 董事會報告書

The directors are pleased to present to the shareholders their annual report and audited financial statements for the financial year ended March 31, 2009.

董事會欣然向各股東呈覽截至二零零九年三月三十一 日止財政年度之報告書及經審核財務報表。

PRINCIPAL ACTIVITIES

The Company acts as an investment holding company. Its principal subsidiaries are engaged in the design, development, manufacture, sales and marketing of various consumer electronic products. Details of the principal activities of the Group's subsidiaries are set out in note 33 to the financial statements.

主要業務

本公司乃一間投資控股公司。各主要附屬公司從事設計、開發、製造以及銷售及推廣多種電子消費產品。本集團附屬公司主要業務之詳情載於財務報表附註第33項。

SEGMENT INFORMATION

Details of segment information are set out in note 5 to the financial statements.

分部資料

分部資料詳情載於財務報表附註第5項。

RESULTS

The results of the Group for the year ended March 31, 2009 are set out in the consolidated income statement on page 55 and further analysis is given in the accompanying notes to the financial statements.

業績

本集團截至二零零九年三月三十一日止年度之業績 載於第55頁之綜合收益表,進一步分析則載於隨附 之財務報表附註。

DIVIDENDS

No interim dividend for the year ended March 31, 2009 was paid (2008: Nil) to the shareholders of the Company.

The directors of the Company have resolved not to recommend the payment of a final dividend to the shareholders of the Company (2008: nil).

股息

本公司並無派付截至二零零九年三月三十一日止年度之中期股息予本公司股東(二零零八年:無)。

本公司董事會議決不建議派發末期股息予本公司股 東(二零零八年:無)。

GROUP FINANCIAL SUMMARY

A summary of the results and of the assets and liabilities of the Group for the last five financial years is set out from page 4 to page 5.

集團財務概要

本集團過去五個財政年度之業績及資產與負債概要 載於第4頁至第5頁。

SHARE CAPITAL

Details of movements in the share capital of the Company during the year are set out in note 24 to the financial statements.

股本

本公司於本年度內股本之變動詳情載於財務報表附 註第24項。

RESERVES

Details of movements in reserves of the Group and of the Company during the year are set out in the consolidated statement of changes in equity on page 58.

儲備

本集團及本公司於本年度內儲備之變動詳情分別載 於第58頁之綜合權益變動表。

PROPERTY, PLANT AND EQUIPMENT

During the year, the Group spent an aggregate amount of approximately HK\$30.8 million (2008: HK\$42.5 million) on the acquisition of property, plant and equipment for the purpose of business expansion.

Details of movements in property, plant and equipment of the Group during the year are set out in note 11 to the financial statements.

DONATIONS

During the year, the Group made charitable and other donations of HK\$35,000 (2008: HK\$30,000).

MAJOR CUSTOMERS AND SUPPLIERS

The aggregate percentage of purchases attributable to the Group's five largest suppliers in the year accounted for approximately 10% of the Group's purchases and the purchases attributable to the largest supplier accounted for approximately 3% of the Group's purchases.

The aggregate percentage of turnover attributable to the Group's five largest customers was approximately 18% of the Group's turnover and the percentage of turnover attributable to the Group's largest customer was approximately 4% of the Group's turnover for the year.

None of the directors, their associates or shareholders, who to the knowledge of the directors own more than 5% of the Company's share capital, had any interest in any of the five largest customers.

DIRECTORS

The directors of the Company who held office during the year and up to the date of this report are:

Executive:

Raymond Chan, JP, Chairman & Chief Executive Officer Chan Pau Shiu Yeng, Shirley Lam Yee Wah, Eva, Group Chief Financial Officer (appointed on April 1, 2008)

Non-Executive:

Lo Kai Yiu, Anthony*
Kao Ying Lun*
Jack Schmuckli*
Kenichi Ohmae*
Woo Chia Wei (retired on August 28, 2008)
Yoram (Jerry) Wind* (retired on August 28, 2008)

* Independent Non-Executive Director

物業、機器及設備

本集團於本年度內就業務擴充購置物業、機器及設備之支出合共約港幣30.8百萬元(二零零八年:港幣42.5百萬元)。

本集團於本年度內物業、機器及設備之變動詳情載 於財務報表附註第11項。

捐款

本集團於本年度內作出之慈善性質及其他捐款為港幣35.000元(二零零八年:港幣30.000元)。

主要客戶及供應商

於本年度內本集團五大供應商合共之購貨額佔本集團之購貨額少於10%,而最大供應商之採購額則佔本集團之採購額約3%。

於本年度內本集團五大客戶合共之營業額佔本集團之營業額約18%,而本集團最大客戶之營業額則佔本集團之營業額約4%。

各董事、彼等之聯繫人士或據董事所知擁有本公司 5%以上股本之股東,概無在任何五大客戶中擁有任 何權益。

董事

本年度內及截至本報告書日期止之本公司在任董事 如下:

執行:

陳煒文,太平紳士,主席兼行政總裁 陳鮑雪瑩 林綺華,集團財務總監 (於二零零八年四月一日獲委任)

非執行:

羅啟耀*

高英麟*

Jack Schmuckli*

大前研一*

吳家瑋(於二零零八年八月二十八日退任)

Yoram (Jerry) Wind*

(於二零零八年八月二十八日退任)

* 獨立非執行董事

DIRECTORS (continued)

In accordance with Bye-law 97 of the Company's Bye-laws, Dr. Raymond Chan and Mrs. Chan Pau Shiu Yeng, Shirley will retire by rotation at the forthcoming annual general meeting of the Company. The retiring directors, being eligible, have offered themselves for re-election.

The Company has received annual confirmation of independence from each of the independent non-executive directors pursuant to Rule 3.13 of the Rules Governing the Listing of Securities ("Listing Rules") on The Stock Exchange of Hong Kong Limited ("Stock Exchange"). The Company considered all the independent non-executive directors as independent.

DIRECTORS' SERVICE CONTRACTS

None of the directors of the Company who are proposed for re-election at the forthcoming annual general meeting has a service contract with the Company which is not determinable by the Company within one year without payment of compensation, other than statutory compensation.

DIRECTORS' INTERESTS IN CONTRACTS OF SIGNIFICANCE

There were no contracts of significance (as defined in Appendix 16 to the Listing Rules) to which the Company or any of its subsidiaries was a party and in which a director of the Company had a material interest, whether directly or indirectly, subsisted at the end of the year or at any time during the year.

董事(續)

根據本公司章程細則第97條,於本公司應屆股東週年大會上,陳煒文博士及陳鮑雪瑩女士將輪值告退。 所有退任董事均符合資格重選連任。

本公司已接獲各獨立非執行董事根據香港聯合交易所有限公司(「聯交所」)證券上市規則(「上市規則」)第3.13條之規定每年作出之獨立確認書。本公司視所有獨立非執行董事屬獨立。

董事服務合約

擬於應屆股東週年大會上建議膺選連任之本公司董 事並無與本公司訂立任何於一年內若無賠償(法定賠 償除外)則不可由本公司終止之服務合約。

董事於重要合約之權益

本公司或其任何附屬公司在年終或於本年度內任何時間概無訂立任何本公司董事於其中直接或間接擁有重大權益之重要合約(定義見上市規則附錄16)。

DIRECTORS' INTERESTS IN SECURITIES

As at March 31, 2009, the interests and short positions of the directors and chief executives of the Company in the shares, underlying shares and debentures of the Company or any of its associated corporation (within the meaning of Part XV of the Securities and Futures Ordinance ("SFO")) which were notified to the Company and the Stock Exchange pursuant to Divisions 7 and 8 of Part XV of the SFO (including interests or short positions which they were taken or deemed to have under the provisions of the SFO) or which were recorded in the register required to be kept by the Company under section 352 of the SFO or as otherwise notified to the Company and the Stock Exchange pursuant to the Model Code for Securities Transactions by Directors of Listed Companies ("Model Code") were as follows:

董事之證券權益

於二零零九年三月三十一日,本公司董事及行政總裁於本公司或其任何相聯法團(定義見證券及期貨條例(「證券及期貨條例」)第XV部)之股份、相關股份及債權證中,擁有根據證券及期貨條例第XV部第7及8分部須知會本公司及聯交所(包括根據該等證券及期貨條例條文被當作或視作擁有之權益或淡倉)或本公司根據證券及期貨條例第352條須予備存之登記冊所記錄或根據上市公司董事進行證券交易的標準守則(「標準守則」)須知會本公司及聯交所之權益及淡倉如下:

No. of shares held 所持股份數目

Name		Personal interests	Family interests	Corporate	Total	% of the issued capital	Number of underlying shares held under equity derivatives 以股本 衍生工具 持有之相關
姓名		個人權益	家族權益	公司權益	總數	股本百分比	股份數目 (note 3) (附註3)
Raymond Chan	陳煒文	105,505,102	311,492,303 (note 1) (附註1)	1,010,730,270 (note 2) (附註2)	1,427,727,675	57.06%	3,120,000
Chan Pau Shiu Yeng, Shirley	陳鮑雪瑩	106,301,431	1,116,235,372 (note 1) (附註1)	205,190,872 (note 2) (附註2)	1,427,727,675	57.06%	2,080,000
Lam Yee Wah, Eva	林綺華	_	-	-	-	-	3,000,000
Lo Kai Yiu, Anthony	羅啓耀	1,711,779	_	-	1,711,779	0.07%	1,040,000
Kao Ying Lun	高英麟	_	_	-	-	-	1,040,000
Jack Schmuckli	Jack Schmuckli	1,667,200	_	_	1,667,200	0.07%	1,040,000
Kenichi Ohmae	大前研一	_	_	-	-	-	1,040,000

All interests disclosed above represent long positions in the shares/underlying shares of the Company.

上文所披露權益全部均為本公司股份/相關股份之好倉。

DIRECTORS' INTERESTS IN SECURITIES (continued)

Notes:

- (1) Mrs. Chan Pau Shiu Yeng, Shirley is the spouse of Dr. Raymond Chan. The personal and corporate interests of Mrs. Chan Pau Shiu Yeng, Shirley are disclosed as the family interests of Dr. Raymond Chan. The personal and corporate interests of Dr. Raymond Chan are disclosed as the family interests of Mrs. Chan Pau Shiu Yeng, Shirley.
- (2) 1,010,730,270 ordinary shares are held by Integrated Display Technology Limited, a company incorporated in the British Virgin Islands, which is wholly owned by Dr. Raymond Chan. 205,190,872 ordinary shares are held by Raymax Time Company Limited, a company incorporated in the British Virgin Islands, which is wholly owned by Mrs. Chan Pau Shiu Yeng, Shirley.
- (3) These represent the interests in underlying shares in respect of the share options granted by the Company, the details of which are set out in the sub-section entitled "Share Option Schemes" below

Save as disclosed above, none of the directors or chief executives of the Company or any of their associates had, as at March 31, 2009, any interests or short positions in the shares, underlying shares and debentures of the Company or any of its associated corporations (within the meaning of Part XV of the SFO) which were notified to the Company and the Stock Exchange pursuant to Divisions 7 and 8 of Part XV of the SFO (including interests or short positions which they were taken or deemed to have under the provisions of the SFO) or which were recorded in the register required to be kept by the Company under section 352 of the SFO or as otherwise notified to the Company and the Stock Exchange pursuant to the Model Code.

董事之證券權益(續)

附註:

- (1) 陳鮑雪瑩女士乃陳煒文博士之配偶,陳鮑雪瑩女士之個 人及公司權益作為陳煒文博士之家族權益予以披露, 而陳煒文博士之個人及公司權益亦作為陳鮑雪瑩女士 之家族權益予以披露。
- (2) 1,010,730,270股普通股份乃透過於英屬處女群島註冊成立之Integrated Display Technology Limited持有,該公司由陳煒文博士全資擁有。205,190,872股普通股份乃透過於英屬處女群島註冊成立之Raymax Time Company Limited持有,該公司由陳鮑雪瑩女士全資擁有。
- (3) 此乃本公司授出之購股權涉及之相關股份權益,有關 詳情載於下述名為「購股權計劃」分節。

除上文所披露者外,於二零零九年三月三十一日,本公司董事或行政總裁或彼等任何聯繫人士,概無於本公司或其任何相聯法團(定義見證券及期貨條例第XV部)之股份、相關股份及債權證中,擁有根據證券及期貨條例第XV部第7及8分部須知會本公司及聯交所(包括根據該等證券及期貨條例條文被當作或視作擁有之權益或淡倉)或本公司根據證券及期貨條例第352條須予備存之登記冊所記錄或根據標準守則須知會本公司及聯交所之權益或淡倉。

SUBSTANTIAL SHAREHOLDERS

As at March 31, 2009, the following persons (other than the directors or the chief executives of the Company) had interests or short positions in the shares and underlying shares of the Company as recorded in the register required to be kept by the Company under section 336 of the SFO or as otherwise notified to the Company were as follows:

主要股東

於二零零九年三月三十一日,除本公司董事或行政 總裁外,下列人士於本公司之股份及相關股份中,擁 有本公司根據證券及期貨條例第336條須予備存之登 記冊所記錄或須知會本公司之權益或淡倉如下:

No. of

% of the issued

Name	shares held 所持股份數目	share capital 佔已發行股本
名稱	加持权证数日	百分比
Integrated Display Technology Limited (note 1)(附註1)	1,010,730,270	40.39%
Raymax Time Company Limited (note 2)(附註2)	205,190,872	8.20%

All interests disclosed above represent long positions in the 上文所披露權益全部均為本公司股份之好倉。

Notes:

shares of the Company.

- (1) Integrated Display Technology Limited, a company incorporated in the British Virgin Islands, is wholly owned by Dr. Raymond Chan. Such corporate interests are also disclosed in the subsection entitled "Directors' Interests in Securities" above.
- (2) Raymax Time Company Limited, a company incorporated in the British Virgin Islands, is wholly owned by Mrs. Chan Pau Shiu Yeng, Shirley. Such corporate interests are also disclosed in the sub-section entitled "Directors' Interests in Securities" above.

Save as disclosed above, the Company had not been notified by any person (other than the directors or chief executives of the Company) who had interests or short positions in the shares and underlying shares of the Company as at March 31, 2009 which were required to be disclosed to the Company under Part XV of the SFO or which were recorded in the register required to be kept by the Company under section 336 of the SFO.

附註:

- (1) Integrated Display Technology Limited乃於英屬處女群 島註冊成立之公司,由陳煒文博士全資擁有。該等公 司權益亦已於上列名為「董事之證券權益」分節披露。
- (2) Raymax Time Company Limited乃於英屬處女群島註冊 成立之公司,由陳鮑雪瑩女士全資擁有。該等公司權 益亦已於上列名為「董事之證券權益」分節披露。

除上文所披露者外,於二零零九年三月三十一日,本公司並無獲任何人士(本公司董事或行政總裁除外)知會,彼於本公司之股份及相關股份中,擁有根據證券及期貨條例第XV部須向本公司披露或本公司根據證券及期貨條例第336條須予備存之登記冊所記錄之權益或淡倉。

SHARE OPTION SCHEMES

Details of the share option scheme adopted by the Company on August 28, 2002 ("2002 IDT International Option Scheme") and the share option scheme operated by IDT Holdings (Singapore) Limited, subsidiary of the Company, are set out in note 25 to the financial statements.

Particulars of the outstanding options under the 2002 IDT International Option Scheme held by the directors during the financial year ended March 31, 2009 were as follows:

購股權計劃

本公司於二零零二年八月二十八日採納之購股權計劃(「二零零二年萬威國際購股權計劃」)及由本公司附屬公司IDT Holdings (Singapore) Limited運作之購股權計劃之詳情載於財務報表附註第25項。

截至二零零九年三月三十一日止財政年度,董事根據二零零二年萬威國際購股權計劃持有之購股權之 詳情如下:

Number of share options 購股權數目

Directors		Date of grant	Exercisable period	Exercise price per share	Outstanding at 4.1.2008 於二零零八年	Granted during the year	Exercised during the year	Lapsed/ cancelled during the year	Outstanding at 3.31.2009 於二零零九年
董事 里尹		授出日期 (M/D/Y) (月/日/年)	行使期間 (M/D/Y) (月/日/年)	每股行使價 (HK \$) 港幣	四月一日尚未行使	年內獲授出	年內獲行使	年內 失效/註銷	三月三十一日尚未行使
Raymond Chan	陳煒文	11.30.2005	12.01.2006 to 11.30.2015 12.01.2006 至 11.30.2015	0.529	3,120,000	-	-	-	3,120,000
Chan Pau Shiu Yeng, Shirley	陳鮑雪瑩	11.30.2005	12.01.2006 to 11.30.2015 12.01.2006 Ξ 11.30.2015	0.529	2,080,000	-	-	-	2,080,000
Lam Yee Wah, Eva	林綺華	02.01.2008	02.01.2009 to 01.31.2018	0.310	1,000,000	-	-	-	1,000,000
			02.01.2009 至 01.31.2018 02.01.2010 to 01.31.2018	0.310	1,000,000	-	-	-	1,000,000
			02.01.2010 至 01.31.2018 02.01.2011 to 01.31.2018	0.310	1,000,000	-	-	-	1,000,000
Lo Kai Yiu, Anthony	羅啟耀	11.30.2005	02.01.2011 至 01.31.2018 12.01.2006 to 11.30.2015 12.01.2006 至 11.30.2015	0.529	1,040,000	-	-	-	1,040,000
Kao Ying Lun	高英麟	11.30.2005	12.01.2006 to 11.30.2015	0.529	1,040,000	-	-	-	1,040,000
Jack Schmuckli	Jack Schmuckli	11.30.2005	12.01.2006 至 11.30.2015 12.01.2006 to 11.30.2015	0.529	1,040,000	-	-	-	1,040,000
Kenichi Ohmae	大前研一	11.30.2005	12.01.2006 至 11.30.2015 12.01.2006 to 11.30.2015 12.01.2006 至 11.30.2015	0.529	1,040,000	-	-	-	1,040,000

DIRECTORS' RIGHT TO ACQUIRE SHARES OR DEBENTURES

Details of share options granted to or exercised by the directors of the Company during the year and their outstanding balances at March 31, 2009 are set out in the sub-section entitled "Share Option Schemes" above and also in note 25 to the financial statements.

Save as disclosed above, at no time during the year was the Company or any of its subsidiaries a party to any arrangements to enable the directors of the Company or their respective spouse or children under the age of 18 to acquire benefits by means of the acquisition of shares in, or debentures of, the Company or any other body corporate.

董事購買股份或債權證之權利

於本年度內本公司董事獲授或予以行使之購股權及 於二零零九年三月三十一日尚未行使之購股權詳情 載於上文名為「購股權計劃」之分節及財務報表附註 第25項內。

除上文所披露者外,於本年度內本公司或其任何附屬公司概無參與任何安排,使本公司董事或其個別之配偶或十八歲以下之子女可藉購買本公司或任何其他法人團體之股份或債權證而獲得利益。

CONVERTIBLE SECURITIES, OPTIONS, WARRANTS OR SIMILAR RIGHTS

Save for the share options set out in the sub-section entitled "Share Option Schemes" above and also in note 25 to the financial statements, the Company had no outstanding convertible securities, options, warrants or similar rights at March 31, 2009.

Other than the issue and exercise of share options pursuant to the share option scheme of the Company as explained above, there was no issue or exercise of any convertible securities, options, warrants or similar rights of the Company during the year.

RETIREMENT BENEFITS SCHEMES

Details of the Group's retirement schemes are set out in note 31 to the financial statements.

REMUNERATION POLICY

Details of the Group's remuneration policy are set out in the section of "Operations Review" from page 16 to page 17 of this annual report.

MODEL CODE FOR SECURITIES TRANSACTIONS

The Company has adopted a code of conduct regarding securities transactions by officers of the Group (the "Code") on terms no less exacting than the Model Code contained in Appendix 10 to the Listing Rules. Having made specific enquiry of all directors, they have confirmed that they fully complied with the required standards set out in both the Model Code and the Code throughout the year ended March 31, 2009.

CORPORATE GOVERNANCE

The Group is committed to achieving high standards of corporate governance. The Company has applied the principles and complied throughout the year ended March 31, 2009 with the requirements set out in the Code on Corporate Governance Practices ("CG Code") contained in Appendix 14 to the Listing Rules except for the deviation from CG Code provision A.2.1 in respect of the separation of roles of the chairman and chief executive officer. The Group's compliance with the provisions and recommended best practices of the CG Code together with the considered reasons for any deviations are set out in the Corporate Governance Report on pages 34 to 52 of this annual report.

可轉換證券、購股權、認股權證或類似權利

除上文名為「購股權計劃」分節及財務報表附註第 25項內所載之購股權外,本公司於二零零九年三月 三十一日概無任何尚未行使之可轉換證券、購股權、 認股權證或類似權利。

除上文所披露按本公司之購股權計劃而發行及行使 購股權外,本年度內本公司並無任何可轉換證券、購 股權、認股權證或類似權利獲發行或行使。

退休福利計劃

本集團之退休福利計劃詳情載於財務報表附註第31項。

薪酬政策

本集團之薪酬政策載於本年報第16頁至第17頁之「業務回顧 | 一節內。

證券交易標準守則

本公司已就本集團高級職員進行證券交易採納一套 行為守則(「守則」),該守則之條款不寬鬆於經上市 規則附錄十所載之上市公司董事進行證券交易的標 準守則(「標準守則」)。經向全體董事作出具體查詢 後,全體董事均確認,彼等於截至二零零九年三月 三十一日止全年均已遵守標準守則及守則內所載之 所需標準。

企業管治

於截至二零零九年三月三十一日止整個年度內,本公司一直依循並遵守交易所上市規則附錄十四所載之企業管治常規守則(「企管守則」)所有原則及規定,惟企管守則條文A.2.1條關於主席及行政總裁角色區分之偏離除外。有關本集團遵守企管守則條文及建議之最佳慣例,與及偏離企管守則之考慮理由已列載於本年報第34頁至第52頁之企業管治報告書內。

AUDIT COMMITTEE

The Audit Committee had reviewed with management the accounting principles and practices adopted by the Group and discussed, among other things, auditing, internal control and financial reporting matters including the review of the audited financial statements of the Group for the year ended March 31, 2009. The Audit Committee had also reviewed the annual results of the Group for the year ended March 31, 2009 in conjunction with the Company's external auditors.

PURCHASE, SALE OR REDEMPTION OF THE COMPANY'S LISTED SECURITIES

During the year, neither the Company nor any of its subsidiaries purchased, sold or redeemed any of the Company's listed securities.

PRE-EMPTIVE RIGHTS

There are no provisions for pre-emptive rights under the Company's Bye-laws or the laws of Bermuda which would oblige the Company to offer new shares on a pro-rata basis to existing shareholders.

SUFFICIENCY OF PUBLIC FLOAT

Based on the information that is publicly available to the Company and within the knowledge of the directors of the Company as at the date of this report, the Company has maintained sufficient public float throughout the year ended March 31, 2009 as required under the Listing Rules.

AUDITORS

A resolution will be proposed at the forthcoming annual general meeting of the Company to re-appoint Messrs. Deloitte Touche Tohmatsu as auditors.

Chan Pau Shiu Yeng, Shirley

Executive Director

On behalf of the Board of Directors

Raymond Chan, JP
Chairman &
Chief Executive Officer

Hong Kong July 7, 2009

審核委員會

審核委員會已聯同管理人員檢討本集團所採納之會 計政策及慣例,並商討(其中包括)審計、內部監控 及財務申報事宜,當中包括審閱本集團截至二零零 九年三月三十一日止年度之經審核財務報表。審核 委員會亦已聯同本公司之外聘核數師審閱本集團截 至二零零九年三月三十一日止年度之年度業績。

購買、出售或贖回本公司之上市證券

年內,本公司或其任何附屬公司概無購買、出售或贖 回本公司任何上市證券。

優先購買權

本公司章程細則或百慕達法例並無有關本公司須按比例向現有股東發售新股份之優先購買權之規定。

足夠公眾持股量

於本報告書之日期,根據本公司獲得之公開資料及 就本公司董事所知悉,本公司於截至二零零九年三 月三十一日止年度內已維持上市規則所規定之公眾 持股量。

核數師

一項有關續聘德勤 ● 關黃陳方會計師行連任核數師 之決議案將於本公司應屆股東週年大會上予以提 呈。

代表董事會

陳煒文太平紳士

主席兼行政總裁

陳鮑雪瑩 執行董事

香港

二零零九年七月七日

Corporate Governance Report 企業管治報告書

The Group is committed to achieving high standards of corporate governance to safeguard the interests of all shareholders and to enhance corporate value and accountability. The Group has applied the principles and complied with most of the code provisions and recommended best practices prescribed in the Code on Corporate Governance Practices ("CG Code") contained in Appendix 14 to the Rules Governing the Listing of Securities (the "Listing Rules") on The Stock Exchange of Hong Kong Limited (the "Stock Exchange"). This report describes its corporate governance practices, explains the applications of the principles of the CG Code and deviations, if any.

為保障全體股東權益及提升企業價值和問責性,本 集團一向承諾恪守奉行高水平之企業管治。本集團 已應用香港聯合交易所(「聯交所」)證券上市規則 (「上市規則」)附錄十四所載企業管治常規守則(「企 業管治守則」)所規定之原則及遵照其大部份條文及 建議之最佳常規。本報告書詳述本集團之企業管治 常規,並闡釋企業管治守則之原則應用及偏離行為 (如有)。

1 BOARD OF DIRECTORS

1.1 Board

- 1.1.1 The Board is responsible to the shareholders for leadership and control of the Company and is collectively responsible for promoting the success of the Company and its businesses by directing and supervising the Company's affairs.
- 1.1.2 The Board focuses on overall strategies and policies with particular attention paid to the growth and financial performance of the Group. The principle functions of the Board are to:
 - establish the strategic direction and development of the Group;
 - determine the broad policies, strategic plans and performance objectives of the Group;
 - monitor management performance;
 - approve financial plans and annual budgets, major funding proposals, key funding and investment proposals;
 - oversee the processes for evaluating the adequacy of internal controls, risk management, financial reporting and compliance;
 - approve the nominations of directors and appointment of key personnel; and
 - assume responsibility for corporate governance.

1 董事會

1.1 董事會

- 1.1.1 董事會就領導及監控本公司向股東負責,並且 透過帶領及監管本公司之事務,共同負責促進 本公司及其業務之成功。
- 1.1.2 董事會專注於整體策略及政策,尤其關注本集 團之增長及財務表現。董事會之主要功能如 下:
 - 制訂本集團之策略性方向及發展;
 - 決定本集團主要政策、策略計劃及績 效目標:
 - 監察管理層之表現;
 - 批准財政計劃及年度預算、重大撥款 建議、主要融資及投資建議;
 - 監察評估內部監控、風險管理、財務 匯報及守規之程序;
 - 批准提名董事及委任主要人員;及
 - 就企業管治承擔責任。

- 1.1.3 The Board delegates day-to-day operations of the Group to executive directors and senior management, while reserving certain key matters for its approval. Decisions of the Board are communicated to the management through executive directors who have attended at Board meetings and circulation of minutes of Board meetings to the management.
- 1.1.4 The Board has adopted a set of guidelines on matters that requires its approval to achieve a clear division of the responsibilities of the Board and the management. Matters requiring the Board's approval include, among others, all matters of strategic importance, corporate governance practices, legal and regulatory compliance, internal control and risk management, corporate strategy, operating and capital budgets, statutory financial reports, changes in Board members, major transactions and investment commitments and remuneration policy of directors and senior management, financial authorisation and approval limits for operating and capital expenditure, the procurement of goods and services, and the acquisition and disposal of investments. Apart from matters that specifically require the Board's approval such as the issue of shares, dividend distributions and other returns to shareholders – the Board approves transactions exceeding certain threshold limit, while delegating authority for transactions below those limits to Executive Committee so as to facilitate operational efficiency.
- 1.1.5 The Board meets regularly. In addition to at least 4 scheduled meetings each year, it meets as and when warranted by particular circumstances. Meetings via telephone or video-conference are permitted under the Bye-Laws of the Company. A record of the number of Board meetings and Board Committees meetings held during the financial year ended March 31, 2009 is set out in the table on page 46.
- 1.1.6 To maximise the effectiveness of the Board and to encourage active participation and contribution from Board members, the Board has established executive committee, audit committee, nomination committee and remuneration committee with specific and clear written terms of reference to assist in the execution of their duties. The terms of reference of each of the Board committees are reviewed from time to time, as are the committees' structure and memberships. A further description of each of these committees is set out below. Board committees report to the Board on their works and findings. They adopt as far as practicable, the principles, procedures and arrangements of the Board in relation to scheduling and conduct of meetings, notice of meetings and inclusion of agenda items, recording and availability of minutes.

- 1.1.3 董事會委派執行董事及高級管理人員處理日 常營運事宜,惟保留批准若干重要事項之權 利。董事會之決定透過出席董事會會議之執行 董事,及給予管理層傳閱董事會會議之會議記 錄而下達至管理層。

- 1.1.5 董事會定期舉行會議。除了每年最少四個定期會議之外,董事會並於情況需要時召開會議。本公司組織細則批准透過電話或視像方式舉行會議。於截至二零零九年三月三十一日止財政年度,董事出席董事會及委員會會議次數之紀錄載列於第46頁概覽表。
- 1.1.6 為提高董事會效能以及鼓勵董事會成員積極 參與及作出貢獻,董事會已成立執行委員會、 審核委員會、提名委員會及薪酬委員會,並清 楚文載及列明特定職權範圍以協助各委員會 執行職務。董事會會就各董事委員會之職權範 圍、委員會架構及成員不時作出檢討。下事 列各委員會之詳細説明。董事委員會向董範 報告其工作及調查結果。彼等按實際可行情犯 採納董事會有關擬定會議時間表及會議進行 方式、會議通告及載入議程項目、保存及提供 會議記錄等之原則、程序及安排。

- 1.1.7 The company secretary attends all Board/Board committees meetings. All Directors have access to the company secretary who is responsible for ensuring that Board/Board committees procedures are observed and advising the Board/Board committees on compliance matters.
- 1.1.8 To address the competing time commitments of directors who sit on multiple boards, Board/Board committees meetings dates are scheduled well in advance at the beginning of every calendar year. Notices of regular Board/Board committees meetings are given at least 14 days before the meeting date. For all other Board/Board committees meetings, reasonable notices are given.
- 1.1.9 All directors were given the opportunities to include matters to be discussed in the agenda of Board/Board committees meetings. The company secretary is delegated with the responsibility to prepare these agendas and, where appropriate, take into account any matters proposed by each director/committee member for inclusion in the agenda.
- 1.1.10 Other than in exceptional circumstances, an agenda accompanied by detailed board papers (prepared in such form and quality as will enable the Board to make an informed decision on matters placed before it, including but not limited to, background or explanatory information relating to matters to be brought before the Board and internal financial information such as quarterly management accounts, forecasts and budgets with material variance between projections and actual results explained) are circulated to all directors in a timely manner and at least three days before the date of scheduled meeting.
- 1.1.11 Minutes of Board/Board committees meetings are recorded in detail the matters considered by the participants of such meetings and decisions reached, including concerns raised by directors or dissenting views expressed. Draft minutes are circulated to relevant directors/committee members within a reasonable time after the meetings are held for comments and before being approved by the Board/Board committees and taken as the true records of the proceedings of such meetings at the immediate following meetings. They are kept by the company secretary and are open for inspection at any reasonable time on reasonable notice by any director.

- 1.1.7 公司秘書出席所有董事會/董事委員會會議。 全體董事均可聯絡公司秘書。公司秘書負責 確保遵守董事會/董事委員會程序並向董事 會/董事委員會就守規事宜作出建議。
- 1.1.8 為確保身兼多個董事會職務之董事能抽空出席會議,董事會/董事委員會會議日期於每年年初先行擬定。定期董事會/董事委員會會議通告最少於會議日期前十四天發出。所有其他董事會/董事委員會會議均給予合理之通知時間。
- 1.1.9 全體董事均有機會提出將予商討事項,以供列 入董事會/董事委員會會議之議程內。公司秘 書有責任編製會議議程,並(如適合)考慮各 董事/委員會成員建議之任何事項,以便載入 議程內。
- 1.1.10 除特殊情況外,董事會議程連同隨附之文件 (編製之形式及素質須能致使董事會就提呈事 項作出知情決定,包括但不限於有關向董事會 提呈之事項背景或説明資料以及內部財務資 料,例如季度管理賬目、預測及預算(包括預 期與實際業績分歧闡釋))將適時傳遞予全體董 事傳閱,期限為擬舉行會議日期前最少三日。

1.1.11 董事會/董事委員會會議之會議記錄均詳盡 記錄參加該等會議人士所考慮之事項及達成 之決定,包括董事所關注之事宜或發表之反 對意見。會議記錄草稿於會議後一段合理時 間內(於下一個隨即召開會議內獲董事會/ 董事委員會同意成為該會議真確記錄前)傳 遞予有關董事/委員會成員,以供彼等提出 意見。該等記錄由公司秘書存置,並於任何 董事發出合理通知後於任何合理時間內供查 閱。

- 1.1.12 Directors are provided in a timely manner with complete. adequate explanation and information about the Company and its subsidiaries, its activities, performances and its projects particularly including any significant variances from a planned course of actions to enable them to make an informed decision or assessment of Group's performance, position and prospects and to discharge their duties and responsibilities. In the case when the directors have gueries, they are provided with the names and contact details of the Group's senior management for separate and independent access to them and they are able to obtain more information than is volunteered by the management. Senior management are from time to time brought into formal and informal contact with the Board at Board meetings and other events.
- 1.1.12 董事適時獲提供有關公司及其附屬公司、其業務、績效及其項目(尤其包括與一系列已計劃之行動有重大差異者)之完整且足夠的闡釋及資料,以便彼等就本集團績效、狀況及前景作出知情決定或評估,並履行彼等之職務及責任。倘董事有任何疑問,彼等可獲取本集團高級管理層之姓名及聯絡資料,以分別獨立聯絡有關人士,並可要求管理層提供(主動提供以外)其他額外資料。高級管理層不時與董事會於董事會及其他活動作正式及非正式的接觸。

- 1.1.13 The Board and Board committees are provided with sufficient resources to properly discharge their duties including access to independent professional advisers under agreed procedures, if necessary, at the expense of the Company.
- 1.1.13 董事會及董事委員會獲得足夠之資源以妥善履行彼等之職責,其中包括於既定的程序下, 如有需要時,諮詢獨立專業顧問,有關費用由 本公司支付。
- 1.1.14 If a substantial shareholder or a director has a conflict of interest in a matter to be considered by the Board which the Board has determined to be material, the matter will be dealt with by holding a Board meeting or a meeting of a Board committee set up for that purpose pursuant to a resolution passed in a Board meeting. Any directors or any of their associates who have material interests in a matter proposed by the Board, the directors concerned will not be counted in the quorum present at the Board meeting. The Board will take into account the exceptions to the general voting prohibition, as set out in the Listing Rules in considering whether a substantial shareholder or a director has a conflict of interest in a matter to be considered by the Board. If the relevant exceptions apply, such Board/Board committees meeting need not be held.
- 1.1.14 倘董事會認為主要股東或董事在董事會將予考慮的事項中存有董事會認為屬重大的利益衝突,該事項將以舉行董事會會議或根據事會會議通過之決議案就此而成立之董事會會議處理。任何董事或其任何聯繫人士於董事會建議之事項上有重大利益者,有關之董事將不會計算在出席董事會會議之法定人數內。董事會在考慮主要股東或董事是否在董事會將予考慮的事項中存有利益衝突時將會考慮上市規則所載一般禁制表決例外情況。倘有關例外情況適用,則不需進行該董事會/董事委員會會議。
- 1.1.15 The Group has arranged appropriate directors' and officers' liability insurance cover to indemnify directors of the Group against all costs, charges, losses, expenses and liabilities incurred by the directors in the execution and discharge of his/her duties or in relation thereto.
- 1.1.15 本集團已安排購買董事及高級職員責任保險, 以向本集團董事作出彌償保證,範圍包括董事 於執行及履行彼等之職責或與職責有關事宜 時所引致之所有成本、開支、損失、費用及負 債。

1.2 Board Composition

- 1.2.1 The Board composition is reviewed, considered and discussed by the Nomination Committee on an annual basis and the Nomination Committee will make recommendations to the Board after the review. The Nomination Committee has devised guidelines for ideal board size, optimum number of executive and non-executive directors and board membership criteria and those guidelines shall be reviewed and revised periodically to meet business needs of the Group.
- 1.2.2 The Board currently comprises six directors of whom two are executive directors, namely, Dr. Raymond Chan (Chairman and Chief Executive Officer) and Mrs. Chan Pau Shiu Yeng, Shirley; and four are independent non-executive directors, namely, Mr. Lo Kai Yiu, Anthony, Mr. Kao Ying Lun, Mr. Jack Schmuckli and Dr. Kenichi Ohmae. Mrs. Chan Pau Shiu Yeng, Shirley is the spouse of Dr. Raymond Chan. The size of the Board is conducive to effective discussion and decision-making and has an appropriate balance of independent directors to exercise independent judgement.
- 1.2.3 The attributes, skills and expertise among the existing directors are considered appropriate to effectively lead and control the Group, taking into account the scope and nature of its operations. The directors have a mix of core competencies in areas such as accounting and finance, business and management, industry knowledge and marketing strategies. The experience and qualifications of directors and senior management are set out in the "Directors and Senior Management" section on page 21 to page 24 of this annual report.
- 1.2.4 Independent non-executive directors have the same duties of care and skill and fiduciary duties as executive directors. They are expressly identified as such in all corporate communications that disclose the names of the directors of the Company. The functions of independent non-executive directors include, but not limited to:
 - participating in Board meetings to bring in independent judgment to bear on issues of corporate strategy, corporate performance, accountability, resources, key appointments and standard of conducts;
 - taking the lead where potential conflicts of interests arise;

1.2 董事會組成

- 1.2.1 董事會之組成每年由提名委員會作出檢討、 考慮及商討,提名委員會於檢討後會向董事會 作出建議。提名委員會已就董事會之適當成員 數目、適當之執行董事及非執行董事人數,以 及擔任董事會成員之先決條件制定指引,該等 指引將會定期予以檢討及修訂以合乎本集團 的業務需要。
- 1.2.2 董事會現由六位董事組成,包括兩名執行董事,即陳煒文博士(主席兼行政總裁)及陳鮑雪瑩女士,以及四名獨立非執行董事,即羅啟耀先生、高英麟先生、Jack Schmuckli先生及大前研一博士。陳鮑雪瑩女士乃陳煒文博士之配偶。董事會之人數促使有效之討論及決策,包含適當及均衡分配的獨立董事,以便作出獨立判斷。
- 1.2.3 就本集團之業務範疇及性質而言,現任董事所 具備之特質、技能及專業知識足以令彼等能有 效地引領及監控本集團。董事具有各方面如會 計及財務、商業及管理、業界知識及市場策略 等專才。有關董事及高級管理人員之經驗及資 歷資料載於本年報第21頁至第24頁「董事及高 級管理人員」一節。
- 1.2.4 獨立非執行董事與執行董事須同樣以嚴謹態 度和技能行事及承擔受信責任,並在披露本 公司董事姓名之所有企業通訊中明確識別。 獨立非執行董事之職能包括,但不限於:
 - 參加董事會會議,就公司策略、公司 績效、問責性、資源、委任要員及操 守準則作出獨立判斷;
 - 在出現潛在利益衝突時引領董事會;

- serving on board committees, if invited; and
- scrutinising the Group's performance in achieving agreed corporate goals and objectives, and monitoring the reporting of performance.
- 1.2.5 In assessing the independence of the directors, the Board has examined the different relationships identified under the Listing Rules that might impair the directors' independence and objectivity. The Board considers that all of the independent non-executive directors are independent and is satisfied of the directors' ability to act with independent judgement. Each of the independent directors has provided to the Company an annual confirmation of independence required by the Listing Rules.
- 1.2.6 Details of the membership of the Board (including the independent non-executive directors) and roles and functions of directors are posted on the Company's website and such information is updated whenever there are changes.

1.3 Appointment, Re-election and Removal

- 1.3.1 Appointment of new directors is a matter for consideration by the Nomination Committee. It reviews the profiles of the candidates and makes recommendations to the Board on the appointment, renomination and retirement of directors.
- 1.3.2 At each annual general meeting ("AGM"), one-third of the directors are required to retire from office. The directors to retire in every year shall be those who have been longest in office since their last election or reelection. New directors appointed by the Board after the last AGM shall retire and submit themselves for re-election at the AGM immediately following their appointments. The new directors shall not be taken into account in determining the number of directors who are to retire by rotation at that AGM. Dr. Raymond Chan and Mrs. Chan Pau Shiu Yeng, Shirley will retire by rotation at the forthcoming AGM. All retiring directors are eligible for re-election.
- 1.3.3 Independent non-executive directors are appointed for a fixed term of three years and are subject to retirement by rotation and re-election by shareholders at AGM in accordance with the Company's Bye-Laws.

- 應邀出任董事會屬下委員會(如獲邀 請);及
- 詳查集團績效是否達到既定的企業目標和目的,並監察公司匯報表情況。
- 1.2.5 於評估董事之獨立性時,董事會已檢查訂明於 上市規則內有可能損害董事獨立性及客觀性 的不同關係。董事會認為所有獨立非執行董事 皆為獨立並滿意彼等之能力可作出獨立之判 斷。每位獨立非執行董事均按上市規則之規定 向本公司提供年度獨立確認書。
- 1.2.6 董事會成員(包括獨立非執行董事)之詳情及 各董事之職責及功能載於本公司網站,該等資 料於有所改動時將予以更新。

1.3 委任、重選及罷免

- 1.3.1 提名委員會負責考慮委任新董事。該委員會審 関候選人之履歷及就董事委任、重新提名及退 任之事宜向董事會作出建議。
- 1.3.2 於每屆股東週年大會(「股東週年大會」)上, 三分之一董事須退任。每年之退任董事須為彼 等自上次獲選或重選以來任期為最長者。於上 屆股東週年大會後獲董事會委任之新董事須於 緊隨彼等獲委任後之股東週年大會上退任並膺 選連任。於釐定股東週年大會上須輪值告退之 董事人數時,毋須計及新任董事。陳煒文博士 及陳鮑雪瑩女士將於應屆股東週年大會上輪 值告退。所有退任董事均符合資格重選連任。
- 1.3.3 獨立非執行董事以三年固定任期委任,並須根 據本公司章程細則於股東週年大會上輪值告 退並由股東重選連任。

- 1.3.4 The names and biographical details of the directors who will offer themselves for re-election at the forthcoming AGM are set out in the circular to shareholders to assist shareholders in making an informed decision on their elections.
- 1.3.5 Newly appointed directors of the Company will receive induction and reference materials to enable him/her to familiarise with Group's history, mission, business operations and board and company policies. Each director is briefed and updated from time to time to ensure that he/she has a proper understanding of the operations and business of the Group and that he/she is fully aware of his/her responsibilities under statute and common law, the Listing Rules, applicable legal and other regulatory requirements and the governance policies of the Company.

1.4 Chairman and Chief Executive Officer

- 1.4.1 Dr. Raymond Chan assumes the role of both the chairman and the chief executive officer of the Company. While serving as the chairman responsible for the proceedings of the Board, Dr. Chan also bears executive responsibility for the Group's businesses. He ensures that:
 - the Board functions effectively, and that all key and appropriate issues are properly briefed and discussed by the Board in a timely manner;
 - good corporate governance practices and procedures are established and all directors are encouraged to make full and active participation to the affairs of the Group; and
 - the Board acts in the best interests of the Group. He also attends to the formulation and successful implementation of group policies, the development of strategic operating plans to reflect the longer-term objectives and priorities established by the Board and is directly accountable to the Board for the operating performance of the Group. With the assistance of the management, Dr. Chan ensures that the funding requirements of the businesses are met and closely monitors the operating and financial results against plans and budgets, taking remedial actions when necessary and advising the Board of significant development and issues. He is also responsible for building and maintaining an effective executive team to support him in his role.

- 1.3.4 將於應屆股東週年大會上膺選連任董事之姓 名及履歷載於致股東之通函內,以協助彼等於 表決時作出知情決定。
- 1.3.5 本公司新委任董事將獲發指引及參考資料, 以便其熟識本集團歷史、使命、業務運作與董 事會及公司政策。各董事不時獲簡要提示最新 資料,確保其妥為瞭解本集團運作及業務,並 完全知悉其根據憲法及普通法、上市規則、適 用法例及其他監管規定與本公司管治政策須 承擔之各項責任。

1.4 主席及行政總裁

- 1.4.1 陳煒文博士擔任本公司主席及行政總裁之職 位。陳博士在擔任主席時除負責董事會程序 外,亦承擔本集團業務的行政責任。彼確保:
 - 董事會有效運作與及董事會均適當知 悉及磋商一切重要及適當事宜;
 - 制定良好企業管治常規及程序,並鼓勵 全體董事全面積極參與本集團事務;及
 - 董事會之任何行動符合本集團最佳利益。彼參與集團政策的制訂及成功推行、策略性營運計劃的發展以反映董事會確定的長期目標及重點,並為本集團的營運續效直接向董事會負責。加上管理層之輔助,陳博士確保業務之資主計及預算案作出緊密監督營運、並於必須時採取修正行動及匯報重大發展和事宜內難的行政人員隊伍以輔助他的職務。

- 1.4.2 The role of chairman and chief executive officer of the Group rests on the same individual which deviates from the code provision in the CG Code of not having a clear division of responsibilities. The Board is of the view that this has not compromised accountability and independent decision-making for the following reasons:
 - the non-executive directors form the majority of the Board of which 4 out of a total of 6 are independent; and
 - through discussions with the chairman and among themselves during board meetings and beyond on pertinent issues affecting the affairs and businesses of the Group, these independent directors challenge the proposals and directions of the management, thus enabling the Board to benefit from the objective judgment.
- 1.4.3 Dr. Chan is one of the founders and a substantial shareholder of the Group and has considerable industry experience. The Board is of the view that it is in the best interests of the Group to have an executive chairman so that the Board, and in particular the non-executive directors, can have the benefit of a chairman who is knowledgeable about the business of the Group and is most capable to guide discussions and brief the Board in a timely manner on pertinent issues and developments to facilitate open dialogue between the Board and the management. He is also motivated to contribute to the growth and profitability of the Group.
- 1.4.4 Other than regular board meetings, the chairman from time to time meets with individual independent nonexecutive directors without the executive directors or management present to discuss matters of particular interest.

1.5 Board Committee

- 1.5.1 Executive Committee ("EC")
- 1.5.1.1 An EC of the Board comprises of all executive directors.

 The quorum necessary for transaction of business is two.
- 1.5.1.2 The EC meets as and when required to oversee the dayto-day management of the Group and has all the general powers of the Board except those matters specifically reserved for the Board.

- 1.4.2 本集團主席及行政總裁之職位乃由同一個人 擔任,因此並無明確劃分兩者職責,偏離企業 管治守則之條文。董事會認為,這並無影響其 問責行事及作出獨立決定,原因如下:
 - 董事會主要由非執行董事組成,六位董事會成員當中有四位為獨立董事;及
 - 獨立董事透過與主席及其他董事,於 董事會會議與及以外時間磋商影響本 集團事務及業務之相關事宜,積極質 詢管理層作出之建議及方針,此舉能 讓董事會從客觀判斷中獲益。
- 1.4.3 陳博士為本集團其中一位創辦人及主要股東, 彼具有豐富之業內經驗。董事會認為,董事會 內有一位執行主席熟悉本集團業務、最能帶領 討論及適時向董事會簡報相關事宜及發展, 以及促進董事會及管理層之間公開對話,乃符 合本集團之最佳利益,並可令董事會(尤其是 非執行董事)獲益。彼亦獲激勵為本集團之增 長及盈利能力作出貢獻。
- 1.4.4 除卻董事會定期會議外,主席不時於執行董事 及管理層並不在場情況下與個別獨立非執行 董事會面以討論特別關注的事項。

1.5 董事委員會

- 1.5.1 執行委員會
- 1.5.1.1 董事會執行委員會由全體執行董事組成。處理 事務之法定人數為兩人。
- 1.5.1.2 執行委員會於需要時舉行會議以便監察本集 團日常管理事務,除需要董事會作出決定之特 別事宜外,執行委員會擁有董事會所有一般權 力。

1.5.1.3 The principal duties of EC include:

- to manage the business and investments by overseeing the Group's operations, projects, assets and liabilities, budgets, compliance obligations and financial performance in accordance with the policies and directives of the Board;
- to make recommendations to the Board as to the Group's overall policies, strategies and financial objectives in the development of its business and to ensure their implementation and execution; and
- to provide leadership to staff and management and to nominate key personnel and ensure appropriate levels of authority are delegated to them.
- 1.5.1.4 Eight meetings of the EC were held during the year ended March 31, 2009. All resolutions resolved by the EC are reported to the Board at quarterly Board meetings.

1.5.2 Nomination Committee ("NC")

- 1.5.2.1 The NC comprises of a majority of independent non-executive directors, which meets at least once a year. It is chaired by Mr. Jack Schmuckli and comprises two other members, namely Mr. Kao Ying Lun and Mrs. Chan Pau Shiu Yeng, Shirley. All NC members, with the exception of Mrs. Chan Pau Shiu Yeng, Shirley, are independent non-executive directors. The quorum necessary for the transaction of business is two.
- 1.5.2.2 The terms of reference of the NC are posted on the Company's website. The principal functions of the NC include:
 - to make recommendations to the Board on all new appointments or re-appointments of directors, the establishment of a succession plan for directors, in particular the chairman and chief executive officer and the composition of the Board;
 - to identify and nominate qualified individuals, subject to the approval of the Board, to be additional directors or to fill vacancy in the Board as and when they arise;
 - to review on an annual basis the Board structure, size and composition and the independent element of the Board;

1.5.1.3 執行委員會之主要職責包括:

- 透過監察本集團之營運、項目、資產與 負債、預算、守規責任及財務表現,依 照董事會之政策及指示,管理業務及投 資;
- 就本集團業務發展而制定之整體政策、 策略及財務目標向董事會作出建議,以 及確保該等建議得以實施及執行;及
- 領導員工及管理層、提名要員及確保 授予彼等適當之權力。
- 1.5.1.4 截至二零零九年三月三十一日止年度內,執行 委員會已舉行八次會議。獲執行委員會通過之 所有決議案已於季度董事會會議上向董事會 匯報。

152 提名委員會

- 1.5.2.1 提名委員會成員大多數為獨立非執行董事。 提名委員會最少每年舉行一次會議,由Jack Schmuckli先生擔任主席,且包括兩位其他成 員:高英麟先生及陳鮑雪瑩女士。除陳鮑雪瑩 女士外,全體提名委員會成員均為獨立非執行 董事。處理事務之法定人數為兩人。
- 1.5.2.2 提名委員會之職權範圍載於本公司網站。其主要職責包括:
 - 就新委任或續聘董事、制定董事繼任 計劃(尤其是主席及行政總裁)及董事 會之組合向董事會作出建議;
 - 物色及提名合資格之人選(須待董事會批准)為新增董事或於董事會出現空缺時填補人選;
 - 每年審閱董事會架構、規模及組合以及董事會之獨立元素;

- to develop the criteria for selection of directors;
- to assess the independence of independent nonexecutive directors.
- 1.5.2.3 The chairman of the NC will report to the Board on its proceedings and recommendations after each meeting.
- 1.5.2.4 One NC meeting was held during the year ended March 31, 2009.
- 1.5.3 Remuneration Committee ("RC")
- 1.5.3.1 The RC comprises a majority of independent non-executive directors, which meets at least once a year. It is chaired by Mr. Jack Schmuckli and comprises two other members, namely Mr. Kao Ying Lun and Mrs. Chan Pau Shiu Yeng, Shirley. All RC members, with the exception of Mrs. Chan Pau Shiu Yeng, Shirley, are independent non-executive directors. The quorum necessary for the transaction of business shall be two.
- 1.5.3.2 The terms of reference of the RC are posted on the Company's website. The RC consults the chairman and chief executive officer about its proposals relating to the remuneration of other executive directors and have access to professional advice if considered necessary. The principal functions include:
 - to recommend to the Board on the Company's policies and structure for the remuneration of the directors and senior management of the Group;
 - to determine the remuneration packages of all executive directors and senior management; and
 - to review and approve their performance-based remuneration.
- 1.5.3.3 The chairman of the RC will report to the Board on its proceedings and recommendations, where appropriate, to the Board for its consideration and/or approval.
- 1.5.3.4 The RC met once during the year ended March 31, 2009. In accordance with its terms of reference, the RC reviewed the directors' fees policy, the Group's executive remuneration policy and the grant of share options to the management of the Group during the year.

- 制定挑選董事之標準;及
- 評估獨立非執行董事之獨立性。
- 1.5.2.3 提名委員會之主席須於每次會議後向董事會 匯報會議進程及向其作出建議。
- 1.5.2.4 於截至二零零九年三月三十一日止財政年度, 提名委員會舉行了一次會議。
- 1.5.3 薪酬委員會
- 1.5.3.1 薪酬委員會成員大多數為獨立非執行董事。 薪酬委員會最少每年舉行一次會議,由Jack Schmuckli先生擔任主席,並包括兩位其他成 員:高英麟先生及陳鮑雪瑩女士。除陳鮑雪瑩 女士外,全體薪酬委員會成員均為獨立非執行 董事。處理事務之法定人數為兩人。
- 1.5.3.2 薪酬委員會之職權範圍載於本公司網站。薪酬 委員會就其建議其他執行董事之薪酬事宜徵 詢主席兼行政總裁之意見,並可於有需要時諮 詢獨立顧問。其主要職能包括:
 - 就本集團董事及高級管理層薪酬之公司政策及架構向董事會作出建議;
 - 釐定所有執行董事及高級管理層之薪酬計劃;及
 - 檢討及批准該等人士按表現而釐定之 薪酬。
- 1.5.3.3 薪酬委員會之主席須向董事會匯報會議進程 及,如適當,向董事會要求對其建議作出考慮 及/或接納。
- 1.5.3.4 薪酬委員會於截至二零零九年三月三十一日 止年度已舉行了一次會議。根據其職權範圍, 薪酬委員會於年度內檢討董事酬金政策、本集 團行政人員薪酬政策及授出購股權予管理層 政策。

43

- 1.5.3.5 A general description of the Group's emolument policy and long-term incentive schemes as well as the basis of determining the emolument payable to the directors are disclosed in the section of "Operations Review" from page 16 to page 17 of this annual report.
- 1.5.3.5 有關本集團之薪酬政策及長期獎勵計劃以及 釐訂董事薪酬準則的概括説明載於本年報第 16頁至第17頁「業務回顧」一節內。

1.5.4 Audit Committee ("AC")

- 1.5.4.1 The AC consists of three members, namely Mr. Lo Kai Yiu, Anthony (Chairman), Mr. Kao Ying Lun and Mr. Jack Schmuckli, all of whom are independent non-executive directors. The Board is of the opinion that the majority of the members of the AC possess accounting and financial management expertise or experience to discharge their duties.
- 1.5.4.2 The operations of the AC are regulated by its terms of reference which have been approved by the Board and is subject to review by the Board from time to time. The terms of reference of the AC are posted on the Company's website. The major duties of AC include:
 - to consider and recommend the appointment, reappointment and removal of external auditor;
 - to approve the remuneration and terms of engagement of external auditor, any questions of resignation or dismissal of that auditor;
 - to review and monitor external auditor's independence and objectivity and the effectiveness of the audit process in accordance with applicable standards;
 - to discuss with external auditor the nature and scope of the audit and reporting obligations before the audit commences;
 - to develop and implement policy on the engagement of an external auditor to supply nonaudit services and to make recommendation of any measures for improvements to be taken;
 - to monitor integrity of financial statements, annual and interim reports and to review significant financial reporting judgement contained in them. In this regard, in reviewing the quarterly, interim and annual financial statements and the annual and the interim reports before submission to the Board, focusing particularly on:
 - (i) any changes in accounting policies and practices;

1.5.4 審核委員會

- 1.5.4.1 審核委員會由三位成員組成;包括羅啟耀先生 (主席)、高英麟先生及Jack Schmuckli先生, 全體成員均為獨立非執行董事。董事會認為, 大部份審核委員會成員均擁有會計及財務管 理專業知識或經驗,以履行彼等之職務。
- 1.5.4.2 審核委員會之運作受董事會批准的職權範圍 規管,董事會會不時就其職權範圍作出審閱。 審核委員會之職權範圍載於本公司網站,其主 要職責包括:
 - 考慮及建議委任、續聘及罷免外聘核 數師:
 - 批准外聘核數師之薪酬、聘用條款及 該核數師辭任或辭退之任何問題;
 - 根據適用標準審閱及監察外聘核數師 之獨立性及客觀性,以及核數程序之有 效性:
 - 於開始進行核數前與外聘核數師討論 有關核數之性質及範疇和申報責任:
 - 就聘用外聘核數師提供非審核服務制 定及落實政策,並就需要改善之事宜 提出建議措施;
 - 監察財務報表、年度及中期報告的完整性,並審閱其所載有關財務申報之重大判斷。因此,於遞交董事會前先行審閱季度、中期及年度財務報表與年度及中期報告時,尤其集中於以下各項:
 - (i) 任何會計政策及慣例變動;

- (ii) major judgmental areas;
- (iii) significant adjustments resulting from audit;
- (iv) the going concern assumptions and any qualifications;
- (v) compliance with accounting standards;
- (vi) compliance with the Listing Rules and other legal requirements in relation to financial reporting; and
- (vii) any matters that have been raised by the Company's staff responsible for the accounting and financial reporting function or auditors:
- to review the Group's financial controls, internal control and risk management systems;
- to discuss with the management the system of internal control and ensure that the management has discharged its duty to have an effective internal control system including the adequacy of resources, qualifications and experience of staff of the Company's accounting and financial reporting function, and their training programmes and budget;
- to consider any findings of major investigations of internal control matters as delegated by the Board or on its own initiative and management's response;
- to review the internal audit programme, ensure co-ordination between the internal and external auditors, and ensure that the internal audit function is adequately resourced and has appropriate standing within the Company and to review and monitor the effectiveness of the internal audit function;
- to review the external auditor's management letter, any material queries raised by the auditor to management in respect of the accounting records, financial accounts or systems of control and management's response and to ensure that the Board will provide a timely response to the issues raised;

- (ii) 涉及重要判斷的地方;
- (iii) 因核數所產生之重大調整;
- (iv) 企業持續經營假設及任何保留意 見:
- (v) 是否遵守會計準則;
- (vi) 是否遵照上市規則及其他有關財 務申報之法例規定;及
- (vii) 由本公司負責會計及財務申報工 作之員工或核數師所提出之任何 事宜:
- 檢討本集團之財務監控、內部監控及 風險管理制度;
- 與管理層討論內部監控系統,並確保管理層履行其職責,以維持有效之內部監控制度包括提供足夠資源、聘請具備足夠資歷之員工負責本公司之會計及財務申報工作以及確保有足夠預算用作該等員工之培訓計劃;
- 考慮有關內部監控事宜之重要調查結果(不論董事會委派或其自發進行)及管理層之回應;
- 檢討內部審核規劃,確保內部審計部及外聘核數師通力合作,並確保內部審計功能有足夠資源運作,且於本公司內有適當的地位,以及檢討及監控內部審計職能之有效性;
- 檢討外聘核數師呈交予管理層的《審核情況説明函件》,以及核數師就會計記錄、財務賬目或監控系統向管理層提出任何重大疑問及管理層之回應,以確保董事會對提出之事宜及時作出回應;

- to review the Group's financial and accounting policies and practices; and
- to report to the Board on matters set out above and to consider other topics, as defined by the Board.
- 1.5.4.3 The AC has explicit authority to investigate into any matter under the scope of its duties and the authority to obtain independent professional advice. It is given full access to and cooperation of the management. It has been provided with reasonable resources to discharge its duties properly. In the course of reviewing the Group's financial information, the AC members liaise closely with the Board and the Group Chief Financial Officer to gather relevant information. At least once a year, the AC meets the external auditors.
- 1.5.4.4 The AC had met four times to review the quarterly, interim and annual results of the Group during the year ended March 31, 2009.
- 1.5.4.5 Full minutes of the AC are kept by the company secretary of the Company. Draft and finalised minutes of the AC meetings are circulated to all members of the AC for their comment and records respectively, in both cases within reasonable time after the conclusion of the meetings.
- 1.6 The following table summarises the attendance of individual directors and committee members in the financial year under review:

- 檢討本集團之財務及會計政策與慣例;及
- 就上述各項所載的事宜向董事會匯報,
 及研究其他由董事會界定的課題。
- 1.5.4.3 審核委員會具有明確權力,按其職責範圍調查 任何事宜及有權獲取獨立專業意見,並獲管理 層提供全面的支援及通力合作。審核委員會並 獲提供合理的資源,以妥為履行其職務。在審 閱本集團之財務資料的過程中,審核委員會與 董事會及集團財務總監緊密聯繫以取得有關 資料。審核委員會最少每年一次與外聘核數師 會面。
- 1.5.4.4 於截至二零零九年三月三十一日止年度審核 委員會曾舉行四次會議,審閱季度、中期及全 年業績。
- 1.5.4.5 審核委員會之詳盡會議記錄由本公司公司秘書存置,審核委員會會議記錄之草稿及最終稿,於會議結束後一段合理時間內傳遞予全體審核委員會成員,以供彼等提出意見及存檔。
- 1.6 個別董事及委員會會員於回顧財政年度內出 席會議之紀錄如下:

No of Mosting Attended/No of Mosting hold

附註:

		No. Of Meeting Attended/No. of Meeting neld 出席會議次數/會議舉行次數						
		Board	Executive Committee	Audit Committee	Nominating Committee	Remuneration Committee (note 1)	2008 AGM 二零零八年	
		董事會	執行委員會	審核委員會	提名委員會	薪酬委員會 (附註1)	股東週年大會	
Executive Directors	執行董事							
Raymond Chan	陳煒文	4/4	8/8	-	_	_	1/1	
Chan Pau Shiu Yeng, Shirley	陳鮑雪瑩	4/4	8/8	-	1/1	1/1	1/1	
Lam Yee Wah, Eva	林綺華	4/4	7/8	-	-	-	1/1	
Independent Non-Executive Directors	獨立非執行董事							
Lo Kai Yiu, Anthony	羅啟耀	4/4	-	4/4	_	_	1/1	
Kao Ying Lun	高英麟	4/4	-	4/4	1/1	1/1	1/1	
Jack Schmuckli	Jack Schmuckli	2/4	-	3/4	-/1	-/1	-	
Kenichi Ohmae	大前研一	1/4	-	-	-	-	-	

Notes:

(1) Apart from the duly convened meeting of Remuneration Committee, resolutions in writing were circulated and passed by all committee members on one occasion during the financial year ended March 31, 2009. (1) 於截至二零零九年三月三十一日止財政年度,董事除了出席適時召開之董事會議外,亦曾一次作出書面決議(經傳閱獲全體董事通過)。

1.7 Securities Transactions by Officers

- 1.7.1 The Company has adopted a Code for Securities
 Transactions by Officers of the Group (the "Code") on
 terms no less exacting than the Model Code for Securities
 Transactions by Directors of Listed Companies (the
 "Model Code") contained in Appendix 10 to the Listing
 Rules.
- 1.7.2 Having made specific enquiry of all directors, they have confirmed that they fully complied with the required standards set out in both the Model Code and the Code throughout the year ended March 31, 2009.
- 1.7.3 Officers as defined in the Code who is deemed to be in possession of unpublished price sensitive information in the relation to the Company or its shares are required to prohibit from dealing in shares of the Company during the black-out period.

2 ACCOUNTABILITY AND AUDIT

2.1 Financial Reporting

- 2.1.1 The Board acknowledges its responsibility for preparing the financial statements which give a true and fair view of the state of affairs of the Company and of the Group on a going concern basis, with supporting assumptions or qualifications as necessary. In preparing the financial statements for the year ended March 31, 2009, the directors have selected suitable accounting policies and applied them consistently and made judgements and estimates that are prudent and reasonable.
- 2.1.2 Management recognises the importance of providing the Board with appropriate and relevant information on an accurate and timely basis. Quarterly business review and financial reports comparing the Group's actual performance with budget and highlighting major relevant issues are provided to the Board to enable it to make an informed assessment on the Group's performance, position and prospects.
- 2.1.3 The Board endeavours to ensure a balanced, clear and understandable assessment of the Group's position and prospects to extend to the Group's financial reporting including annual and interim reports, other price-sensitive announcements and other financial disclosures required under the Listing Rules, and reports to regulators as well as information required to be disclosed pursuant to statutory requirements.

1.7 高級職員進行證券交易

- 1.7.1 本公司已採納本集團高級職員進行證券交易的標準守則(「守則」),其條款並不較上市規則附錄10所載上市公司董事進行證券交易的標準守則(「標準守則」)之條款寬鬆。
- 1.7.2 經向全體董事作出具體查詢後,彼等確認已於 截至二零零九年三月三十一日止年度全面遵 守標準守則及守則所載之標準規定。
- 1.7.3 被視為知悉有關本公司或其股份未經公佈價格敏感資料之高級職員(定義見守則)禁止於限制期間買賣本公司股份。

2 問責及審核

2.1 財務匯報

- 2.1.1 董事會知悉其責任乃編製反映本公司及本集 團真實公平財政狀況之財務報表(按企業持續 經營基準,並在有需要時以假設及保留意見作 支持)。於編製截至二零零九年三月三十一日 止年度之財務報表時,董事已挑選適合之會計 政策及貫徹應用,並作出審慎合理之判斷及估 計。
- 2.1.2 管理層認同在準確與及時的基準上向董事會 提供適當及相關之資料的重要性。董事會獲提 供季度業務檢閱及財務報表(載有本集團實際 表現與預算案之比較及主要相關事項擇要), 使其對本集團之續效、情況及前景能作出知情 評估。
- 2.1.3 董事會致力確保對本集團之狀況及前景作出 客觀、明確及可理解之評估,並將範圍擴大至 本集團之年度及中期報告財務申報、其他涉及 股價敏感資料的公佈、其他根據上市規則須予 披露之財務資料、致監管機構之報告書以及法 定須予披露之其他資料。

- 2.1.4 The Company publishes its interim and annual financial results within 3 months after the end of six months of each financial year and 4 months after each financial year end date respectively.
- 2.1.4 本公司於每個財政年度六個月期間結束後的 三個月內及於每個財政年度結束後四個月內 分別刊發中期及全年財務業績。

2.2 Internal Controls

- 2.2.1 The Board is responsible for the Group's system of internal controls and is committed to managing business risks and maintaining a sound and effective internal control system to safeguard the shareholders' investment and the Group's assets.
- 2.2.2 The Group's internal control system encompasses its policies, processes, tasks, and other aspects of the Group that taken together:
 - facilitate its effective and efficient operation by allowing it to respond appropriately to significant business, operational, financial, compliance and other risks with a view of achieving business objectives. This includes the safeguarding of assets from inappropriate use or from loss and fraud and ensuring that liabilities are identified and managed;
 - help ensure maintenance of proper accounting records for the provision of reliable financial information for internal or external reporting; and
 - help ensure compliance with relevant legislation and regulations, and also with internal policies with respect to the conduct of business.
- 2.2.3 The internal control system is designed to provide reasonable, but not absolute, assurance of no material mis-statement or loss and to manage rather than eliminate risks of failure in operational systems and achievement of the Group's objectives.

2.2 內部監控

- 2.2.1 董事會負責本集團之內部監控系統和致力管 理業務風險,並維護健全及有效的內部監控制 度,以保障股東之投資及本集團之資產。
- 2.2.2 本集團之內部監控系統包含其政策、程序、工作連同本集團其他範疇,旨在:
 - 容許其適當地於重大業務、營運上、財務上、遵守上及其他風險作出的意見,以促進營運之效率及成效及達致業務目標。此包括保障投資,免受不適當的使用或損失及詐騙,並且保證責任得以確定及處理;
 - 確保保存妥當的會計記錄以提供可靠之 財務資料供內部使用或對外滙報;及
 - 確保遵守相關法例及規定,以及有關工作方式遵守內部政策。
- 2.2.3 內部監控制度乃為合理但非絕對地確保防範 重大錯誤陳述或損失,以及旨在管理而非消除 營運制度失當之風險,以達致本集團之目標。

- 2.2.4 The key procedures that the Board established to provide effective internal controls are as follows:
 - A distinct organisation structure exists with defined lines of authority and responsibilities. Division/Departments Heads are involved in preparing the strategic plan which laid down the corporate strategies to be pursued in the coming year for achieving the annual operating plan and the annual operational and financial targets. Both the strategic plan and the annual operating plan laid down the foundation for the preparation of the annual budget by which resources are allocated in accordance with identified and prioritised business opportunities. The strategic plan has been approved by the Executive Committee subject to annual review. The annual operating plan and annual budget are approved by the Board yearly;
 - A comprehensive monthly management reporting system is in place providing financial and operational performance indicators to the management, and the relevant financial information for reporting and disclosure purpose. Variances against budgets are analysed, and explained, and appropriate actions are taken, if necessary, to rectify deficiencies noted; and
 - System and procedures are in place to identify, measure, manage and control risks including legal, credit, market, operational, environmental, behavioral and system risks that may have an impact on the Group.
- 2.2.5 The Group's Internal Audit Department ("IA") performs regular audit reviews of the risks and key controls of the Group. IA plays an important role in monitoring the Group's internal governance, evaluating the quality of the internal control system and informing the Board on a quarterly basis whether a sound internal control system is maintained and operated by the management in compliance with agreed processes and standards. To preserve the independence of the internal audit function, the Head of IA reports directly to the AC on audit matters and to the chief executive officer on administrative matters.

- 2.2.4 董事會為提供有效內部監控而制定之主要程序如下:
 - 訂定一個權力範圍與責任界定清楚的 企業架構。分部/部門主管參予準備策 略性計劃,當中列出來年須跟隨之企業 策略以達成年度營運計劃及年度營運 與財務目標。策略性計劃及年度營運計 劃均為準備年度預算案之基礎,並按既 定及優先的商業契機分配資源。該策略 性計劃已經由執行委員會批准並須每 年進行檢討。年度營運計劃及年度預算 案則由董事會每年批准:

- 訂立每月詳細的管理滙報制度,以向管理層提供財務及營運表現指標,並提供財務資料,供有關匯報及披露用途。對預算差異作出分析及闡釋,並於有需要時採取適當之行動以彌補所知之不足;及
- 訂立制度及程序以識別、衡量、管理及 監控可能影響本集團之法律、信貸、市 場、營運、環境、行為及制度等風險。
- 2.2.5 本集團內部審計部(「內部審計部」)就本集團之風險及主要監控進行定期審核檢討。內部審計部於監察本集團內部管治上、評估內部監控系統質素、按季度向董事會匯報管理層是否已遵照協定之程序及標準及實施妥善之內部監控制度上擔當重要角色。為保留內部審計功能之獨立性,內部審計部主管直接向審核委員會匯報有關審核事宜及向行政總裁匯報行政事宜。

- 2.2.6 Using a risk management-based approach audit, IA plans its internal audit projects annually in consultation with, but independent of, management. The audit methodology and process adopted by IA include understanding and analysing the business, determining risk areas within key processes, analysing and evaluating the process control effectiveness and communicating results and follow up. Independent reviews of different financial, business and functional operations and activities will be conducted with audit resources being focused on higher risk areas. Ad-hoc reviews will also be conducted on areas of concern identified by the AC and the management.
- 2.2.7 Division/Department Heads will be notified of the control deficiencies noted for rectification, and IA will follow up with the implementation of audit recommendations on a quarterly basis. Significant internal control weaknesses are brought to the attention of the AC and if necessary to the Board, and to the senior management for remedial
- 2.2.8 The Board, through the AC, has conducted reviews of the effectiveness of the Group's system of internal control covering all material controls, including financial, operational and compliance controls, and risk management functions. The Board, through the review of the AC, is satisfied that the Group has fully complied with the code provisions on internal controls during the year under review as set forth in the CG Code.

2.3 Auditors' remuneration

actions.

2.3.1 During the year, the fees paid to Deloitte Touche Tohmatsu, the Company's external auditor, for audit services of the Company and its subsidiaries amounted to HK\$5.7 million (2008: HK\$7.4 million) and for non-audit related services, representing mainly taxation services, amounted to HK\$1.4 million (2008: HK\$1.4 million).

3 COMMUNICATION WITH SHAREHOLDERS

- 3.1 The Company strives to convey to shareholders pertinent information in a clear, detailed, timely manner and on a regular basis and to take into consideration their views and inputs, and address shareholders' concerns. Their views are communicated to the Board as a whole.
- 3.2 The Company communicates with its shareholders through the publication of annual and interim reports, results announcement and press release. All shareholders' communications are also available on the Company's website at www.idthk.com and investor relations portal at www.irasia.com/listco/hk/idt.

- 2.2.6 內部審計部採用風險管理為本之審核方法,規劃其年度內部審核規劃(會諮詢但獨立於管理層),並將之提交予審核委員會批准。內部審計部所採納之一般方法及程序包括理解及分析業務、在主要程序上決定風險範圍、分析及評估程序監控之有效性及傳達結果與跟進。不同之財政、業務、功能運作及活動之獨立檢討將配合審核資源進行,並集中於高風險之範圍。倘審核委員會及管理層識別出值得關注之事宜,亦會以專責方式進行檢討。
- 2.2.7 分部/部門主管將獲通知監控不足之處以進 行修正,而內部審計部將每季跟進落實審核建 議之事宜。重要之內部監控不足將提呈審核委 員會請予注意(及如有需要提呈予董事會), 及高級管理層以作出補救行動。
- 2.2.8 董事會已通過審核委員會對本集團內部監控系統的有效性(涵蓋所有重大監控、包括財務、營運及於合規監控,以及風險管理程序)進行檢討。董事會通過審核委員會的檢討,滿意本集團於回顧年度內已全面遵守企業管治守則內所載有關內部監控的守則條文。

2.3 核數師酬金

2.3.1 年內,支付予本公司外聘核數師德勤 ● 關黃陳 方會計師行為本公司及其附屬公司提供核數服 務之金額為港幣5.7百萬元(二零零八年:港幣 7.4百萬元),而非核數相關服務(主要為稅務 服務)之金額為港幣1.4百萬元(二零零八年: 港幣1.4百萬元)。

3 與股東之溝通

- 3.1 本公司致力向股東傳達明確、詳盡、適時及定期之相關資料,並考慮彼等之意見及建議以及處理股東關注之事宜。彼等之意見會整體向董事會傳達。
- 3.2 本公司透過刊發年報、中期報告、財務業績報告、報章公告及新聞發報與股東溝通。所有與股東之通訊亦載於本公司網站www.idthk.com及投資者關係平台www.irasia.com/listco/hk/idt。

- 3.3 The AGM provides a useful forum for shareholders to exchange views with the Board. The chairman of the Board as well as chairmen of AC, NC and/or RC, or in their absence, members of the Board committees are available to answer shareholders' questions.
- 3.4 Separate resolutions are proposed at general meetings on each substantially separate issue, including the election of individual directors. In the case of voting at general meetings, except where a poll is demanded, the chairman indicates to the meeting the level of proxies lodged on each resolution, and the balance for and against the resolution before it has been dealt with on a show of hands. Votes cast on each resolution at the general meetings are properly counted and recorded.
- 3.5 Details of the poll voting procedures and rights of shareholders to demand a poll are included in the circular to shareholders dispatched together with this annual report.
- 3.6 At the commencement of the AGM, the shareholders are provided with an explanation of the procedures for demanding a poll before putting a resolution to the vote on a show of hands and the detailed procedures for conducting a poll and answers on any questions from shareholders whenever voting by way of poll is required. The poll results are posted on the Stock Exchange's website, the Company's website and www.irasia.com/listco/hk/idt.

4 INVESTOR RELATIONS

4.1 The Board recognised that effective communication to investors is the key to establish investor confidence and attracting new investors. Measures taken by the Group include:

4.1.1 Annual & Interim reporting

Annual and interim reports are prepared and issued to all shareholders within the prescribed period stipulated by the Stock Exchange. All press and results announcement and reports are posted on the Stock Exchange's website, the Company's website and investor relations portal at www.irasia.com/listco/hk/idt.

- 3.3 股東週年大會為股東與董事會交換意見之有 用論壇。董事會主席以及審核委員會、提名委 員會及/或薪酬委員會之主席(如彼等缺席, 則委員會成員)將出席回答股東之問題。
- 3.4 每一個實質上無關連之個別事項(包括選舉個別董事),以獨立決議案提呈於股東大會上。 於股東大會上當每項決議案以舉手方式表決 後(要求以投票方式進行表決除外),主席將 於大會上表明所有委任代表投票的票數以及 贊成和反對票數比例。所有股東大會上對每項 決議案的票數均獲適當地點算及記錄在案。
- 3.5 投票表決程序及股東要求投票表決權力之詳 情載於連同本年報寄發予股東之通函內。
- 3.6 在股東週年大會開始時,股東獲提供在決議案 以舉手方式表決之前,要求以投票方式進行表 決的程序及進行以該表決方式之詳細程序。 就所需投票表決程序,股東之任何提問將獲 解答。以投票方式表決之結果載於報章、聯交 所網站、本公司網站及www.irasia.com/listco/ hk/idt公佈。

4 投資者關係

4.1 董事會深知與投資者之有效溝通,乃建立投資者信心及吸引新投資者之關鍵。有關舉措包括:

4.1.1 全年及中期匯報

本集團於聯交所規定期間內編製年度及中期報告,並刊發予全體股東。所有報章公告、業績公佈及報告均載於聯交所網站,本公司網站及投資者關係平台www.irasia.com/listco/hk/idt。

4.1.2 Media and analysts briefings

Briefings for media and analysts are organised by the Company from time to time. During the briefings, the Group's management provides detailed explanations on the Group's business trends and drivers in respect of the relevant periods and ensures that the financial performance and accounts of the Group are well understood. There is also ample opportunity for the analysts and media to ask questions and interact with the executive directors and senior management. All presentation materials on the Group's financial results, announcements and news release are available on the Company's website at www.idthk.com and www.irasia. com/listco/hk/idt, the investor relations portal.

4.2 The Group regularly releases corporate information such as awards received, product launches and the latest news of the Group's developments on its Company's website at www.idthk.com and investor relations portal at www.irasia.com/listco/hk/idt. The public are welcome to give their comments and make their enquiries through the Company's website and the management will provide their prompt response.

4.1.2 新聞界及分析員簡報會

本公司不時舉行新聞界簡報會及分析員簡報會。於簡報會上,本集團管理層會提供本集團於有關期間業務動向與及推動力之詳盡解釋,並確保與會人士充分理解本集團財務表現及賬目。本集團亦提供足夠機會予分析員及新聞界提問及與執行董事和高級管理層溝通。所有本集團的財務業績、公佈及新聞稿等簡報均載於本公司網站www.idthk.com及投資者關係平台www.irasia.com/listco/hk/idt。

4.2 本集團定期於本公司網站www.idthk.com及投資者關係平台www.irasia.com/listco/hk/idt公佈公司資料,例如其所獲得獎項、產品推出情況及本集團發展之最新消息等。本集團歡迎公眾人士透過本公司網站提出意見及查詢,管理層將會迅速跟進。

Independent Auditor's Report 獨立核數師報告書

Deloitte.

德勤

TO THE MEMBERS OF IDT International Limited

(incorporated in Bermuda with limited liability)

We have audited the consolidated financial statements of IDT International Limited (the "Company") and its subsidiaries (collectively referred to as the "Group") set out on pages 55 to 123, which comprise the consolidated balance sheet as at March 31, 2009, and the consolidated income statement, the consolidated statement of changes in equity and the consolidated cash flow statement for the year then ended, and a summary of significant accounting policies and other explanatory notes.

DIRECTORS' RESPONSIBILITY FOR THE CONSOLIDATED FINANCIAL STATEMENTS

The directors of the Company are responsible for the preparation and the true and fair presentation of these consolidated financial statements in accordance with Hong Kong Financial Reporting Standards issued by the Hong Kong Institute of Certified Public Accountants and the disclosure requirements of the Hong Kong Companies Ordinance. This responsibility includes designing, implementing and maintaining internal control relevant to the preparation and the true and fair presentation of the consolidated financial statements that are free from material misstatement, whether due to fraud or error; selecting and applying appropriate accounting policies; and making accounting estimates that are reasonable in the circumstances.

AUDITOR'S RESPONSIBILITY

Our responsibility is to express an opinion on these consolidated financial statements based on our audit and to report our opinion solely to you, as a body, in accordance with section 90 of the Bermuda Companies Act, and for no other purpose. We do not assume responsibility towards or accept liability to any other person for the contents of this report. We conducted our audit in accordance with Hong Kong Standards on Auditing issued by the Hong Kong Institute of Certified Public Accountants. Those standards require that we comply with ethical requirements and plan and perform the audit to obtain reasonable assurance as to whether the consolidated financial statements are free from material misstatement.

致:萬威國際有限公司全體股東

(於百慕達註冊成立之有限公司)

本核數師行已審核列載於第55頁至123頁萬威國際有限公司(「貴公司)及其附屬公司(合稱「貴集團」)之綜合財務報表,此綜合財務報表包括於二零零九年三月三十一日之綜合資產負債表及截至該日止年度的綜合收益表、綜合權益變動表和綜合現金流轉報表,以及主要會計政策概要及其他附註解釋。

董事就綜合財務報表須承擔的責任

貴公司董事須負責根據香港會計師公會頒佈之香港 財務報告準則及香港公司條例的披露規定,負責編 製並真實公平地呈報該等綜合財務報表。這責任包 括設計、實施及維護與編製及真實公平地呈報綜合 財務報表相關之內部監控,以確保綜合財務報表並 無存在由於欺詐或錯誤引起的重大錯誤陳述;選擇 及應用適當的會計政策;及按情况作出合理的會計 估算。

核數師的責任

本行的責任是根據本行的審核對該等綜合財務報表 作出意見,並根據百慕達公司條例第九十條僅向全 體股東報告而不可用作其他用途。本行概不就本報 告的內容,對任何其他人士負責或承擔任何責任。 本行已根據香港會計師公會頒佈的香港審計準則進 行審核工作。該等準則要求本行遵守道德規範,並 規劃及執行審核,以合理確定此等綜合財務報表是 否不存有任何重大錯誤陳述。 An audit involves performing procedures to obtain audit evidence about the amounts and disclosures in the consolidated financial statements. The procedures selected depend on the auditor's judgment, including the assessment of the risks of material misstatement of the consolidated financial statements, whether due to fraud or error. In making those risk assessments, the auditor considers internal control relevant to the entity's preparation and true and fair presentation of the consolidated financial statements in order to design audit procedures that are appropriate in the circumstances, but not for the purpose of expressing an opinion on the effectiveness of the entity's internal control. An audit also includes evaluating the appropriateness of accounting policies used and the reasonableness of accounting estimates made by the directors, as well as evaluating the overall presentation of the consolidated financial statements.

審核涉及執行程序以獲取有關綜合財務報表所載數額及披露資料的審核憑證。所選定的程序取決於意數師的判斷,包括評估由於欺詐或錯誤而導致綜合財務報表存有重大錯誤陳述的風險。在評估公平估數所,核數師考慮與該公司編製及真實而公平的資報綜合財務報表相關的內部監控,以設計適發表自動發程序,但並非為對公司的內部監控的效能的表意過性及所作出的會計估算的合理性,以及評價綜合財務報表的整體呈報方式。

We believe that the audit evidence we have obtained is sufficient and appropriate to provide a basis for our audit opinion.

本行相信,本行所獲得的審核憑證充足和適當地為 本行的審核意見提供基礎。

OPINION

In our opinion, the consolidated financial statements give a true and fair view of the state of affairs of the Group as at March 31, 2009 and of the Group's profit and cash flows for the year then ended in accordance with Hong Kong Financial Reporting Standards and have been properly prepared in accordance with the disclosure requirements of the Hong Kong Companies Ordinance.

意見

本行認為,綜合財務報表真實及公平反映 貴集團 於二零零九年三月三十一日之財務狀況以及 貴集 團截至該日止年度之溢利及現金流量,並已按照香 港財務報告準則及香港公司條例的披露規定妥善編 製。

Deloitte Touche Tohmatsu

Certified Public Accountants

Hong Kong July 7, 2009

德勤 ● 關黃陳方會計師行

執業會計師

香港

二零零九年七月七日

Consolidated Income Statement 綜合收益表

For the year ended March 31, 2009 截至二零零九年三月三十一日止年度

		NOTES 附註	2009 HK\$'M 港幣百萬元	2008 HK\$'M 港幣百萬元
Turnover Cost of goods sold	營業額 售出貨物成本	5	1,720.7 (1,088.3)	2,112.5 (1,358.5)
Gross profit Other income Research and development costs Distribution and selling expenses Administrative expenses Interest on bank and other borrowings wholly repayable	毛利 其他收入 研究及開發費用 分銷及銷售開支 行政開支 須於五年內全數 償還之銀行借貸及		632.4 41.4 (89.2) (332.9) (197.4)	754.0 71.3 (89.0) (415.9) (233.7)
within five years Profit before taxation Taxation	其他借貸之利息 一 除税前溢利 税項	6	(15.8) 38.5 (7.2)	(24.0) 62.7 (41.5)
Profit for the year	本年度溢利	9	31.3	21.2
Attributable to: Equity holders of the Company Minority interests	可分為: 本公司股權持有人 少數股東權益		24.6 6.7 31.3	17.5 3.7 21.2
Earnings per share — Basic	每股溢利 -基本	10	0.98 HK cents 港幣仙	0.70 HK cents 港幣仙

Consolidated Balance Sheet 綜合資產負債表

At March 31, 2009 於二零零九年三月三十一日

			2009	2008
		NOTES	HK\$'M	HK\$'M
		附註 ————————————————————————————————————	港幣百萬元	港幣百萬元
Non-current assets	非流動資產			
Property, plant and equipment	物業、機器及設備	11	219.7	252.9
Intangible assets	無形資產	12	78.8	78.1
Goodwill	商譽	13	34.0	34.6
Deferred tax assets	遞延税項資產	15	45.8	49.1
			378.3	414.7
			5.0.5	
Current assets	流動資產			
Inventories	存貨	16	249.1	285.7
Trade and other receivables	應收賬款及其他應收款項	17	306.3	436.9
Tax reserve certificate	儲税券		43.5	42.9
Taxation recoverable	可收回税項		0.4	1.5
Current portion of	長期銀行存款之即期部分			
long-term bank deposit		14	_	117.0
Bank balances and cash	銀行結餘及現金	18	632.4	521.7
			1,231.7	1,405.7
Current liabilities	流動負債			
Trade and other payables	應付賬款及其他應付款項	19	219.9	323.1
Bills payables	應付票據	20	1.0	7.2
Obligations under finance leases	須於一年內償還之財務			
due within one year	租約債務	21	3.5	3.1
Forward contract liabilities	遠期合約負債	22	4.4	0.2
Taxation payable	應繳税項		14.6	17.6
Bank loans due within one year	須於一年內償還之銀行貸款	23	330.6	301.3
Bank overdrafts	銀行透支	23	18.6	12.6
			592.6	665.1
Net current assets	流動資產淨值		639.1	740.6
Total assets less current liabilities	總資產減流動負債 ————————————————————————————————————		1,017.4	1,155.3
Non-current liabilities	非流動負債			
Obligations under finance leases	須於一年後償還之財務			
due after one year	租約債務	21	1.4	4.3
Bank loans due after one year	須於一年後償還之銀行貸款	23	_	78.5
Deferred tax liabilities	遞延税項負債	15	17.7	17.9
			19.1	100.7
Net assets	資產淨值		998.3	1,054.6

At March 31, 2009 於二零零九年三月三十一日

		NOTES 附註	2009 HK\$′M 港幣百萬元	2008 HK\$'M 港幣百萬元
Capital and reserves Share capital Reserves	股本及儲備 股本 儲備	24	250.2 497.1	250.2 543.5
Equity attributable to equity holders of the Company Minority interests	本公司股權持有人所佔 之權益 少數股東權益		747.3 251.0	793.7 260.9
Total equity	權益總額		998.3	1,054.6

The consolidated financial statements on pages 55 to 123 were approved and authorised for issue by the Board of Directors on July 7, 2009 and are signed on its behalf by:

第55頁至第123頁之綜合財務報表已於二零零九年七月七日獲董事會批准及授權發行,並由下列人士代表簽署:

Raymond Chan, JP 陳煒文,太平紳士

harlynn

Chairman and Chief Executive Officer 主席兼行政總裁 Chan Pau Shiu Yeng, Shirley

陳鮑雪瑩

Melle

Executive Director 執行董事

Consolidated Statement of Changes in Equity 綜合權益變動表

For the year ended March 31, 2009 截至二零零九年三月三十一日止年度

Attributable to equity holders of the Company 本公司股權持有人所佔

				a	t' Ch								
		41	a 1	Properties	Share	- 1.7							
		Share capital					revaluation	•	Translation	Revenue		Minority	
			premium	reserve	reserve	reserve	reserve	Total	interests	Total			
				物業		貨幣			少數				
		股本	股份溢價	重估儲備	購股權儲備	換算儲備	利潤儲備	總額	股東權益	總額			
		HK\$'M	HK\$'M	HK\$'M	HK\$'M	HK\$'M	HK\$'M	HK\$'M	HK\$'M	HK\$'M			
		港幣百萬元	港幣百萬元	港幣百萬元	港幣百萬元	港幣百萬元	港幣百萬元	港幣百萬元	港幣百萬元	港幣百萬元			
At April 1, 2007	於二零零七年四月一日	250.2	151.6	27.9	2.9	(5.9)	356.8	783.5	264.8	1,048.3			
Exchange differences arising from	於權益直接確認之換算												
translation of foreign operations	海外業務財務報表												
recognised directly in equity	所產生之匯兑差額	_	_	_	_	(7.7)	_	(7.7)	0.6	(7.1)			
Profit for the year	本年度溢利	-	-	-	-		17.5	17.5	3.7	21.2			
Total recognised income and	本年度已確認收支總額												
expense for the year	, , , , , = , , , , , , , , , , , , , ,	-	-	-	-	(7.7)	17.5	9.8	4.3	14.1			
Dividends paid to minority interests	支付予少數股東權益之股息	_	-	_	_	_	_	-	(8.2)	(8.2)			
Recognition of equity-settled share	確認以權益支付並以股份								, ,	, ,			
based payments	為基準之付款	-	-	-	0.4	-	-	0.4	-	0.4			
At March 31, 2008 and April 1, 2008	於二零零八年三月三十一日												
	及二零零八年四月一日	250.2	151.6	27.9	3.3	(13.6)	374.3	793.7	260.9	1,054.6			
Exchange differences arising from	於權益直接確認之換算												
translation of foreign operations	海外業務財務報表												
recognised directly in equity	所產生之匯兑差額	_	_	_	-	(71.6)	_	(71.6)	(0.9)	(72.5)			
Profit for the year	本年度溢利	-	-	-	-		24.6	24.6	6.7	31.3			
Total recognised income and	本年度已確認收支總額												
expense for the year		-	-	-	-	(71.6)	24.6	(47.0)	5.8	(41.2)			
Dividends paid to minority interests	支付予少數股東權益之股息	_	_	_	_	_	_	_	(1.8)	(1.8)			
Recognition of equity-settled share	確認以權益支付並以股份												
based payments	為基準之付款	_	_	_	0.6	_	_	0.6	_	0.6			
Lapse of share options	失效之購股權	_	_	_	(1.8)	_	1.8	_	_	_			
Acquisition of additional interest in	增持附屬公司												
a subsidiary	之股份	-	-	-	-	-	-	-	(13.9)	(13.9)			
At March 31, 2009	於二零零九年三月三十一日	250.2	151.6	27.9	2.1	(85.2)				998.3			

Consolidated Cash Flow Statement 綜合現金流轉報表

For the year ended March 31, 2009 截至二零零九年三月三十一日止年度

Cash flows from operating activities	62.7 (6.3) 24.0 0.4 53.0
Adjustments for: 調整: Interest income 利息收入 (8.3) Interest expenses 利息支出 15.8 Share-based payment expenses 以股份為基準之付款的開支 0.6 Depreciation and amortisation of 物業、機器及設備之折舊 property, plant and equipment 及攤銷 55.1 Discounts on acquisition of 增持附屬公司股份	(6.3) 24.0 0.4
Interest income 利息收入 (8.3) Interest expenses 利息支出 15.8 Share-based payment expenses 以股份為基準之付款的開支 0.6 Depreciation and amortisation of 物業、機器及設備之折舊 property, plant and equipment 及攤銷 55.1 Discounts on acquisition of 增持附屬公司股份	24.0
Interest expenses 利息支出 15.8 Share-based payment expenses 以股份為基準之付款的開支 0.6 Depreciation and amortisation of 物業、機器及設備之折舊 property, plant and equipment 及攤銷 55.1 Discounts on acquisition of 增持附屬公司股份	24.0
Share-based payment expenses 以股份為基準之付款的開支 0.6 Depreciation and amortisation of 物業、機器及設備之折舊 property, plant and equipment 及攤銷 55.1 Discounts on acquisition of 增持附屬公司股份	0.4
Depreciation and amortisation of 物業、機器及設備之折舊 property, plant and equipment 及攤銷 55.1 Discounts on acquisition of 增持附屬公司股份	
property, plant and equipment 及攤銷 55.1 Discounts on acquisition of 增持附屬公司股份	53.0
Discounts on acquisition of 增持附屬公司股份	53.0
additional interest in a subsidiary 之折扣 (9.9)	42.5
Amortisation of intangible assets 攤銷無形資產 33.4 Loss on disposal of property, 出售物業、機器及設備	43.5
Loss on disposal of property, 出售物業、機器及設備 plant and equipment 之虧損 5.7	5.1
Impairment losses (reversal of) impairment 應收賬款之減值虧損(撥回)	5.1
losses on trade receivables 1.0	(0.1)
Loss (gain) arising from changes	(0.1)
in fair value of forward liabilities 虧損(收益) 4.2	(3.0)
Write down of inventories	39.9
Effect of foreign exchange rate 各公司間往來賬項結餘之	33.3
changes on inter-company balances	(55.7)
Operating cash flows before 營運資金變動前之經營現金流轉	
	163.5
Decrease in inventories 存貨減少 0.3	43.3
Decrease (increase) in trade and 應收賬款及其他應收款項減少(增加)	
other receivables 61.6	(15.5)
Increase in tax reserve certificate	_
Decrease in assets held for sale 持作出售資產減少 ————————————————————————————————————	5.2
Decrease in trade and other payables 應付賬款及其他應付款項減少 (85.8)	(38.2)
(Decrease) increase in bills payables 應付票據(減少)增加 (6.2)	2.5
1	160.8
Taxation paid 已繳納稅項 (7.6)	(13.2)
Taxation refunded 已退還稅項 — — — — — — — — — — — — — — — — — — —	0.7
Net cash from operating activities	148.3
Investing activities 4几次江科	
Investing activities 投資活動	(42.5)
Purchase of property, plant and equipment 添置物業、機器及設備 (30.0)	(42.5)
Product development costs paid 已付產品開發成本 (33.4)	(37.8)
	156.0
Interest received 已收利息 8.3 Proceeds from disposal of property, 出售物業、機器及設備所得款項	6.3
plant and equipment 山台初来、機品及設備所得承項 1.5	2.3
Patents and trademarks paid 已付專利及商標 (0.7)	2.5
Acquisition of additional interest 增持附屬公司之	
in a subsidiary 股份 (4.0)	_
Net cash from investing activities 投資活動所得現金淨額 58.7	84.3

Consolidated Cash Flow Statement 綜合現金流轉報表

For the year ended March 31, 2009 截至二零零九年三月三十一日止年度

		2009 HK\$'M 港幣百萬元	2008 HK\$'M 港幣百萬元
Financing activities	融資活動		
Repayment of bank loans	償還銀行貸款	(508.3)	(427.8)
Interest paid	已付利息	(15.8)	(24.0)
Dividends paid to minority shareholders	向附屬公司少數股東派付股息	, ,	,
of subsidiaries		(1.8)	(8.2)
Repayment of obligations under	償還財務租約債務		
finance leases		(3.3)	(1.4)
Bank loans raised	新籌得銀行貸款	470.1	465.2
Net cash (used in) from financing activities	融資活動(所耗)所得現金淨額	(59.1)	3.8
Net increase in cash and	現金及等同現金項目之增加		
cash equivalents	海額 「新額」	114.6	236.4
Cash and cash equivalents	年初之現金及等同現金項目	114.0	230.4
at beginning of the year	十 // 之	509.1	264 7
Effect of foreign exchange rate changes	匯率變動之影響	(9.9)	8.0
Cash and cash equivalents at end of the year	年終之現金及等同現金項目	613.8	509.1
Casif and Casif equivalents at end of the year	十於之况並及守问况並項目	013.0	309.1
Analysis of the balances of cash and	現金及等同現金項目		
cash equivalents	結餘分析		
Bank balances and cash	銀行結餘及現金	632.4	521.7
Bank overdrafts	銀行透支	(18.6)	(12.6)
		613.8	509.1

Notes to the Consolidated Financial Statements 綜合財務報表附註

For the year ended March 31, 2009 截至二零零九年三月三十一日止年度

1. GENERAL

The Company is incorporated in Bermuda as an exempted company with limited liability. The shares of the Company are listed on The Stock Exchange of Hong Kong Limited (the "Stock Exchange"). The addresses of the registered office and principal place of business of the Company are disclosed in the Corporate Information to the annual report.

The Company acts as an investment holding company while its subsidiaries are engaged in the design, development, manufacture, sales and marketing of various consumer electronic products.

The consolidated financial statements are presented in Hong Kong dollars which is the same as the functional currency of the Company.

APPLICATION OF NEW AND REVISED HONG KONG FINANCIAL REPORTING STANDARDS ("HKFRSs")

In the current year, the Group has applied the following amendments and interpretations ("new HKFRSs") issued by the Hong Kong Institute of Certified Public Accountants (the "HKICPA"), which are or have become effective.

HKAS 39 & HKFRS 7 Reclassification of financial assets (Amendments)

HK(IFRIC) – INT 12 Service concession arrangements

HK(IFRIC) – INT 14 HKAS 19 – The limit on a defined benefit asset, minimum funding requirements

and their interaction

The adoption of the new HKFRSs had no material effect on how the results and financial position for the current or prior accounting periods have been prepared and presented. Accordingly, no prior period adjustment has been required.

1. 一般事項

本公司乃於百慕達註冊成立之獲豁免有限公司,其股份在香港聯合交易所有限公司(「聯交所」)上市。本公司註冊辦事處及主要營業地點之地址於年報之公司資料內披露。

本公司乃一間投資控股公司。各附屬公司之主 要業務為設計、開發、製造、銷售及推廣多種 電子消費產品。

綜合財務報表以本公司之功能貨幣 - 港幣呈 列。

2. 應用新訂及經修訂之香港財務報告準則

於本年度,本集團採用下列由香港會計師公 會頒佈之修訂本及詮釋(「新香港財務報告準 則」),此等準則現正或經已生效。

香港會計準則第39號及財務資產之重新分類

香港財務報告準則 第7號(修訂本)

香港(國際財務報告 服務專營權安排

詮釋委員會) ─ 詮釋第12號

香港(國際財務報告 香港會計準則第19號 詮釋委員會) 一 界定利益資產的 一 詮釋第14號 限額、最低資本規定 及其相互間的關係

採納新香港財務報告準則對如何編製及呈報本會計期間或過往會計期間之業績及財務狀況並 無重大影響,因此,毋須作出過往期間調整。 For the year ended March 31, 2009 截至二零零九年三月三十一日止年度

APPLICATION OF NEW OR REVISED HONG KONG FINANCIAL REPORTING STANDARDS ("HKFRSs") (continued)

The Group has not early applied the following new and revised standards, amendments or interpretations that have been issued but are not yet effective.

HKFRSs (Amendments)	Improvements to HKFRSs ¹	香港財務報告準則(修訂本)	香港財務報告準則之改進1
HKFRSs (Amendments)	Improvements to HKFRSs 2009 ²	香港財務報告準則(修訂本)	香港財務報告準則之 改進二零零九 ²
HKAS 1 (Revised)	Presentation of financial statements ³	香港會計準則第1號(經修訂)	財務報表之呈列³
HKAS 23 (Revised)	Borrowing costs ³	香港會計準則第23號(經修訂)	借貸成本3
HKAS 27 (Revised)	Consolidated and separate financial statements ⁴	香港會計準則第27號(經修訂)	綜合及獨立財務報表4
HKAS 32 & 1 (Amendments)	Puttable financial instruments and obligations arising on liquidation ³	香港會計準則第32號及 第1號(修訂本)	可沽出金融工具及於清盤 時產生之責任 ³
HKAS 39 (Amendment)	Eligible hedged items ⁴	香港會計準則第39號(修訂本)	合資格對沖項目4
HKFRS 1 & HKAS 27 (Amendments)	Cost of an investment in a subsidiary, jointly controlled entity or associate ³	香港財務報告準則第1號及 香港會計準則第27號(修訂本)	附屬公司、共同控制實體 或聯營公司的投資成本 ³
HKFRS 2 (Amendment)	Vesting conditions and cancellations ³	香港財務報告準則第2號(修訂本)	歸屬條件及註銷3
HKFRS 3 (Revised)	Business combinations ⁴	香港財務報告準則第3號(經修訂)	業務合併4
HKFRS 7 (Amendment)	Improving disclosures about financial instruments ³	香港財務報告準則第7號 (修訂本)	改善有關金融工具 之披露 ³
HKFRS 8	Operating segments ³	香港財務報告準則第8號	經營分部3
HK(IFRIC) – INT 9 & HKAS 39 (Amendments)	Embedded derivatives ⁵	香港(國際財務報告詮釋 委員會) — 詮釋第9號及 香港會計準則第39號(修訂本)	內含衍生工具5
HK(IFRIC) – INT 13	Customer loyalty programmes ⁶	香港(國際財務報告詮釋 委員會) — 詮釋第13號	客戶忠誠計劃6
HK(IFRIC) – INT 15	Agreements for the construction of real estate ³	香港(國際財務報告詮釋 委員會) — 詮釋第15號	房地產建造協議³
HK(IFRIC) – INT 16	Hedges of a net investment in a foreign operation ⁷	香港(國際財務報告詮釋 委員會) — 詮釋第16號	海外業務投資淨額對沖7
HK(IFRIC) – INT 17	Distributions of non-cash assets to owners ⁴	香港(國際財務報告詮釋 委員會) — 詮釋第17號	向擁有人分派非現金資產4
HK(IFRIC) – INT 18	Transfers of assets from customers ⁸	香港(國際財務報告詮釋 委員會) — 詮釋第18號	從客戶轉讓資產8

2. 應用新訂及經修訂之香港財務報告準則(續)

新及經修訂準則、修訂本及詮釋。

本集團並無提早應用下列已頒佈但尚未生效之

APPLICATION OF NEW OR REVISED HONG KONG FINANCIAL REPORTING STANDARDS ("HKFRSs") (continued)

- ¹ Effective for annual periods beginning on or after January 1, 2009 except the amendments to HKFRS 5, effective for annual periods beginning on or after July 1, 2009.
- Effective for annual periods beginning on or after January 1, 2009, July 1, 2009 and January 1, 2010, as appropriate.
- Effective for annual periods beginning on or after January 1, 2009
- Effective for annual periods beginning on or after July 1, 2009
- ⁵ Effective for annual periods ending on or after June 30, 2009.
- Effective for annual periods beginning on or after July 1, 2008
- Effective for annual periods beginning on or after October 1, 2008.
- ⁸ Effective for transfers on or after July 1, 2009.

The application of HKFRS 3 (Revised) may affect the Group's accounting for business combination for which the acquisition date is on or after April 1, 2010. HKAS 27 (Revised) will affect the accounting treatment for changes in the Group's ownership interest in a subsidiary that do not result in a loss of control which will be accounted for as equity transactions. The directors of the Company anticipate that the application of the other new and revised standards, amendments or interpretations will have no material impact on the results and the financial position of the Group.

3. SIGNIFICANT ACCOUNTING POLICIES

The consolidated financial statements have been prepared in accordance with Hong Kong Financial Reporting Standards issued by the HKICPA. In addition, the consolidated financial statements include applicable disclosures required by the Rules Governing the Listing of Securities on the Stock Exchange and by the Hong Kong Companies Ordinance.

The consolidated financial statements have been prepared on the historical cost basis except for certain properties and financial instruments, which are measured at revalued amount or fair values, as appropriate and explained in the accounting policies set out below.

2. 應用新訂及經修訂之香港財務報告準則(續)

- 於二零零九年一月一日或之後開始之年度期間 生效,除香港財務報告準則第5號之修訂本外, 其於二零零九年七月一日或之後開始之年度期間生效
- 於二零零九年一月一日、二零零九年七月一日 及二零一零年一月一日(倘適用)或之後開始之 年度期間生效
- 3 於二零零九年一月一日或之後開始之年度期間 生效
- 4 於二零零九年七月一日或之後開始之年度期間 中效
- 5 截至二零零九年六月三十日或以後止之年度期 間生效
- 6 於二零零八年七月一日或之後開始之年度期間 牛效
- 7 於二零零八年十月一日或之後開始之年度期間 生效
- 8 於二零零九年七月一日或之後之轉讓有效

因採納香港財務報告準則第3號(經修訂),本 集團對收購日期為二零一零年四月一日當天或 以後之業務合併之入賬方式可能受影響。香港 會計準則第27號(經修訂)將影響本集團於附屬 公司的擁有權變動的會計處理,而該變動並不 會導致失去控制權而須作權益交易處理。本公 司董事預期,採用此等新訂及經修訂準則、修 訂本或詮釋將不會對本集團之業績及財務狀況 構成重大影響。

3. 主要會計政策

綜合財務報表乃根據香港會計師公會頒佈之香港財務報告準則編製。此外,綜合財務報表包括根據聯交所證券上市規則及香港公司條例規定披露之適用資料。

綜合財務報表乃按歷史成本基準編製,惟若干物業及財務工具按重估金額或公平價值(如適用)衡量,詳見下文所載之會計政策。

For the year ended March 31, 2009 截至二零零九年三月三十一日止年度

3. SIGNIFICANT ACCOUNTING POLICIES (continued) Basis of consolidation

The consolidated financial statements incorporate the financial statements of the Company and entities controlled by the Company ("its subsidiaries") made up to March 31 each year. Control is achieved where the Company has the power to govern the financial and operating policies of an entity so as to obtain benefits from its activities.

The results of subsidiaries acquired or disposed of during the year are included in the consolidated income statement from the effective date of acquisition or up to the effective date of disposal, as appropriate.

Where necessary, adjustments are made to the financial statements of subsidiaries to bring their accounting policies into line with those used by other members of the Group.

All intra-group transactions and balances within the Group are eliminated on consolidation.

Acquisition of additional interests of subsidiaries that do not result in a change in control do not fall within the definition of business combination under HKFRS 3. A discount on acquisition arising on an acquisition of additional interest in a subsidiary represents the excess of the Group's interest in the net carrying amount of an acquiree's identifiable assets and liabilities over the cost of the acquisition. Discount on acquisition is recognised immediately in profit or loss.

Minority interests in the net assets of consolidated subsidiaries are presented separately from the Group's equity therein. Minority interests in the net assets consist of the amount of those interests at the date of the original business combination and the minority's share of changes in equity since the date of the combination. Losses applicable to the minority in excess of the minority's interest in the subsidiary's equity are allocated against the interests of the Group except to the extent that the minority has a binding obligation and is able to make an additional investment to cover the losses.

3. 主要會計政策(續)

綜合基準

綜合財務報表包括本公司及其控制之實體(「其附屬公司」)截至每年三月三十一日止之財務報表。倘本公司有權監管實體之財務及營運政策,藉此從其業務中得益,則對其取得控制權。

年內所收購或出售附屬公司之業績,已在適當情況下分別自收購生效日期起或至出售生效日期止計入綜合收益表。

附屬公司之財務報表會於有需要情況下作出調整,致使其會計政策與本集團其他成員公司所採用者一致。

所有本集團內各公司相互間之重要交易及結餘 均於綜合賬目時對銷。

增持附屬公司之股份而並不導致控制權改變不會根據香港財務報告準則第3號歸納為業務合併。增持附屬公司股份之折扣,乃指本集團應佔有關附屬公司之可識別資產及負債淨額超逾收購成本之差額。增持附屬公司股份之折扣直接於收益表反映。

少數股東權益於綜合入賬附屬公司所佔之資產淨值,與本集團於當中之權益分開呈列。少數股東權益所佔之資產淨值包括該等權益於原業務合併日期之金額,以及由合併日期起計,少數股東應佔之權益變動。少數股東權益之虧損超出少數股東權益於附屬公司權益之差額,與本集團權益抵銷,惟具有約束責任且能夠作出額外投資以彌補虧損之少數股東權益除外。

3. SIGNIFICANT ACCOUNTING POLICIES (continued) Business combinations

The acquisition of businesses is accounted for using the purchase method. The cost of the acquisition is measured at the aggregate of the fair values, at the date of exchange, of assets given, liabilities incurred or assumed, and equity instruments issued by the Group in exchange for control of the acquiree, plus any costs directly attributable to the business combination. The acquiree's identifiable assets, liabilities and contingent liabilities that meet the conditions for recognition under HKFRS 3 "Business Combinations" are recognised at their fair values at the acquisition date.

Goodwill arising on acquisition is recognised as an asset and initially measured at cost, being the excess of the cost of the business combination over the Group's interest in the net fair value of the identifiable assets, liabilities and contingent liabilities recognised. If, after reassessment, the Group's interest in the net fair value of the acquiree's identifiable assets, liabilities and contingent liabilities exceeds the cost of the business combination, the excess is recognised immediately in consolidated income statement.

The interest of minority shareholders in the acquiree is initially measured at the minority's proportion of the net fair value of the assets, liabilities and contingent liabilities recognised.

Goodwill

Goodwill arising on acquisitions prior to January 1, 2005

Goodwill arising on an acquisition of net assets and operations of another entity for which the agreement date is before April 1, 2005 represents the excess of the cost of acquisition over the Group's interest in the fair value of the identifiable assets and liabilities of the relevant business at the date of acquisition.

For previously capitalised goodwill arising on acquisitions after April 1, 2001, the Group has discontinued amortisation from April 1, 2005 onwards, and such goodwill is tested for impairment annually, and whenever there is an indication that the cash generating unit to which the goodwill relates may be impaired (see the accounting policy below).

3. 主要會計政策(續)

業務合併

收購業務採用收購法入賬。收購成本按於交換 日期本集團就換取被收購公司控制權所付出之 資產、所產生或承擔之負債以及所發行之股本 工具的公平價值總額,加上業務合併任何直接 應佔成本計算。被收購公司之可識別資產、負 債及或然負債若能符合香港財務報告準則第3 號「業務合併」之入賬條件,則會於收購日期按 公平價值確認。

因收購而產生的商譽,指業務合併成本超逾本 集團已確認可識別資產、負債及或然負債公平 價值淨額的差額,乃確認為資產並於首次按成 本計量。倘經重新評估後,本集團應佔被收購 者的可識別資產、負債及或然負債的公平價值 淨額的權益超逾業務合併成本,則超逾差額即 時列入綜合收益表。

被收購者的少數股東權益於最初時會按少數股 東所佔的已確認資產、負債及或然負債的公平 價值淨額比例計量。

商譽

因二零零五年四月一日之前的收購所產生之 商譽

因收購另一間公司之淨資產及業務(協議日期 為二零零五年四月一日以前)而產生之商譽, 乃指收購成本超逾本集團於收購當日應佔有關 附屬公司之可識別資產及負債公平價值之權益 的差額。

對於因二零零一年四月一日之後的收購所產生並已撥充資本之商譽,本集團自二零零五年四月一日起不再繼續攤銷,而有關商譽會每年及凡有跡象顯示商譽有關之創現單位可能出現減值時進行減值測試(見下文會計政策)。

For the year ended March 31, 2009 截至二零零九年三月三十一日止年度

3. SIGNIFICANT ACCOUNTING POLICIES (continued) Goodwill (continued)

Goodwill arising on acquisitions on or after January 1, 2005

Goodwill arising on an acquisition of a business for which the agreement date is on or after April 1, 2005 represents the excess of the cost of acquisition over the Group's interest in the fair value of the identifiable assets, liabilities and contingent liabilities of the relevant business at the date of acquisition. Such goodwill is carried at cost less any accumulated impairment losses.

Capitalised goodwill arising on an acquisition of a business is presented separately in the consolidated balance sheet.

For the purposes of impairment testing, goodwill arising from an acquisition is allocated to each of the relevant cash-generating units, or groups of cash-generating units, that are expected to benefit from the synergies of the acquisition. A cash-generating unit to which goodwill has been allocated is tested for impairment annually, and whenever there is an indication that the unit may be impaired. For goodwill arising on an acquisition in a financial year, the cash-generating unit to which goodwill has been allocated is tested for impairment before the end of that financial year. When the recoverable amount of the cash-generating unit is less than the carrying amount of the unit, the impairment loss is allocated to reduce the carrying amount of any goodwill allocated to the unit first, and then to the other assets of the unit pro rata on the basis of the carrying amount of each asset in the unit. Any impairment loss for goodwill is recognised directly in the consolidated income statement. An impairment loss for goodwill is not reversed in subsequent periods.

On subsequent disposal of the relevant cash-generating unit, the attributable amount of goodwill capitalised is included in the determination of the amount of profit or loss on disposal.

Revenue recognition

Revenue is measured at fair value of the consideration received or receivable and represents amounts receivable for goods sold in the normal course of business, net of discounts and sales related taxes.

Sales of goods are recognised when goods are delivered and title has passed.

Sales of moulds are recognised when the moulds are delivered and title has passed.

3. 主要會計政策(續)

商譽(續)

因二零零五年四月一日或之後的收購所產生之 商譽

因收購業務(協議日期為二零零五年四月一日或之後)而產生之商譽,乃指收購成本超逾本集團於收購當日應佔有關業務之可識別資產、負債及或然負債公平價值之權益的差額。有關商譽按成本值減任何累積減值虧損列賬。

因收購業務而產生並已撥充資本之商譽乃於綜合資產負債表分開呈列。

其後出售相關創現單位時,則被資本化之商譽 的應佔金額計入出售之損益。

收入確認

收入以日常業務過程中銷售貨品及提供服務之 已收或應收代價之公平價值,並扣除折扣及銷 售有關稅項計算。

銷售貨品之收入在貨品送達目的地及擁有權移交後確認入賬。

模具建造收入在提供建造服務時確認入賬。

3. SIGNIFICANT ACCOUNTING POLICIES (continued) Revenue recognition (continued)

Interest income from a financial asset is accrued on a time basis, by reference to the principal outstanding and at the effective interest rate applicable, which is the rate that exactly discounts the estimated future cash receipts through the expected life of the financial asset to that asset's net carrying amount.

Property, plant and equipment

Property, plant and equipment, other than construction in progress, are stated at cost or revalued amount less subsequent accumulated depreciation and accumulated impairment losses.

Advantage has been taken of the transitional relief provided by paragraph 80A of HKAS 16 "Property, plant and equipment" from the requirement to make regular revaluations of the Group's land and buildings which had been carried at revalued amounts prior to September 30, 1995, and accordingly no further revaluation of land and buildings is carried out. Prior to September 30, 1995, the revaluation increase arising on the revaluation of these assets was credited to the properties revaluation reserve. Any future decreases in value of these assets will be dealt with as an expense to the extent that they exceed the balance, if any, on the properties revaluation reserve relating to a previous revaluation of the same asset. On the subsequent sale or retirement of a revalued asset, the corresponding revaluation surplus is transferred to revenue reserve.

The cost of freehold land is not amortised while the cost or revalued amount of leasehold land and building (where the lease payments cannot be allocated reliably between the land and building elements) is depreciated over 25 years or where shorter, the term of the relevant lease.

The cost or revalued amount of buildings is depreciated over 25 years using the straight line method.

Construction in progress is stated at cost less accumulated impairment losses which includes all development expenditure and other direct costs attributable to such projects. It is not depreciated until completion of construction and the asset is in the manner of intended use. Costs of completed construction works are transferred to the appropriate categories of property, plant and equipment. Depreciation of these assets, on the same basis as other property assets, commences when the assets are ready for their intended use.

3. 主要會計政策(續)

收入確認(續)

財務資產之利息收入乃按時間基準,並參照未 償還本金額及按所適用之實際利率孽生,而實 際利率是指將財務資產於預期可用年期內可取 得之估計日後現金收益,準確貼現至該資產賬 面淨值之比率。

物業、機器及設備

除在建工程外,物業、機器及設備乃按成本值 或公平價值減除其後累積折舊及攤銷以及累積 減值虧損列賬。

永久業權土地之成本值並無攤銷,而租約土地 及樓宇之成本值或公平價值(倘租約付款不能 可靠地分為土地及樓宇部份)則以二十五年或 剩餘租約年期(如屬較短)按直線法攤銷。

樓宇之成本值或公平價值以二十五年期按直線 法折舊。

在建工程以成本值減累計減值列賬,包括一切 開發費用及該項目相關之其他直接成本。在建 工程於建築竣工及資產可作擬定用途前不予折 舊。建築竣工後之工程成本將轉撥至適當之物 業、機器及設備分類。如同其他物業資產,在 建工程之折舊將於該資產準備使用時開始。 For the year ended March 31, 2009 截至二零零九年三月三十一日止年度

3. SIGNIFICANT ACCOUNTING POLICIES (continued) Property, plant and equipment (continued)

Depreciation is provided to write off the cost of other property, plant and equipment, over their estimated useful lives, using the straight line method, at the following rates per annum:

Furniture, fixtures and equipment 10% - 25%Motor vehicles 10% - 20%Plant and machinery 10% - 50%

The estimated useful lives and depreciation method are reviewed at each year end, with the effect of any changes in estimate accounted for on a prospective basis.

Assets held under finance leases are depreciated over their expected useful lives on the same basis as owned assets or, where shorter, the term of the relevant lease.

An item of property, plant and equipment is derecognised upon disposal or when no future economic benefits are expected to arise from the continued use of the asset. Any gain or loss arising on derecognition of the asset (calculated as the difference between the net disposal proceeds and the carrying amount of the item) is included in the consolidated income statement in the year in which the item is derecognised.

Borrowing costs

All borrowing costs are recognised in profit or loss in the period in which they are incurred.

Product development costs

Expenditure on research activities is recognised as an expense in the period in which it is incurred.

An internally-generated asset arising from product development expenditure is recognised only if it is anticipated that the development costs incurred on a clearly-defined project will be recovered through future commercial activity. The resultant asset is amortised on a straight line basis over its estimated useful life, and carried at cost less subsequent accumulated amortisation and any accumulated impairment losses.

Where no internally-generated intangible asset can be recognised, product development expenditure is recognised as an expense in the period in which it is incurred.

3. 主要會計政策(續)

物業、機器及設備(續)

其他物業、機器及設備均以直線法,按估計可 用年期計提折舊撥備,以攤銷成本,每年之折 舊率如下:

傢俬、裝置及設備10% - 25%汽車10% - 20%廠房設備及機器10% - 50%

估計可用年期及折舊方法於每年年終時檢討, 估計變動之影響按預先計提之基準入賬。

根據財務租約所持資產於預計可用年期內按自 置資產相同基準或租約年期(如屬較短)折舊。

物業、機器及設備之項目於出售時或當預期持續使用該資產不再帶來未來經濟利益時取消確認。因資產取消確認產生之任何收益或虧損(按出售所得款項淨額與項目賬面值之差額計算)乃於項目取消確認之年度內列入綜合收益表。

借貸成本

所有借貸成本於產生期間在損益確認。

產品開發成本

研究活動費用乃於產生期間確認為開支。

若內部資產是產生自產品開發開支,只有在預期已清楚界定項目之開發成本將可透過日後商業活動收回之情況下方會予以確認。據此而確認之資產乃按估計可用年期以直線法攤銷,並按成本值扣除其後累積攤銷及任何累積減值虧損後列賬。

倘並無確認內部產生之無形資產,則產品開發 費用將於產生期間確認為開支。

3. SIGNIFICANT ACCOUNTING POLICIES (continued) Patents and trademarks

Patents and trademarks are stated at cost less subsequent accumulated amortisation and any accumulated impairment loss. Amortisation is calculated on a straight line basis over its estimated useful economic life.

Impairment (other than goodwill)

At each balance sheet date, the Group reviews the carrying amounts of its assets to determine whether there is any indication that those assets have suffered an impairment loss. If the recoverable amount of an asset is estimated to be less than its carrying amount, the carrying amount of the asset is reduced to its recoverable amount. An impairment loss is recognised as an expense immediately, unless the relevant asset is carried at a revalued amount under another standard, in which case the impairment loss is treated as a revaluation decrease under that standard.

Where an impairment loss subsequently reverses, the carrying amount of the asset is increased to the revised estimate of its recoverable amount, but so that the increased carrying amount does not exceed the carrying amount that would have been determined had no impairment loss been recognised for the asset in prior years. A reversal of an impairment loss is recognised as income immediately, unless the relevant asset is carried at a revalued amount under another standard, in which case the reversal of the impairment loss is treated as a revaluation increase under that other standard.

Inventories

Inventories are stated at the lower of cost and net realisable value. Cost is calculated using the weighted average method.

Retirement benefit costs

Companies within the Group, which were established in the People's Republic of China (the "PRC"), contribute to a defined contribution retirement scheme established by the relevant local municipal government who undertakes the retirement benefit obligations of all existing and future retired employees employed by the Group. Contributions to the schemes are charged as an expense when employees have rendered service entitling them to the contributions.

3. 主要會計政策(續)

專利及商標

專利及商標乃按成本值減其後累積攤銷及任何 累積減值虧損列值。攤銷乃按估計可使用經濟 年期以直線法計算。

減值(不包括商譽)

於各結算日,本集團均會審閱其資產之賬面值,以確認是否有跡象顯示該等資產出現減值虧損。倘某項資產之可回收金額估計低於其賬面值,則該項資產之賬面值須減低至可回收金額。減值虧損即時確認為開支,惟若有關資產乃根據另一項準則按重估數額入賬,則有關減值虧損將根據該項準則以重估減值處理。

倘某項減值虧損其後撥回,則該項資產之賬面 值須增至其可回收金額之經修訂估計數額,惟 增加後之賬面值不得超過以往年度資產若無減 值虧損確認而原應釐定之賬面值。減值虧損撥 回即時確認為收入,惟若有關資產乃根據另一 項準則按重估數額入賬,則有關減值虧損撥回 將根據該項準則以重估增值處理。

存貨

存貨乃根據成本值或可變現淨值兩者之較低者 入賬。成本值採用加權平均法計算。

退休保障費用

本集團內在中國成立的公司向一個由當地有關 市政府設立的定額供款退休計劃作出供款。當 地市政府承諾對本集團所有現時及將來退休員 工的退休福利作出承擔。對該計劃作出的供款 在僱員因提供服務致使其可享有供款時支銷。 For the year ended March 31, 2009 截至二零零九年三月三十一日止年度

3. SIGNIFICANT ACCOUNTING POLICIES (continued) Retirement benefit costs (continued)

Companies within the Group, which were incorporated in Hong Kong, operate a defined contribution scheme for employees in Hong Kong. Contributions to this scheme are calculated based on certain percentage of the employee's monthly salary. The assets of this scheme are held separately from the Group in an independently administered fund. Contributions to this scheme are charged as an expense when employees have rendered service entitling them to the contributions.

Taxation

Income tax expense represents the sum of the tax currently payable and deferred tax.

The tax currently payable is based on taxable profit for the year. Taxable profit differs from profit as reported in the consolidated income statement because it excludes items of income or expense that are taxable or deductible in other years and it further excludes income statement items that are never taxable or deductible. The Group's liability for current tax is calculated using tax rates that have been enacted or substantively enacted by the balance sheet date.

Deferred tax is recognised on differences between the carrying amounts of assets and liabilities in the consolidated financial statements and the corresponding tax bases used in the computation of taxable profit, and is accounted for using the balance sheet liability method. Deferred tax liabilities are generally recognised for all taxable temporary differences and deferred tax assets are recognised to the extent that it is probable that taxable profits will be available against which deductible temporary differences can be utilised. Such assets and liabilities are not recognised if the temporary difference arises from goodwill or from the initial recognition (other than in a business combination) of other assets and liabilities in a transaction that affects neither the taxable profit nor the accounting profit.

Deferred tax liabilities are recognised for taxable temporary difference arising on investments in subsidiaries, except where the Group is able to control the reversal of the temporary difference and it is probable that the temporary difference will not reverse in the foreseeable future.

The carrying amount of deferred tax assets is reviewed at each balance sheet date and reduced to the extent that it is no longer probable that sufficient taxable profits will be available to allow all or part of the asset to be recovered.

3. 主要會計政策(續)

退休保障費用(續)

本集團在香港註冊成立的附屬公司實施一項定 額供款計劃。供款計劃下之供款乃按僱員有關 月薪之若干百分比計算。該計劃之資產與附屬 公司資產分開,並由獨立管理之基金持有。對 該計劃作出之供款在僱員因提供服務致使其可 享有供款時支銷。

税項

入息税開支指現行應繳税項及遞延税項之總 和。

現行應繳税項乃按本年度應課税溢利計算。應 課税溢利與綜合收益表中所報溢利不同,乃由 於前者不包括其他年度之應課税或可扣稅的收 入或開支,並且不包括毋須課税或不能扣稅之 收益表項目。本集團之即期税項負債乃採用於 結算日已實施或實際上已實施之稅率計算。

遞延税項乃按綜合財務報表內資產及負債賬面值與計算應課税溢利所用相應稅基之差額而確認,以資產負債表負債法列賬。遞延稅項負負债表負債法列賬。遞延稅項負稅可般會就所有應課稅暫時差額確認,而遞延稅項資產乃於可能出現應課稅溢利而可用以抵銷可扣減暫時差額時確認。倘暫時差額因商的內方。 或自不影響應課稅溢利或會計溢利之交易的有企資產及負債之初步確認(業務合併除外)而產生,則不會確認該等資產及負債。

遞延税項負債就附屬公司之權益投資所產生之 應課税暫時差額確認入賬,惟本集團可控制暫 時差額之撥回而暫時差額不大可能於可預見將 來撥回則除外。

遞延税項資產之賬面值於各個結算日檢討,並 於可能不再有足夠應課税溢利恢復該項資產全 部或部分之情況作出調減。

3. SIGNIFICANT ACCOUNTING POLICIES (continued) Taxation (continued)

Deferred tax is calculated at the tax rates that are expected to apply in the period when the liability is settled or the asset is realised. Deferred tax is charged or credited to the consolidated income statement, except when it relates to items charged or credited directly to equity, in which case the deferred tax is also dealt with in equity.

Leases

Leases are classified as finance leases when the terms of the lease transfer substantially all the risks and rewards of ownership to the lessee. All other leases are classified as operating leases.

The Group as lessee

Assets held under finance leases are recognised as assets of the Group at their fair value at the inception of the lease or, if lower, at the present value of the minimum lease payments. The corresponding liability to the lessor is included in the consolidated balance sheet as a finance lease obligation. Lease payments are apportioned between finance charges and reduction of the lease obligation so as to achieve a constant rate of interest on the remaining balance of the liability. Finance charges are charged directly to profit or loss.

Rentals payable under operating leases are charged to profit or loss on a straight line basis over the term of the relevant lease. Benefits received and receivable as an incentive to enter into an operating lease are recognised as a reduction of rental expense over the lease term on a straight line basis.

Contingent rents are recognised and charged as expense in the period in which they are incurred.

Leasehold land and building

The land and building elements of a lease of land and building are considered separately for the purpose of lease classification, unless the lease payments cannot be allocated reliably between the land and building elements, in which case, the entire lease is generally treated as a finance lease and accounted for as property, plant and equipment. To the extent the allocation of the lease payments can be made reliably, leasehold interests in land are accounted for as operating leases.

3. 主要會計政策(續)

税項(續)

遞延稅項乃按預期於償還負債或變現資產期間 適用之稅率計算。遞延稅項於綜合收益表扣除 或計入,惟倘遞延稅項與直接扣除或計入權益 之項目相關者除外,在此情況遞延稅項亦於權 益中處理。

租約

凡租約條款規定將資產擁有權之絕大部份風 險及利益轉移至承租人之租約,均列為財務租 約。所有其他租約均列為經營租約。

本集團作為承租人

按財務租約持有之資產按租約開始時之公平價值或(倘為較低者)按最低租約付款之現值確認為本集團資產。對出租人之相應負債於綜合資產負債表列作財務租約債務。租約付款按比例分攤為融資費用及租約債務減少,從而得出負債應付餘額之固定息率。融資費用直接於損益扣除。

經營租約之應付租金乃按相關租約年期以直線 法於損益扣除。作為訂立經營租約之優惠的已 收及應收收益乃以直線法按租約年期確認作租 金支出減少。

或然租金於產生期間確認及支銷。

租約土地及樓宇

租約土地及樓宇之土地及樓宇部份於租約分類分開處理,除非租賃付款不能可靠地分開兩部份。在這情況下,整個租賃會當作財務租約並以物業、機器及設備處理。如租賃付款可以可靠地分開,則租賃利益部份則以經營租約處理。

3. SIGNIFICANT ACCOUNTING POLICIES (continued) Financial instruments

Financial assets and financial liabilities are recognised on the consolidated balance sheet when a group entity becomes a party to the contractual provisions of the instrument. Financial assets and financial liabilities are initially measured at fair value. Transaction costs that are directly attributable to the acquisition or issue of financial assets and financial liabilities (other than financial assets and financial liabilities at fair value through profit or loss) are added to or deducted from the fair value of the financial assets or financial liabilities, as appropriate, on initial recognition. Transaction costs directly attributable to the acquisition of financial assets or financial liabilities at fair value through profit or loss are recognised immediately in profit or loss.

Financial assets

The Group's financial assets are classified as loans and receivables.

Effective interest method

The effective interest method is a method of calculating the amortised cost of a financial asset and of allocating interest income over the relevant period. The effective interest rate is the rate that exactly discounts estimated future cash receipts (including all fees paid or received that form an integral part of the effective interest rate, transaction costs and other premiums or discounts) through the expected life of the financial asset, or, where appropriate, a shorter period.

Income is recognised on an effective interest basis for debt instruments.

Loans and receivables

Loans and receivables are non-derivative financial assets with fixed or determinable payments that are not quoted in an active market. At each balance sheet date subsequent to initial recognition, loans and receivables (including long-term bank deposits, bank balances and cash and trade and other receivables) are carried at amortised cost using the effective interest method, less any identified impairment losses.

3. 主要會計政策(續)

財務工具

財務資產及財務負債乃當某集團實體成為工具合同條文的訂約方時,在綜合資產負債表上確認。財務資產及財務負債按公平價值初步衡量。收購或發行財務資產及財務負債(透過損益按公平價值計值之財務資產及財務負債除外)直接應佔之交易成本乃於初步確認時加入財務資產或財務負債之公平價值或自其中扣除(如適用)。收購透過損益按公平價值計值之財務資產或財務負債時,其直接應佔交易成本即時於損益確認。

財務資產

本集團之財務資產分類作貸款及應收款項。

實際利率法

實際利率法乃計算財務資產之經攤銷成本以及分攤相關期間之利率收入之方法。實際利率乃按財務資產之預計年期或適用的較短期間內準確折讓的估計未來現金收入(包括構成實際利率不可或缺部份已付或已收之一切費用及代價、交易成本及其他溢價及折讓)之利率。

收入乃按實際利率基準確認為債務工具。

貸款及應收款項

貸款及應收款項乃具備固定或可釐定付款,並無活躍市場報價之非衍生財務資產。於初步確認後之各結算日,貸款及應收款項(包括長期銀行存款、銀行結餘及現金以及應收賬款及其他應收款項)均按採用實際利率法計算之已攤銷成本減任何已識別減值虧損入賬。

3. SIGNIFICANT ACCOUNTING POLICIES (continued) Financial instruments (continued)

Impairment of loans and receivables

Loans and receivables are assessed for indicators of impairment at each balance sheet date. Loans and receivables are impaired where there is objective evidence that, as a result of one or more events that occurred after the initial recognition of the financial asset, the estimated future cash flows of the financial assets have been impacted.

Objective evidence of impairment could include:

- significant financial difficulty of the issuer or counterparty; or
- default or delinquency in interest or principal payments; or
- it is becoming probable that the borrower will enter bankruptcy or financial organisation.

For trade receivables, assets that are assessed not to be impaired individually are subsequently assessed for impairment on a collective basis. Objective evidence of impairment for a portfolio of receivables could include the Group's past experience of collecting payments, an increase in the number of delayed payments in the portfolio past the average credit period of 90 days, observable changes in national or local economic conditions that correlate with default on receivables.

An impairment loss is recognised in consolidated income statement when there is objective evidence that the asset is impaired, and is measured as the difference between the asset's carrying amount and the present value of the estimated future cash flows discounted at the original effective interest rate.

The carrying amount of the loans and receivables is reduced by the impairment loss directly for all financial assets with the exception of trade receivables, where the carrying amount is reduced through the use of an allowance account. Changes in the carrying amount of the allowance account are recognised in consolidated income statement. When trade receivables are considered uncollectible, they are written off against the allowance account. Subsequent recoveries of amounts previously written off are credited to consolidated income statement.

3. 主要會計政策(續)

財務工具(續)

貸款及應收款項之減值

貸款及應收款項會於每個結算日評定是否有減值跡象。當有客觀證據顯示貸款及應收款項之預期未來現金流量因於初步確認該財務資產後發生之一項或多項事件而受到影響時,即對貸款及應收款項確認減值。

減值之客觀證據包括:

- 發行人或交易對手出現重大財政困難;或
- 未能繳付或延遲償還利息或本金;或
- 借款人有可能面臨破產或財務重組。

應收賬款等被評估為非個別減值之若干財務資產類別,其後按整體基準進行減值評估。應收賬款組合之客觀減值證據可包括本集團之過往收款經驗、組合內延遲還款至超逾平均信貸期(90天)之次數增加,以及與應收賬款逾期有關之全國或地方經濟狀況明顯改變。

倘有客觀證據證明資產減值,則於綜合收益表確認減值虧損,並按資產之賬面值及估計未來 現金流量按初始實際利率折讓之現值之差額計量。

所有財務資產之減值虧損會直接於貸款及應收 款項之賬面值中作出扣減(應收賬款除外),財 務資產之賬面值會透過撥備賬作出扣減。撥備 賬內之賬面值變動會於綜合收益表中確認。當 應收賬款被視為不可收回時,其將於撥備賬內 撇銷。之前已撇銷之款項如其後收回,將撥回 綜合收益表內。

3. SIGNIFICANT ACCOUNTING POLICIES (continued) Financial instruments (continued)

Impairment of loans and receivables (continued)

If, in a subsequent period, the amount of impairment loss decreases and the decrease can be related objectively to an event occurring after the impairment losses was recognised, the previously recognised impairment loss is reversed through consolidated income statement to the extent that the carrying amount of the asset at the date the impairment is reversed does not exceed what the amortised cost would have been had the impairment not been recognised.

Financial liabilities and equity

Financial liabilities and equity instruments issued by a group entity are classified according to the substance of the contractual arrangements entered into and the definitions of a financial liability and an equity instrument.

An equity instrument is any contract that evidences a residual interest in the assets of the Group after deducting all of its liabilities. The Group's financial liabilities are generally classified into other financial liabilities.

Effective interest method

The effective interest method is a method of calculating the amortised cost of a financial liability and of allocating interest expense over the relevant period. The effective interest rate is the rate that exactly discounts estimated future cash payments through the expected life of the financial liability, or, where appropriate, a shorter period.

Interest expense is recognised on an effective interest basis.

Financial liabilities

Financial liabilities including trade and other payables, bills payables, obligations under finance leases, bank loans and bank overdrafts are subsequently measured at amortised cost, using the effective interest method.

Derivatives that do not qualify for hedge accounting are deemed as financial liabilities held for trading. Changes in fair values of such derivatives are recognised directly in profit or loss.

Equity instruments

Equity instruments issued by the Company are recorded at the proceeds received, net of direct issue costs.

3. 主要會計政策(續)

財務工具(續)

貸款及應收款項之減值(續)

倘減值虧損額於後續期間有所減少,而有關減少在客觀上與確認減值虧損後發生之事件有關,則先前已確認之減值虧損將透過綜合收益表予以撥回,惟該資產於減值被撥回當日之賬面值不得超過未確認減值時之已攤銷成本。

財務負債及權益

集團實體發行之財務負債及股本工具乃根據所 訂立之合同安排的內容,以及財務負債及股本 工具之定義分類。

股本工具乃證明本集團於扣減所有負債後之資 產中擁有剩餘權益的任何合同。本集團之財務 負債一般分類為其他財務負債。

實際利率法

實際利率法乃計算財務負債之攤銷成本及按有關期間攤分利息支出之方法。實際利率乃將估計日後現金付款按財務負債之預期年限,或較短期間(倘合適)實際折現之利率。

利息支出按實際利率基準確認。

財務負債

財務負債(包括銀行貸款、應付賬款及其他應付款項、應付票據及銀行透支)乃隨後採用實際利率法按已攤銷成本衡量。

不符合進行對沖會計資格之衍生工具乃視為持 作買賣之財務負債。有關衍生工具之公平價值 變動直接於損益確認。

股本工具

本公司發行之股本工具乃按已收所得款項扣除 直接發行成本記賬。

3. SIGNIFICANT ACCOUNTING POLICIES (continued) Financial instruments (continued)

Derecognition

Financial assets are derecognised when the rights to receive cash flows from the assets expire or, the financial assets are transferred and the Group has transferred substantially all the risks and rewards of ownership of the financial assets. On derecognition of a financial asset, the difference between the asset's carrying amount and the sum of the consideration received and receivable and the cumulative gain or loss that had been recognised directly in equity is recognised in profit or loss.

Financial liabilities are derecognised when the obligation specified in the relevant contract is discharged, cancelled or expires. The difference between the carrying amount of the financial liability derecognised and the consideration paid or payable is recognised in profit or loss.

Foreign currencies

In preparing the financial statements of each individual group entity, transactions in currencies other than the functional currency of that entity (foreign currencies) are recorded in its functional currency (i.e. the currency of the primary economic environment in which the entity operates) at the rates of exchanges prevailing on the dates of the transactions. At each balance sheet date, monetary items denominated in foreign currencies are retranslated at the rates prevailing on the balance sheet date. Nonmonetary items carried at fair value that are denominated in foreign currencies are retranslated at the rates prevailing on the date when the fair value was determined. Nonmonetary items that are measured in terms of historical cost in a foreign currency are not retranslated.

Exchange differences arising on the settlement of monetary items, and on the translation of monetary items, are recognised in profit or loss in the period in which they arise. Exchange differences arising on the retranslation of non-monetary items carried at fair value are included in profit or loss for the period.

3. 主要會計政策(續)

財務工具(續)

取消確認

當從資產收取現金流量之權利屆滿,或財務資產被轉讓而本集團已轉讓該項財務資產擁有權之絕大部分風險及回報時,有關財務資產會取消確認。於取消確認財務資產時,該項資產賬面值,與已收及應收代價及於權益直接確認之累積盈虧之總數間的差額會直接於損益確認。

當有關合約所訂明責任獲解除、註銷或屆滿時,財務負債會取消確認。取消確認之財務負債的賬面值與已付或應付代價之間的差額於損益確認。

外幣

於編製各個別集團實體之財務報表時,以該實體功能貨幣以外之貨幣(外幣)進行的交易均按交易日期所適用匯率換算為功能貨幣(即該實體經營所在主要經濟地區的貨幣)記賬。於各結算日,以外幣定值之貨幣項目均按結算日的協用匯率重新換算。按公平價值及以外幣定值之非貨幣項目乃按於公平價值釐定當日所適用匯率重新換算。按外幣過往成本衡量之非貨幣項目毋須重新換算。

於結算及換算貨幣項目時產生之匯兑差額均於 產生期間在損益確認。以公平價值列值之非貨 幣項目經重新換算後產生之匯兑差額於該期間 列作損益。

3. SIGNIFICANT ACCOUNTING POLICIES (continued) Foreign currencies (continued)

For the purposes of presenting the consolidated financial statements, the assets and liabilities of the Group's foreign operations are translated into the presentation currency of the Company (i.e. Hong Kong dollars) at the rate of exchange prevailing at the balance sheet date, and their income and expenses are translated at the average exchange rates for the year, unless exchange rates fluctuate significantly during the period, in which case, the exchange rates prevailing at the dates of transactions are used. Exchange differences arising, if any, are recognised as a separate component of equity (the translation reserve). Such exchange differences are recognised in profit or loss in the period in which the foreign operation is disposed of.

Goodwill and fair value adjustments on identifiable assets and liabilities acquired arising on an acquisition of a foreign operation on or after April 1, 2005 are treated as assets and liabilities of that foreign operation and translated at the rate of exchange prevailing at the balance sheet date. Exchange differences arising are recognised in the translation reserve.

Goodwill and fair value adjustments arising on acquisitions of foreign operations prior to April 1, 2005 are treated as non-monetary foreign currency items of the acquirer and reported using the historical exchange rate prevailing at the date of the acquisition.

Share-based payments

Share options granted to employees of the Group

Share options granted before November 7, 2002 or granted after November 7, 2002 and vested before April 1, 2005

The financial impact of share options granted is not recorded in the consolidated financial statements until such time as the options are exercised, and no charge is recognised in the consolidated income statement in respect of the value of options granted. Upon the exercise of the share options, the resulting shares issued are recorded as additional share capital at the nominal value of the shares, and the excess of the exercise price per share over the nominal value of the shares is recorded as share premium. Option which lapse or are cancelled prior to their exercise date are deleted from the register of outstanding options.

3. 主要會計政策(續)

外幣(續)

就呈列綜合財務報表而言,本集團海外經營業務之資產及負債乃按於結算日所適用匯率換算為本公司之列賬貨幣(即港幣),其收支項目乃按該年度之平均匯率換算,除非匯率於該期間內出現大幅波動則作別論:在此情況下,則採用於交易當日所適用匯率。所產生之匯兑差額(如有)乃確認作權益之獨立部分(貨幣換算儲備)。該等匯兑差額乃於海外業務被出售期間於損益確認。

因二零零五年四月一日或之後收購海外業務產生的所收購可識別資產及負債之商譽及公平價值調整,乃視作該海外業務之資產及負債,並按結算日之通行匯率換算。該等匯兑差額乃於貨幣換算儲備確認。

因二零零五年四月一日前收購海外業務產生 之商譽及公平價值調整,乃視作收購人之非貨 幣外匯項目,並按收購日期所適用歷史匯率呈 報。

以股份為基準之付款

授予本集團僱員之購股權

購股權於二零零二年十一月七日前授出或於二 零零二年十一月七日後授出及於二零零五年四 月一日前歸屬

授出購股權之財務影響不會記錄入綜合資產負債表內,直至該等購股權獲行使時方才作出記錄。年內授出購股權價值未有於綜合收益表內扣除。按股份面值將因購股權獲行使而導致須發行之股份記錄為額外股本,並於股份溢價賬記錄每股行使價超出股份面值之數額。於行使日期前已失效或註銷之購股權將自未行使購股權之登記冊內刪除。

3. SIGNIFICANT ACCOUNTING POLICIES (continued) Share-based payments (continued)

Share options granted to employees of the Group (continued)

Share options granted after November 7, 2002 and vested after April 1, 2005

The fair value of services received determined by reference to the fair value of share options granted at the grant date is expensed on a straight line basis over the vesting period, with a corresponding increase in equity (share options reserve).

At each balance sheet date, the Group revises its estimates of the number of options that are expected to ultimately vest. The impact of the revision of the estimates during the vesting period, if any, is recognised in profit or loss with corresponding adjustment to share options reserve.

At the time when the share options are exercised, the amount previously recognised in share options reserve will be transferred to share premium. When the share options are forfeited after the vesting date or are still not exercised at the expiry date, the amount previously recognised in share options reserve will be transferred to revenue reserve.

3A. CHANGES OF ACCOUNTING ESTIMATES Change of depreciation rate in prior year

Prior to the year ended March 31, 2008, furniture and fixtures, motor vehicles and plant and machinery were depreciated at 15% to 25%, 20% and 15% to 50% per annum using the reducing balance method respectively. The directors have re-assessed the depreciation rate applicable to the assets in view of the practical view of the practical use of assets. With effect from April 1, 2007, furniture and fixtures, motor vehicles and plant and machinery are depreciated at 20% using the straight line method, which reflect the Group's recent experience of the useful lives of the relevant assets. Such change in depreciated method of the assets has increased the depreciation charge for the year ended March 31, 2008 by approximately HK\$2.7 million.

There is no change in accounting estimates for the year ended March 31, 2009.

3. 主要會計政策(續) 以股份為基準之付款(續) 授予本集團僱員之購股權(續)

購股權於二零零二年十一月七日後授出及於二 零零五年四月一日後歸屬

已接獲服務之公平價值乃參考所授出購股權於授出日期之公平價值而釐定,以直線法於歸屬期間內支銷,於權益(購股權儲備)內將會錄得相應增加。

於每個結算日,本集團為預期最終可歸屬之購股權數目之估算作出修訂。歸屬期內該估算之修訂影響(如有),乃於損益確認,並會在購股權儲備中作出相應調整。

於行使購股權時,以往於購股權儲備確認之款 項將撥入股份溢價。當購股權儲備於歸屬日期 後失效或於屆滿時仍未行使,則先前於購股權 儲備確認之金額將轉入利潤儲備。

3A. 會計估算之變動 年內折舊率之變動

於以往年度,傢俬及裝置、汽車以及廠房設備 及機器以餘額遞減法分別按年率15%至30%、 20%及15%至50%折舊。董事已按照資產之實 際用途重新評估適用於資產之折舊率。自二零 零七年四月一日起,傢俱及裝置、汽車以及廠 房設備及機器均以直線法按年率20%折舊,有 關年率反映本公司有關該等資產可用年期之最 新經驗。折舊基準變動已使截至二零零八年三 月三十一日止年度資產之折舊開支增加約港幣 2.7百萬元。

截至二零零九年三月三十一日止之年度內並沒 有會計估算之變動。

4. KEY SOURCES OF ESTIMATION UNCERTAINTY

The key assumption concerning the future and other key sources of estimation uncertainty at the balance sheet date, that have a significant risk of giving rise to a material adjustment to the carrying amounts of assets and liabilities within the next financial year are discussed below:

Useful lives of property, plant and equipment

The management determines the estimated useful lives and related depreciation charges for its property, plant and equipment.

This estimate is based on the historical experience of the actual useful lives of property, plant and equipment of similar nature and functions. It may also change significantly as a result of technical innovations and competitor actions in response to industry cycles. Management will increase the depreciation charges where useful lives are less than previously estimated lives, or it will write-off or write-down technically obsolete or non-strategic assets that have been abandoned or sold.

Recoverability of intangible asset

During the year, management reconsidered the recoverability of its intangible asset arising from the Group's product development, which is included in its consolidated balance sheet at March 31, 2009 at HK\$78.8 million (2008: HK\$78.1 million). The project continues to progress in a satisfactory manner, and customer reaction has reconfirmed management's previous estimates of anticipated revenues from the project. However, increased competitor activity has caused management to reconsider its assumptions regarding future market share and anticipated margins on these products. Detailed sensitivity analysis has been carried out and management is confident that the carrying amount of the asset will be recovered in full, even if returns are reduced. This situation will be closely monitored, and adjustments made in future periods, if future market activity indicates that such adjustments are appropriate.

Impairment of goodwill

Determining whether goodwill is impaired requires an estimation of the value in use of the cash-generating units to which goodwill has been allocated. The value in use calculation requires the Group to estimate the future cash flows expected to arise from the cash-generating units and a suitable discount rate in order to calculate the present value. At March 31, 2009, the carrying amount of goodwill was HK\$34.0 million (2008: HK\$34.6 million). Details of the recoverable amount calculated are disclosed in note 13. Changes in estimation of the value in use would materially affect the carrying amounts of goodwill in the consolidated balance sheet and might give rise to impairment loss recognised in respect of goodwill in the consolidated income statement.

4. 估計涉及不確定性的主要來源

有關將來的主要假設與及其他於結算日不確定 性的估計的主要來源,可能導致下一個財政年 度有重大風險,造成資產及負債賬面值需作出 重大調整的估計及假設闡述如下:

物業、機器及設備之可用年期

管理層釐定本集團之物業、機器及設備的估計 可用年期及相關折舊開支。

是項估算乃根據類似性質及功能的物業、機器 及設備的實際可用年期的過往經驗作出。有關 估算亦可能會因創新技術及競爭者因應行業週 期之行動而變更。當可用年期少於先前估算的 年期時,管理層將調升折舊開支或將已棄用或 出售在技術上過時或屬非戰略性的資產作註銷 或撇減。

收回無形資產之成數

商譽減值

釐定商譽是否減值須估計獲分配商譽之創現單位的使用價值。使用價值計算要求本集團估預期創現單位可產生之未來現金流量及合調之點現率以計算現值。於二零零九年三月三十日,商譽之賬面值為港幣34.0百萬元(二零方人年:港幣34.6百萬元)。可收回金額計若有一次之詳情於附註13披露。使用價值之估計若有變動,可對商譽於綜合資產負債表之賬面值構成重大影響,並可能需要於綜合收益表內確認商譽之減值虧損。

KEY SOURCES OF ESTIMATION UNCERTAINTY (continued)

Income taxes

At March 31, 2009, deferred tax assets of HK\$45.8 million (2008: HK\$49.1 million) in relation to unutilised tax losses and unrealised profits on inventories has been recognised in the Group's balance sheet. The realisability of the deferred tax asset mainly depends on whether sufficient future profits or taxable temporary differences will be available in the future. In cases where the actual future profits generated are less or more than expected, a reversal or further recognition of deferred tax assets may arise, which would be recognised in profit and loss for the period in which such a reversal or recognition takes place.

5. BUSINESS AND GEOGRAPHICAL SEGMENTS

(A) Business segments

For management purposes, the business of the Group is currently organised under the following product categories – liquid crystal display ("LCD") consumer electronic products, telecommunication products, digital media products and other consumer electronic products and electronic learning products. These product categories are the basis on which the Group reports its primary segment information.

Principal activities are as follows:

LCD consumer electronic products

 design, development, manufacture, and sales and marketing of LCD consumer electronic products

Electronic learning products

 design, development, manufacture, and sales and marketing of electronic learning products

Telecommunication, digital media and other customer electronic products

 design, development, manufacture, and sales and marketing of telecommunication, digital media and other consumer electronic products

Turnover represents the net amounts received and receivable for goods sold by the Group to outside customers during the year.

4. 估計涉及不確定性的主要來源(續)

入息税

於二零零九年三月三十一日,有關未動用稅項 虧損及存貨之未變現溢利的遞延稅項資產為 港幣45.8百萬元(二零零八年:港幣49.1百萬 元),已於本集團之資產負債表確認。變現 延稅項資產主要視乎未來溢利充足與否或將來 有否可供利用之應課稅暫時差額而定。倘未來 產生之實際溢利乃遜於或多於預期,遞延稅項 資產則會分別予以撥回或進一步確認,並於有 關撥回或確認發生期間之損益確認。

5. 業務及地區分部

(A) 業務分部

就管理而言,本集團業務現按下列產品類別劃分一液晶體顯示電子消費產品、電訊產品、數碼媒體產品、其他電子消費產品及電子教學產品。該等產品類別乃本集團呈報主要分部資料之基礎。

主要業務如下:

液晶體顯示電子消費產品

設計、開發、製造,以及銷售及推廣 液晶體顯示電子消費產品

電子教學產品

設計、開發、製造,以及銷售及推廣 電子教學產品

電訊、數碼媒體及其他電子消費產品

設計、開發、製造,以及銷售及推廣 電訊、數碼媒體及其他電子消費產品

營業額代表本集團就年內向外界客戶出售 產品而已收及應收之款項淨額。

5. BUSINESS AND GEOGRAPHICAL SEGMENTS (continued)

(A) Business segments (continued)

(i) An analysis of the Group's turnover and results by business segments is as follows:

5. 業務及地區分部(續)

(A) 業務分部(續)

(i) 本集團按業務劃分之營業額及業績分析如下:

		LCD consumer electronic	Electronic learning	Tele- communication, digital media and other consumer electronic	
		products	products	products 電訊、數碼	Total
		液晶體顯示 電子消費產品 HK\$1M 港幣百萬元	電子 教學產品 HK\$'M 港幣百萬元	媒體及其他 電子消費產品 HK\$1M 港幣百萬元	總額 HK\$'M 港幣百萬元
Year ended March 31, 2009	截至二零零九年 三月三十一日止年度				
TURNOVER	營業額	474.0	450.0	07.4	4 000 4
Branded sales OEM/ODM sales	品牌銷售 原設備製造/	474.3	462.0	97.1	1,033.4
	原設計製造銷售	369.3	113.8	204.2	687.3
Total	總額	843.6	575.8	301.3	1,720.7
RESULTS Segment results	業績 分部業績	32.0	57.0	(45.0)	44.0
Unallocated income Unallocated corporate expense Finance costs	未經分配之收入 未經分配之公司支出 融資成本				18.2 (7.9) (15.8)
Profit before taxation Taxation	除税前溢利 税項				38.5 (7.2)
Profit for the year	本年度溢利				31.3
Year ended March 31, 2008	截至二零零八年 三月三十一日止年度				
TURNOVER Branded sales OEM/ODM sales	營業額 品牌銷售	593.1	629.5	151.7	1,374.3
OEM/ODM sales	原設備製造/ 原設計製造銷售	354.1	144.2	239.9	738.2
Total	總額	947.2	773.7	391.6	2,112.5
RESULTS Segment results	業績 分部業績	(7.4)	131.2	(22.3)	101.5
Unallocated income Unallocated corporate expense Finance costs	未經分配之收入 未經分配之公司支出 融資成本				6.3 (21.1) (24.0)
Profit before taxation Taxation	除税前虧損 税項				62.7 (41.5)
Profit for the year	本年度虧損				21.2

5. BUSINESS AND GEOGRAPHICAL SEGMENTS (continued)

(A) Business segments (continued)

(ii) An analysis of the Group's balance sheet by principal activities is as follows:

5. 業務及地區分部(續)

(A) 業務分部(續)

(ii) 按主要業務劃分之本集團資產負債表 分析如下:

		LCD consumer electronic products 液晶體顯示 電子消費產品 HK\$'M 港幣百萬元	Electronic learning products 電子 教學產品 HK\$'M 港幣百萬元	Tele- communication, digital media and other consumer electronic products 電訊、數碼 媒體及費品 HK\$'M 港幣百萬元	Total 總額 HK\$ [*] M 港幣百萬元
At March 31, 2009	於二零零九年 三月三十一日				
ASSETS Segment assets	資產 分部資產	386.3	258.7	199.1	844.1
Unallocated corporate assets	未經分配之公司資產				765.9
Consolidated total assets	綜合總資產				1,610.0
LIABILITIES Segment liabilities	負債 分部負債	93.8	78.5	43.1	215.4
Unallocated corporate liabilities	未經分配之公司負債				396.3
Consolidated total liabilities	綜合總負債				611.7
At March 31, 2008	於二零零八年 三月三十一日				
ASSETS Segment assets	資產 分部資產	467.1	322.1	237.4	1,026.6
Unallocated corporate assets	未經分配之公司資產				793.8
Consolidated total assets	綜合總資產				1,820.4
LIABILITIES Segment liabilities	負債 分部負債	143.0	117.9	65.2	326.1
Unallocated corporate liabilities	未經分配之公司負債				439.7
Consolidated total liabilities	綜合總負債				765.8

5. BUSINESS AND GEOGRAPHICAL SEGMENTS (continued)

(A) Business segments (continued)

(iii) Other information

5. 業務及地區分部(續)

(A) 業務分部(續)

(iii) 其他資料

		LCD consumer electronic products	Electronic learning products	Tele- communication, digital media and other consumer electronic products 電訊、數碼	Total
		液晶體顯示 電子消費產品 HK\$′M 港幣百萬元	電子 教學產品 HK\$′M 港幣百萬元	媒體及其他 電子消費產品 HK\$'M 港幣百萬元	總額 HK\$′M 港幣百萬元
Year ended March 31, 2009	截至二零零九年 三月三十一日止年度				
Capital additions – property, plant and equipment	資本添置 -物業、機器及設備				
business segmentsunallocated corporateitems	一業務分部 一未經分配之公司 項目	9.0	7.0	3.4	19.4 11.4
– product development costs	一產品開發成本 一產品開發成本	8.8	13.9	10.7	33.4
 patents and trademarks Depreciation and amortisation property, plant and equipment 	一專利及商標 折舊及攤銷 一物業、機器及設備	0.3	0.3	0.1	0.7
business segmentsunallocated corporateitems	一業務分部 一未經分配之公司 項目	26.7	13.0	11.5	51.2 3.9
– intangible assets	一無形資產	7.1	13.7	12.6	33.4
Impairment losses on trade receivables Loss on disposal of property,	應收賬款之減值 虧損 出售物業、機器及設備	-	1.0	-	1.0
plant and equipment	之虧損	4.4	4.0	2.2	- 4
business segmentsunallocated corporate items	一業務分部 一未經分配之公司項目	1.1	1.0	3.3	5.4 0.3
Write down of inventories	撇減存貨	2.7	2.6	0.6	5.9
Year ended March 31, 2008	截至二零零八年 三月三十一日止年度				
Capital additions – property, plant and equipment	資本添置 -物業、機器及設備				
business segmentsunallocated corporateitems	-業務分部 -未經分配之公司項目	14.3	9.4	2.2	25.9 16.6
product development costs patents and trademarks Depreciation and amortisation property, plant and equipment	一產品開發成本 一專利及商標 折舊及攤銷 一物業、機器及設備	7.4	16.3 -	14.1	37.8
business segmentsunallocated corporateitems	-業務分部 -未經分配之公司項目	22.4	11.7	12.6	46.7 6.3
 intangible assets Loss on disposal of property, 	一無形資產 出售物業、機器及設備	13.3	16.9	13.3	43.5
plant and equipment – business segments – unallocated corporate items		2.2	0.2	2.5	4.9 0.2
Write down of inventories	撇減存貨	22.7	7.3	9.9	39.9

5. BUSINESS AND GEOGRAPHICAL SEGMENTS (continued)

(B) Geographical segments

The Group's operations are located in Asia Pacific, Europe and Americas (representing the United States of America and Latin America). The Group carries out its manufacturing and trading operations on Hong Kong and other parts of the PRC. The Group also operates marketing offices in Europe, the United States of America, Latin America and other Asia Pacific countries.

(i) An analysis of the Group's turnover by geographical market of its customers is as follows:

5. 業務及地區分部(續)

(B) 地區分部

本集團之業務位於亞太區、歐洲及美洲 (指美國及拉丁美洲)。在香港及中國其他 地區,本集團經營製造及進行貿易業務。 本集團在歐洲、美國、拉丁美洲及其他亞 太區國家亦設有市場推廣辦事處。

(i) 本集團按客戶地區市場劃分之營業額 分析如下:

			over
		2009 HK\$'M 港幣百萬元	2008 HK\$'M 港幣百萬元
Americas Europe Asia Pacific	美洲 歐洲 亞太區	621.0 732.1 367.6	867.2 918.1 327.2
		1,720.7	2,112.5

- (ii) An analysis of the carrying amount of segment assets analysed by the geographical locations in which the assets are located is as follows:
- (ii) 按資產所在地劃分之分部資產賬面值 分析如下:

		_	Segment assets 分部資產		additions 添置
		2009 HK\$'M 港幣百萬元	2008 HK\$'M 港幣百萬元	2009 HK\$′M 港幣百萬元	2008 HK\$'M 港幣百萬元
Americas Asia Pacific Europe	美洲 亞太區 歐洲	157.1 481.9 205.1	232.6 511.8 282.2	1.2 63.2 0.5	0.9 76.9 2.5
		844.1	1,026.6	64.9	80.3

6. PROFIT BEFORE TAXATION

6. 除税前溢利

		2009 HK\$′M 港幣百萬元	2008 HK\$'M 港幣百萬元
Profit before taxation has been arrived at after charging:	除税前溢利已扣除 下列各項:		
Directors' remuneration (note 7) Retirement benefits scheme contributions for other staff, net of forfeited contributions of HK\$1.9 million (2008: HK\$4.5 million)	董事酬金(附註7) 其他員工退休保障計劃供款, 扣除港幣1.9百萬元之 沒收供款(二零零八年:	11.9	8.5
Share option benefits expenses for other staff	港幣4.5百萬元) 其他員工之購股權福利開支	10.6 0.4	12.6 0.4
		22.9	21.5
Salaries Others	工資 其他	305.8 34.7	365.1 36.5
Other staff costs	其他員工成本	340.5	401.6
		363.4	423.1
Less: Staff costs capitalised in product development costs	減:撥充資本作產品開發 成本之員工成本	(21.1)	(28.0)
Staff costs included in research and development costs	員工成本(列為研究及 開發費用)	(6.4)	(5.0)
		335.9	390.1
Amortisation of product development costs included in research and development costs Amortisation of patents and trademarks	產品開發成本之攤銷(列為 研究及開發費用) 專利及商標之攤銷(列為	32.8	42.9
included in research and development costs Auditors' remuneration	研究及開發費用) 核數師酬金	0.6 5.7	0.6 7.4
Depreciation of property, plant and equipment – held under finance leases – owned by the Group Impairment loss recognised in respect of trade receivables included	物業、機器及設備之折舊 一以財務租約持有之資產 一本集團自置資產 應收賬款確認之減值虧損 (列為行政開支)	0.1 55.0	0.1 52.9
in administrative expenses Loss on disposal of property, plant	出售物業、機器及設備之虧損	1.0	-
and equipment Operating lease rentals in respect of	經營租約付款	5.7	5.1
 office equipment and motor vehicles rented premises Write down of inventories Net exchange losses 	一辦公室設備及汽車 一租賃物業 搬減存貨 滙兑虧損淨額	0.5 37.4 5.9 14.4	3.8 41.6 39.9 -
and after crediting to other income:	及已計入(其他收入項下):		
Net exchange gains Interest income Sales of moulds and scraps Reversal of impairment loss recognised	匯兑收益淨額 利息收入 銷售模具及廢金屬 撥回應收賬款確認之減值虧損	- 8.3 9.1	47.0 6.3 14.4
in respect of trade receivables Discount on acquisition of additional interest in a subsidiary	增持附屬公司股份 之折扣	9.9	0.1

The net exchange losses/gains are arrived at after deducting gains arising from changes in fair value of forward contracts of HK\$13.5 million (2008: losses of HK\$25.8 million).

有關匯兑虧損/收益淨額,包括已結算遠期合約公平價值變動而產生之收益港幣13.5百萬元(二零零八年:虧損港幣25.8百萬元)。

7. DIRECTORS' REMUNERATION

The emoluments paid or payable to each of the 9 directors (2008: 8 directors) were as follows:

7. 董事酬金

已付或應付予9名(二零零八年:8名)董事各人 之酬金如下:

		Fees 袍金 HK\$'M 港幣百萬元	Basic salaries and allowances 基本薪金 及津貼 HK\$'M 港幣百萬元	Retirement benefits scheme contributions 退休保障 計劃供款 HK\$'M 港幣百萬元	Share option benefits expenses 購股權 福利開支 HK\$'M 港幣百萬元	Total 總額 HK\$'M 港幣百萬元
Year ended March 31, 2009	截至二零零九年					
	三月三十一日止年度					
Executive directors:	<i>執行董事:</i>					
Dr. Raymond Chan	陳煒文博士	0.2	4.2	0.2	_	4.6
Mrs. Chan Pau Shiu Yeng, Shirley	陳鮑雪瑩女士	0.2	2.0	0.1	_	2.3
Dr. Eva Lam	林綺華博士	0.1	3.2	0.1	0.2	3.6
Non-executive director:	非執行董事:					
Prof. Woo Chia Wei	<i>另</i> , 吳家瑋教授	0.1	-	-	-	0.1
to do a condent a consentino di content	被动业数据基本 。					
Independent non-executive directors:	獨立非執行董事:					
Mr. Lo Kai Yiu, Anthony	羅啟耀先生	0.3	-	-	-	0.3
Mr. Kao Ying Lun	高英麟先生	0.3	-	-	-	0.3
Mr. Jack Schmuckli	Jack Schmuckli先生	0.4	-	-	-	0.4
Dr. Kenichi Ohmae	大前研一博士	0.2	-	-	-	0.2
Prof. Yoram (Jerry) Wind	Yoram (Jerry) Wind教授	0.1	-			0.1
		1.9	9.4	0.4	0.2	11.9
Year ended March 31, 2008	截至二零零八年					
Tear chaca mater 51, 2000	三月三十一日止年度					
Executive directors:	<i>執行董事:</i>					
Dr. Raymond Chan	陳煒文博士	0.2	4.2	0.2	_	4.6
Mrs. Chan Pau Shiu Yeng, Shirley	陳鮑雪瑩女士	0.2	2.0	0.1	-	2.3
Al Carlo	## /= ▽ ★ ·					
Non-executive director: Prof. Woo Chia Wei	<i>非執行董事:</i> 吳家瑋教授	0.2	_	_	_	0.2
	7 (3) 1 3/3/					
Independent non-executive directors:	獨立非執行董事:					
Mr. Lo Kai Yiu, Anthony	羅啟耀先生	0.3	-	_	-	0.3
Mr. Kao Ying Lun	高英麟先生	0.3	-	-	-	0.3
Mr. Jack Schmuckli	Jack Schmuckli先生	0.4	_	_	_	0.4
Dr. Kenichi Ohmae	大前研一博士	0.2	-	_	_	0.2
Prof. Yoram (Jerry) Wind	Yoram (Jerry) Wind教授	0.2	-	-	-	0.2
		2.0	6.2	0.3	_	8.5

None of the directors has waived any emoluments during the year (2008: nil).

概無董事於本年度放棄任何酬金(二零零八年:無)。

8. EMPLOYEES' EMOLUMENTS

The aggregate emoluments of the five highest individuals included three (2008: one) executive directors of the Company, whose emoluments are included in note 7 above. The emoluments of the remaining highest paid individuals are as follows:

8. 僱員酬金

本公司五名最高薪酬僱員其中三名為本公司執行董事(二零零八年:一名),其酬金已列於上文附註7。其餘最高薪酬人士之酬金如下:

		2009 HK\$'M 港幣百萬元	2008 HK\$'M 港幣百萬元
Basic salaries and allowances Bonus Retirement benefits scheme contributions	基本薪金及津貼 花紅 退休保障計劃供款	4.7 0.3 0.1	11.2 1.6 1.3
		5.1	14.1

The emoluments of the employees were within the following bands:

僱員之酬金幅度如下:

Number of employees 僱員人數

		2009	2008
LU(\$2,000,004 to LU(\$2,500,000	\t+\theta_0000004 = 77\t+\theta_00000 =		
HK\$2,000,001 to HK\$2,500,000	港幣2,000,001元至港幣2,500,000元	1	_
HK\$2,500,001 to HK\$3,000,000	港幣2,500,001元至港幣3,000,000元	1	3
HK\$4,500,001 to HK\$5,000,000	港幣4,500,001元至港幣5,000,000元	_	1

During both years, no emoluments were paid by the Group to the five highest paid individuals (including directors and employees) as an inducement to join or upon joining the Group or as compensation for loss of office. 本年度內,本集團概無支付酬金予五名最高薪 酬僱員(包括董事及僱員)作為彼等加入本集團 或加入後之酬金或就離職而支付之補償金。

9. TAXATION 9. 税項

		2009 HK\$'M 港幣百萬元	2008 HK\$′M 港幣百萬元
The charge comprises:	支出包括:		
Taxation of the Company and its subsidiaries: Hong Kong Profits Tax	本公司及其附屬公司税項: 香港利得税		
– current year	一本年度	(4.2)	(8.1)
– underprovision in prior years	- 以往年度撥備不足	(0.5)	-
Taxation in other jurisdictions	其他司法權區之税項		
– current year	一本年度	(1.2)	(5.7)
– overprovision in prior years	一以往年度超額撥備	_	0.3
Deferred taxation (note 15)	遞延税項(附註15)	(5.9)	(13.5)
Current year	本年度	(1.9)	(28.0)
Attributable to a change in tax rate	由於税率之變動	0.6	_
		(1.3)	(28.0)
		(7.2)	(41.5)

The charge for the year is reconciled to the profit before 本年度税項支出與除税前之溢利對賬如下: taxation as follows:

		2009 HK\$'M	2008 HK\$'M
		港幣百萬元	港幣百萬元
Profit before taxation	除税前溢利	38.5	62.7
Tax charge at the domestic income tax rate of 16.5% (2008: 17.5%)	按本地入息税税率16.5% (二零零八年:17.5%)		
Tax effect of expenses not deductible	計算之税項支出 不可扣税開支之税項影響	(6.4)	(11.0)
for tax purposes		(5.8)	(6.8)
Tax effect of income not taxable for tax purposes	毋須課税收入之税項影響	2.9	1.1
Tax effect of tax losses not recognised	未獲確認税項虧損之税項影響	(6.7)	(39.6)
Effect of different tax rates of subsidiaries	於其他司法權區經營附屬公司		
operating in other jurisdictions	所採用税率不同之影響	0.4	1.9
Income tax on concessionary rates	按減免税率計算之入息税	1.1	1.1
Utilisation of tax losses previously not recognised	動用早前未獲確認之税項虧損	7.6	11.5
(Under)overprovision in prior years	以往年度(撥備不足)超額撥備	(0.5)	0.3
Decrease in opening deferred tax resulting	由於税率之變動引致年初		
from decrease in applicable tax rate	遞延税項減少	0.6	-
Others	其他	(0.4)	_
Tax charge for the year	本年度税項支出	(7.2)	(41.5)

9. TAXATION (continued)

On June 26, 2008, the Hong Kong Legislative Council passed the Revenue Bill 2008 which reduced corporate profit tax rate from 17.5% to 16.5% effective from year of assessment 2008/2009. Therefore, Hong Kong Profit Tax is calculated at 16.5% (2008: 17.5%) of estimated assessable profit for the year.

Taxation arising in other jurisdictions is calculated at the rates prevailing in the relevant jurisdictions.

On March 16, 2007, the People's Republic of China promulgated the Law of the People's Republic of China of Enterprise Income Tax (the "New Law") by Order No. 63 of the President of the People's Republic of China. On December 6, 2007, the State Council of the PRC issued Implementation Regulations has changed the tax rate from 33% to 25% for certain subsidiaries from January 1, 2008.

Pursuant to the laws and regulations in the PRC, certain Group's PRC subsidiaries are entitled to exemption from PRC income tax for two years commencing from their first profit-making year of operation and thereafter, these PRC subsidiaries will be entitled to a 50% relief from PRC income tax for the following three years ("preferential tax treatment"). According to the Circular of the State Council on the Implementation of Transitional Preferential Policies for Enterprise Income Tax (Guofa 2008 No. 39), those entities that previously enjoyed preferential tax treatment would be granted a five-year transitional period. The tax exemption and deduction from FEIT for the foreign investment enterprises is still applicable until the end of the five-year transitional period under the New Law.

9. 税項(續)

於二零零八年六月二十六日,香港立法會通過 二零零八年税務議案將利得税率由17.5%改為 16.5%,於2008/09課税年度生效。香港利得 税乃就本年度估計應課税溢利按16.5%(二零 零八年:17.5%)計算。

其他司法權區之稅項乃按照有關司法權區現行 之稅率計算。

於二零零七年三月十六日,中華人民共和國頒佈了中華人民共和國主席令第六十三號《中華人民共和國企業所得税法》(「新税法」)。於二零零七年十二月六日,中國國務院頒布了新税法的實施細則。新税法及實施細則由二零零八年一月一日起將若干附屬公司之税率由33%調整至25%。

根據中國法規,本集團若干中國附屬公司自其 首個經營獲利年度起兩年可獲豁免繳納中國 所得税,並於其後三年獲減免50%中國所得稅 (「稅務優惠」)。根據國務院關於實施企業所得 稅過渡優惠政策的通知(國發【2007】39號), 過去享有稅務優惠的公司會有五年過渡期,外 資企業的外資企業所得稅寬減仍然適用,直至 新稅法規定的五年過渡期屆滿為止。

9. TAXATION (continued)

As disclosed in previous financial statements, previously announced, protective assessments (the "Protective Assessments") totalling approximately HK\$58.6 million relating to years of assessment from 1997/98 to 2004/05 have been raised by the Hong Kong Inland Revenue Department (the "HKIRD") on the Group's subsidiaries, challenging the subsidiaries on its position that its profits are earned offshore and not subject to tax in Hong Kong. The subsidiaries lodged objections with the HKIRD against the Protective Assessments. The HKIRD agreed to hold over the tax claimed completely provided that the subsidiaries purchased tax reserve certificates or arranged a bank guarantee. The Group purchased tax reserve certificates of HK\$43.5 million (2008: HK\$42.9 million) in relation to years of assessment from 1997/98 to 2003/04 and arranged a bank guarantee of HK\$3.6 million in relation to vear of assessment 2004/05. The directors have been advised by the Companies' tax advisor that, based on the subsidiaries' current mode of operations, the offshore claim should represent a valid case to pursue since the subsidiaries' principal business was carried out outside of Hong Kong and most of its profits were derived outside Hong Kong. The Group, with the advice from its tax advisor, is working on an appropriate basis of settlement with the HKIRD and a tax provision of HK\$14.1 million (2008: HK\$14.1 million) has been made in the accounts accordingly. An announcement will be made once an appropriate basis of settlement has been agreed with the HKIRD and the extent of tax liability, if any, is known.

10. EARNINGS PER SHARE

The calculation of the basic earnings per share attributable to the equity holders of the Company for the year is based on the following data:

9. 税項(續)

如先前公佈,香港税務局(「香港税務局」)就 本集團附屬公司所作的離岸利得税税務申報提 出質疑,發出一九九七/一九九八至二零零四 /二零零五課税年度保障性利得税評税(「保 障性評稅」)合共約港幣58.6百萬元。本集團已 就香港税務局之保障性評税提出反對。香港税 務局同意緩繳所徵收之全數税款,惟該附屬公 司須購買儲税券及安排銀行擔保。本集團已就 一九九七/一九九八至二零零三/二零零四 課税年度購買金額為港幣43.5百萬元(二零零 八年:港幣42.9百萬元)之儲税券並就二零零 四/二零零五年課税年度安排港幣3.6百萬元 之銀行擔保。本公司董事已獲税務顧問提供意 見,根據有關附屬公司現時之業務模式,其主 要業務於香港以外進行及其主要利潤於香港以 外產牛。本集團於獲得其稅務顧問之意見後, 現正與香港税務局協定適當之償付基準,並已 於賬目中作出相應税項撥備港幣14.1百萬元 (二零零八年:港幣14.1百萬元)。一旦與香港 税務局協定適當之償付基準及税項負債金額 (如有),將另作公佈。

10. 每股溢利

本年度本公司股權持有人所佔每股基本溢利乃 按下列數據計算:

		2009 HK\$′M 港幣百萬元	2008 HK\$'M 港幣百萬元
Earnings:	溢利:		
Profit for the year attributable to the equity holders of the Company and earnings for the purposes of basic earnings per share	本公司股權持有人所佔 溢利及用以計算 每股基本盈利之溢利	24.6	17.5
Number of ordinary shares:	普通股份數目:		
		2009	2008
Number of ordinary shares for the purposes of basic earnings per share	用以計算每股基本盈利之 普通股股數	2,502,271,088	2,502,271,088

The computation of diluted earnings per share for the year ended March 31, 2009 and 2008 does not assume the exercise of the Company's outstanding share options as the exercise price of those options is higher than the average market price for shares for the year ended March 31, 2009 and 2008.

計算截至二零零九年三月三十一日止及二零零八年三月三十一日止兩個期間之每股攤薄後盈利時,並無假設本公司之尚未行使購股權獲行使,概因於該等購股權之行使價高於股份之平均市價。

11. PROPERTY, PLANT AND EQUIPMENT

11. 物業、機器及設備

		Land and buildings 土地及樓宇	Furniture, fixtures and equipment 傢俬、 裝置及設備	Motor vehicles 汽車	Plant and machinery 廠房設備 及機器	Construction in progress 在建工程	Total總額
		HK\$'M	HK\$'M	HK\$'M	HK\$'M	HK\$'M	HK\$'M
		港幣百萬元	港幣百萬元	港幣百萬元	港幣百萬元	港幣百萬元	港幣百萬元 ————
COST OR VALUATION	成本值或估值						
At April 1, 2007	於二零零七年四月一日	53.0	302.3	8.8	302.0	18.1	684.2
Currency realignment	匯兑調整	-	7.1	_	-	-	7.1
Additions	添置	-	27.2	0.4	13.9	1.0	42.5
Disposals	出售	-	(15.8)	(1.9)	(21.2)	-	(38.9)
Transfer	轉讓	_	12.6		-	(12.6)	
At March 31, 2008	於二零零八年三月三十一日	53.0	333.4	7.3	294.7	6.5	694.9
Currency realignment	匯兑調整	-	(9.5)	_	-	-	(9.5)
Additions	添置	-	17.3	0.7	12.2	0.6	30.8
Disposals	出售	-	(20.7)	(0.7)	(7.6)	-	(29.0)
Transfer	轉讓	_	7.1	-	_	(7.1)	
At March 31, 2009	於二零零九年三月三十一日	53.0	327.6	7.3	299.3	-	687.2
Comprising:	包括:						
At cost	按成本值	18.2	327.6	7.3	299.3	-	652.4
At valuation	按估值						
– 1993	九九三年	26.7	-	-	-	-	26.7
- 1994 	九九四年	8.1	_	_	_	_	8.1
		53.0	327.6	7.3	299.3	-	687.2
DEPRECIATION	折舊						
At April 1, 2007	於二零零七年四月一日	19.8	185.0	5.7	204.6	-	415.1
Currency realignment	匯兑調整	-	5.4	_	-	-	5.4
Provided for the year	本年度撥備	0.8	30.2	0.7	21.3	-	53.0
Eliminated on disposals	出售時抵銷	_	(12.3)	(1.3)	(17.9)	_	(31.5)
At March 31, 2008	於二零零八年三月三十一日	20.6	208.3	5.1	208.0	_	442.0
Currency realignment	匯兑調整	-	(7.8)	_	-	_	(7.8)
Provided for the year	本年度撥備	1.7	30.2	0.6	22.6	-	55.1
Eliminated on disposals	出售時抵銷	-	(15.4)	(0.5)	(5.9)	-	(21.8)
At March 31, 2009	於二零零九年三月三十一日	22.3	215.3	5.2	224.7	-	467.5
CARRYING VALUES	賬面值						
At March 31, 2009	於二零零九年三月三十一日	30.7	112.3	2.1	74.6	-	219.7
At March 31, 2008	於二零零八年三月三十一日	32.4	125.1	2.2	86.7	6.5	252.9

11. PROPERTY, PLANT AND EQUIPMENT (continued)

Owner-occupied leasehold land is included in property, plant and equipment because the allocation between the land portion and building portion cannot be made reliably.

The carrying values of the Group's property interests comprise:

11. 物業、機器及設備(續)

因無法將業主自用租賃土地可靠地分為土地部份及樓宇部份,故業主自用租賃土地乃包括在物業、機器及設備之內。

本集團之物業權益賬面值如下:

		2009 HK\$'M 港幣百萬元	2008 HK\$'M 港幣百萬元
Properties held under medium-term leases in Hong Kong Property held under a long-term lease	按中期租約於香港持有 之物業 按長期租約於中國持有	29.3	31.0
in the PRC	之物業	1.4	1.4
		30.7	32.4

If the Group's land and buildings had not been revalued, they would have been included in these consolidated financial statements at historical cost less accumulated depreciation of HK\$11.2 million (2008: HK\$11.9 million).

At the balance sheet date, the carrying value of property, plant and equipment held under finance leases was HK\$10.0 million (2008: HK\$9.3 million).

倘本集團之土地及樓宇未有重估,則按歷史 成本值減累積折舊港幣11.2百萬元(二零零八 年:港幣11.9百萬元)於綜合財務報表列賬。

於結算日,以財務租約持有之物業、機器及設備之賬面值為港幣10.0百萬元(二零零八年:港幣9.3百萬元)。

12. INTANGIBLE ASSETS

12. 無形資產

		Product development costs 產品開發成本 HK\$'M 港幣百萬元	Patents and trademarks 專利及商標 HK\$'M 港幣百萬元	Total 總額 HK\$'M 港幣百萬元
COST	成本值			
At April 1, 2007	於二零零七年四月一日	312.2	7.5	319.7
Additions	添置 ————————————————————————————————————	37.8		37.8
At March 31, 2008	於二零零八年三月三十一日	350.0	7.5	357.5
Additions	添置	33.4	0.7	34.1
At March 31, 2009	於二零零九年三月三十一日	383.4	8.2	391.6
AMORTISATION	攤 銷			
At April 1, 2007	於二零零七年四月一日	233.3	2.6	235.9
Amortised for the year	本年度攤銷	42.9	0.6	43.5
At March 31, 2008	於二零零八年三月三十一日	276.2	3.2	279.4
Amortised for the year	本年度攤銷	32.8	0.6	33.4
At March 31, 2009	於二零零九年三月三十一日	309.0	3.8	312.8
CARRYING VALUES	賬面值			
At March 31, 2009	於二零零九年三月三十一日	74.4	4.4	78.8
At March 31, 2008	於二零零八年三月三十一日	73.8	4.3	78.1
	which have finite useful lives, line basis over the following	以上無形資產, 以直線法攤銷	之可用年期有限, :	乃按以下期間
Product development cost	2 years	產品開發成本		2年
Patents and trademarks	10 years	專利及商標		10年

13. GOODWILL

13. 商譽

		港幣百萬元
At April 1, 2007	於二零零七年四月一日	34.0
Currency realignment	匯兑調整	0.6
At March 31, 2008	於二零零八年三月三十一日	34.6
Currency realignment	匯兑調整	(0.6)
At March 31, 2009	於二零零九年三月三十一日	34.0

For the purpose of impairment review, goodwill set out above is allocated to two individual cash generating units ("CGUs"): LCD consumer electronic products unit and telecommunications products unit.

就減值檢討而言,上列商譽乃分配予兩個獨立 之創現單位:液晶體顯示電子消費產品單位及 電訊產品單位。

The carrying amount of goodwill as at March 31, 2009 allocated to these units are as follows:

商譽於二零零九年三月三十一日之賬面值分配 予該等單位之情況如下:

> HK\$'M 港幣百萬元

HK\$'M

LCD consumer electronic products unit	液晶體顯示電子消費產品單位	
("CGU A")	(「創現單位甲」)	17.7
Telecommunications products unit ("CGU B")	電訊產品單位(「創現單位乙」)	16.3

34.0

During the year ended March 31, 2009, management of the Group determines that there are no impairments of any

of its CGUs containing goodwill. The recoverable amounts of the CGU A and CGU B have

been determined based on a value in use calculation. That calculation uses cash flow projections based on financial budgets approved by management for the next year and for the following four years based on a steady growth rate of 10% per annum. Cash flows beyond the five-year period are extrapolated using zero growth rate. Management estimates discount rate of 7% (2008: 8%) for both the CGUs using a risk-free-rate, the market return and company specific factors. The key assumptions are based on the estimation on the historical annual growth rates of respective CGU and relevant industry growth forecasts and does not exceed the average long-term growth rate for the relevant industry. Changes in the selling prices and direct costs are based on past practices and expectations of future changes in the market.

截至二零零九年三月三十一日止年度,本集團 之管理層認定其包含商譽之創現單位概無出現 減值。

創現單位甲與創現單位乙之可收回金額已根 據使用價值計算法而釐定。該計算法用上本集 團根據管理層批核之來年及未來四年財務預 算編製的現金流量預測,再根據一穩定增長率 10%,未來五年後之現金流量則以零增長推 算。管理層以無風險利率、市場回報及公司之 具體因素來估計合適之貼現率為7%(二零零八 年:8%),此乃根據有關創現單位歷來之年增 長率及行業增長預測而估算,而並沒有超出行 業內平均長遠增長率。售價與直接成本之變動 乃根據以往之慣例及對未來市場變動之預期而 得出。

14. LONG-TERM BANK DEPOSIT

14. 長期銀行存款

		2009 HK\$′M 港幣百萬元	2008 HK\$'M 港幣百萬元
Deposit placed with – AAA-rated* institution	存於下列機構之存款 - 獲AAA評級*機構	-	117.0

^{*} According to Moody's Investors Service.

* 根據穆迪投資服務公司之評級。

The long-term deposit comprises:

長期存款之組合如下:

Principal amount 本金	Maturity date 到期日	Effective interest rate 實際利率		Carrying amount 賬面值	
				2008 HK\$′M 港幣百萬元	
US\$15 million 15百萬美元	May 14, 2008 二零零八年五月十四日	0.924%	-	117.0	

The balance represented US dollar denominated deposit placed with a financial institution with a tenor of less than five years. The interest yield is linked to changes in London Inter-Bank Offered Rate ("LIBOR"). Deposit may not yield any interest if LIBOR is not within a specified range.

The deposit carried a level of risk where interest to be earned from the deposit could be nil if certain conditions based on formulae linked to LIBOR are not met. The Group intended to hold these deposits until maturity unless they are called by the bank before maturity and in either case the principal value will be received in full. During the year ended March 31, 2009, the bank deposit was matured.

該等金額指多項存放於財務機構存款期為五 年或以下之美元高息存款,其利息收益與倫敦 銀行同業拆息之變動掛鈎。倘若倫敦銀行同業 拆息超出指定範圍,則不會自存款賺取任何利 息。

該等存款某程度上附帶風險,即倘未能達成以 與倫敦銀行同業拆息掛鈎之公式為基準的若干 條件,則存款可能不會賺取任何利息。除非銀 行於該等存款到期日前贖回存款,否則本集團 擬持有存款至到期日,而在上述兩個情況下均 可全數收回本金。年內,該銀行存款已到期。

15. DEFERRED TAXATION

The followings are the major deferred tax liabilities and assets recognised and movements thereon during the current and prior reporting periods:

15. 遞延税項

下表載列於本期間及過往申報期間已確認之主要遞延稅項負債與資產及其變動:

		Accelerated	Product	Revaluation		Unrealised	
			development	of		profits on	
		depreciation 加速	costs 產品	properties	Tax losses	inventories 存貨之	Total
		税項折舊	開發成本	物業重估	税項虧損	未變現溢利	總額
		HK\$'M	HK\$'M	HK\$'M	HK\$'M	HK\$'M	HK\$'M
		港幣百萬元	港幣百萬元	港幣百萬元	港幣百萬元	港幣百萬元	港幣百萬元
At April 1, 2007	於二零零七年四月一日	(11.9)	(13.8)	(5.9)	72.8	14.5	55.7
Currency realignment	匯率調整	_	-	_	3.5	-	3.5
(Charge) credit to income	本年度內(扣除)計入收益						
for the year		5.8	6.9	-	(40.4)	(0.3)	(28.0)
At March 31, 2008	於二零零八年三月三十一日	(6.1)	(6.9)	(5.9)	35.9	14.2	31.2
Currency realignment	匯率調整	-	-	-	(1.8)	-	(1.8)
(Charge) credit to income	本年度內(扣除)計入收益						
for the year		(0.3)	(0.1)	-	(0.9)	(0.6)	(1.9)
Effect of change in tax rate	税率改變之效應	0.5	0.5	0.3	(0.7)	_	0.6
At March 31, 2009	於二零零九年三月三十一日	(5.9)	(6.5)	(5.6)	32.5	13.6	28.1

For the purpose of balance sheet presentation, certain deferred tax assets and liabilities have been offset. The following is the analysis of the deferred tax balances for financial reporting purposes:

本集團已抵銷若干遞延税項資產及負債,以呈 列資產負債表。財務申報之遞延税項金額分析 如下:

		2009 HK\$'M 港幣百萬元	2008 HK\$'M 港幣百萬元
Deferred tax assets Deferred tax liabilities	遞延税項資產 遞延税項負債	45.8 (17.7)	49.1 (17.9)
		28.1	31.2

15. DEFERRED TAXATION (continued)

By reference to financial budgets, management believes that there will be sufficient future profits or taxable temporary differences available in the future for the realisation of the deferred tax assets.

At the balance sheet date, the Group has unutilised tax losses of HK\$796.4 million (2008: HK\$827.6 million) available for offset against future profits. A deferred tax asset has been recognised in respect of HK\$197.0 million (2008: HK\$205.1 million) of such losses. No deferred tax asset has been recognised in respect of the remaining HK\$599.4 million (2008: HK\$622.5 million) due to the unpredictability of future profit streams. Included in the unrecognised tax losses are losses of HK\$128.3 million (2008: HK\$139.0 million expire in the years of 2008 to 2027) that will expire in the years of 2009 to 2027. Other losses may be carried forward indefinitely.

15. 搋延税項(續)

管理層參考過財務預算後,相信將有足夠之未 來溢利或未來將有應課税暫時差異可使遞延税 項資產實現。

於結算日,本集團有尚未動用税項虧損港幣796.4百萬元(二零零八年:港幣827.6百萬元)可供抵銷日後溢利,當中港幣197.0百萬元(二零零八年:港幣205.1百萬元)已確認為遞延税項資產。由於未能確定未來溢利來源,故餘下港幣599.4百萬元(二零零八年:港幣622.5百萬元)並無確認為遞延税項資產。未確認稅項虧損包括將於二零零九年至二零二七年期間到期之虧損港幣128.3百萬元(二零零八年:港幣139.0百萬元將於二零零八年至二零二七年期間到期)。其他虧損可無限期結轉。

16. INVENTORIES

16. 存貨

		2009 HK\$'M 港幣百萬元	HK\$'M
Raw materials	原料	65.9	77.2
Work in progress	在製品	4.2	16.7
Finished goods	製成品	179.0	191.8
		249.1	285.7

17. TRADE AND OTHER RECEIVABLES

The Group allows its trade customers a credit period normally ranging from letter of credit at sight to 60 days open account to customers with long business relationship and strong financial position.

17. 應收賬款及其他應收款項

本集團給予貿易客戶之信貸期一般由以信用狀即付至給予與本集團建立長久業務關係及財政狀況穩固之客戶賒賬期60日不等。

		2009 HK\$′M 港幣百萬元	2008 HK\$'M 港幣百萬元
The following is an aged analysis of trade receivables (net of allowance for doubtful debts) at the balance sheet date:	下列為於結算日應收賬款 (扣除呆賬撥備)之賬齡 分析:		
Not yet due	尚未逾期	162.1	296.2
Overdue less than 30 days	逾期不足30日	28.7	14.2
Overdue 31 to 90 days	逾期31日至90日	12.6	38.7
Overdue more than 90 days	逾期超過90日	22.3	15.9
		225.7	365.0
Other receivables	其他應收款項	80.6	71.9
		206.2	426.0
		306.3	436.9

Included in the Group's trade receivable balance are debtors with aggregate carrying amount of HK\$63.6 million (2008: HK\$68.8 million) which are past due at the reporting date for which the Group has not provided for impairment loss. The Group does not hold any collateral over these balances. The average age of these receivables is 47.9 days (2008: 63.0 days).

The Group will normally provide fully for all receivables overdue 90 days because historical experiences is such that receivables that are past due 90 days are generally not recoverable, except for some major customers with longer credit terms at the discretion of the directors.

本集團之應收賬款結餘包括賬面值合共港幣63.6百萬元(二零零八年:港幣68.8百萬元)並於報告日期已過期之應收賬款,而本集團並無就該等應收賬款作出減值虧損撥備。本集團並無就該等結餘持有任何抵押品。該等應收賬款之平均賬齡為47.9日(二零零八年:63.0日)。

根據過往經驗,逾期90日之應收款項通常無法收回,故此本集團會悉數為所有逾期90日以上之應收款項作出撥備,惟若干信貸期較長之主要客戶則由董事酌情決定。

17. TRADE AND OTHER RECEIVABLES (continued)

Movement in the allowance for doubtful debts on trade receivables:

17. 應收賬款及其他應收款項(續)

應收賬款呆賬撥備之變動:

		2009 HK\$′M 港幣百萬元	2008 HK\$'M 港幣百萬元
Balance at beginning of the year Impairment losses (reversal of impairment losses) recognised in respect of trade receivables	減值虧損(撥回)	0.9	1.9
Amount written off as uncollectible Balance at end of the year	撤銷為不可收回之款額年終結餘	1.3	0.9

The balance of the allowance for doubtful debts are individually impaired trade receivables which have been overdue 90 days and/or have no material transactions with the Group during the year. The Group does not hold any collateral over these balances.

呆賬撥備結餘為個別減值及已逾期90日或/及 與本集團並無重大交易之應收賬款。本集團並 無就該等結餘持有任何抵押品。

The fair value of the Group's trade and other receivables at March 31, 2009 approximates the corresponding carrying amount.

本集團於二零零九年三月三十一日之應收賬款 及其他應收款項之公平價值與相應之賬面值相 若。

18. BANK BALANCES AND CASH

Bank balances and cash comprise cash held by the Group and short-term bank deposits with an original maturity of three months or less and carried prevailing market interest rate for a range of 0.1% to 4.0% (2008: 0.5% to 5.6%) per annum. The fair value of the Group's bank balances and cash at March 31, 2009 approximates the corresponding carrying amount.

18. 銀行結餘及現金

銀行結餘及現金包括本集團持有之現金及短期銀行存款,有關存款之原到期日為三個月或以下,按通行市場利率計息,年利率介乎0.1厘至4.0厘(二零零八年:0.5厘至5.6厘)。本集團於二零零九年三月三十一日之銀行結餘及現金之公平價值與相應之賬面值相若。

19. TRADE AND OTHER PAYABLES

19. 應付賬款及其他應付款項

		2009 HK\$′M 港幣百萬元	2008 HK\$'M 港幣百萬元
The following is an aged analysis of trade payables at the balance sheet date:	下列為於結算日應付賬款之 賬齡分析:		
Not yet due	尚未逾期	45.2	57.9
Overdue less than 30 days	逾期不足30日	24.7	48.2
Overdue 31 to 90 days	逾期31日至90日	7.7	4.8
Overdue more than 90 days	逾期超過90日	11.8	5.7
		89.4	116.6
Other payables	其他應付款項	130.5	206.5
		219.9	323.1

20. BILLS PAYABLE

The bills payables are aged within 3 months (2008: within 3 months). The fair values of the Group's bills payables at March 31, 2009 approximate their corresponding carrying amounts.

21. OBLIGATIONS UNDER FINANCE LEASES

It is the Group's policy to lease certain of its fixtures and equipment under finance leases. The lease term is in the range of a period of 2 to 5 years. Interest rates underlying all obligations under finance leases are fixed at respective contract dates ranging from 7% to 8%. These leases have no terms of renewal or purchase options and escalation clauses. No arrangements have been entered into for contingent rental payments.

20. 應付票據

應付票據之賬齡在三個月以內(二零零八年: 三個月以內)。於二零零九年三月三十一日, 本集團應付票據之公平價值與相應之賬面值相 若。

21. 財務租約債務

本集團之政策為以財務租約租賃若干裝置及設備。租期介乎2至5年。所有財務租約債務之相關利率乃於有關訂約日期訂定為7厘至8厘不等。有關租約不設續租條款,亦無購入選擇權及調整租金之條款。並無就或然租約付款訂立任何安排。

Present value

		Minii lease pa 最低租	yments	of mir lease pa 最低租約作	yments
		2009 HK\$'M 港幣百萬元	2008 HK\$'M 港幣百萬元	2009 HK\$'M 港幣百萬元	2008 HK\$'M 港幣百萬元
Amount payable under finance leases:	根據財務租約應付 之數額:				
Within one year Between one to two years	一年之內 一年與兩年之間	3.7 1.5	3.5 4.5	3.5 1.4	3.1 4.3
Less: Future finance charges	減:未來財務費用	5.2 (0.3)	8.0 (0.6)	4.9 _	7.4
Present value of lease obligations	租約債務之現值	4.9	7.4	4.9	7.4
Less: Amount due within one year shown under current liabilities	減:須於一年內償還 而列入流動負債 之數額			(3.5)	(3.1)
Amount due after one year	須於一年後償還之數額			1.4	4.3

The fair value of the Group's finance lease obligations determined based on the present value of the estimated future cash flows discounted using the prevailing market rate at the balance sheet date approximates to their carrying amount.

本集團財務租約債務之公平價值乃以結算日之 通行市場利率,將估計未來現金流量貼現得出 之現值而釐定。本集團財務租約債務之公平價 值與相應之賬面值相若。

22. FORWARD CONTRACT LIABILITIES

22. 遠期合約負債

		2009 HK\$′M 港幣百萬元	2008 HK\$'M 港幣百萬元
Forward foreign exchange contracts	遠期外匯合約	4.4	0.2

In the current year, the Group has used currency derivatives to hedge significant future transactions and cash flows. The Group is party to a variety of foreign currency forward contracts in the management of its foreign exchange rate exposures. The instruments purchased are primarily denominated in the currencies of the Group's principal markets.

於本年度,本集團以貨幣衍生工具來為主要之 未來交易及現金流量進行對沖。本集團訂立不 同之遠期外匯合約以管控匯率風險。所購入之 工具主要以本集團主要市場的貨幣計值。

The ranges of the total nominal amounts of the outstanding forward foreign exchange contracts to which the Group is committed at the balance sheet dates are as follows:

由本集團訂立而仍未到期之遠期外匯合約於結 算日之總面額的範圍如下:

At March 31, 2009	於二零零九年三月三十一日
At Warch 31, 2009	が一令令ルサニ月ニT一口

Notional amount 名義金額	M aturity 到期日	Exchange rates 匯率
Sell EURO 13,500,000 in aggregate	April 22, 2009 to July 2, 2009	USD/EURO 1.2729 to 1.4595
洁出合共13,500,000歐羅	二零零九年四月二十二日至 二零零九年七月二日	美元/歐羅1.2729至1.4595
Sell AUD 10,000,000 in aggregate	April 17, 2009 to April 20, 2009	USD/AUD 0.6483 to 0.6625
沽出合共10,000,000澳元	二零零九年四月十七日至 二零零九年四月二十日	美元/澳元0.6483至0.6625
Sell GBP 5,000,000	June 19, 2009	USD/GBP 1.4046
沽出5,000,000英鎊	二零零九年六月十九日	美元/英鎊1.4046
At March 31, 2008	於二零零八年三月三十一日	
Notional amount	Maturity	Exchange rates
名義金額	到期日	匯率
Sall Euro 880 000 in aggregato	April 17, 2008 to May 19, 2008	USD/EURO 1.5500 to 1.5515
Sell Euro 880,000 in aggregate 沽出合共880,000歐羅	二零零八年四月十七日至 二零零八年五月十九日	美元/歐羅1.5500至1.5515

The above foreign exchange contracts will be settled in net amount on maturity date.

以上外匯合約於到期日將以淨額結算。

At March 31, 2009, the fair value of the Group's currency derivatives is estimated to be HK\$4.4 million (2008: HK\$0.2 million). These amounts are based on valuation measured using quoted forward exchange rates provided by the counterparty financial institutions and banks.

於二零零九年三月三十一日,本集團之貨幣衍生工具之估計公平價值為港幣4.4百萬元(二零零八年:港幣0.2百萬元),有關金額乃根據財務機構及銀行於結算日就相等投資工具所提供之市場報價而得出。

22. FORWARD CONTRACT LIABILITIES (continued)

During the year, gain arising from changes in the fair value of the Group's currency derivatives amounting to HK\$13.5 million (2008: losses arising from changes in fair value of forward contracts amounting to HK\$25.8 million) have been recognised in the consolidated income statement in the year.

22. 遠期合約負債(續)

年內,本集團貨幣衍生工具公平價值變動收益 為港幣13.5百萬元(二零零八年:遠期合約之 公平價值變動虧損為港幣25.8百萬元),已於 本年度之綜合收益表扣除。

23. BANK LOANS

23. 銀行貸款

		2009 HK\$′M 港幣百萬元	2008 HK\$′M 港幣百萬元
Bank loans Bank overdrafts	銀行貸款 銀行透支	330.6 18.6	379.8 12.6
		349.2	392.4
Carrying amount repayable: On demand or within one year More than one year, but not exceeding two years	須於以下年期償還之賬面金額: 應要求或一年內 一年以上,但不超過兩年	349.2	313.9 78.5
Less: Amounts due within one year shown under current liabilities	減:一年內到期款項(於流動 負債項下呈列)	349.2 (349.2)	392.4 (313.9)
		_	78.5

The bank loans and bank overdrafts are unsecured and denominated in Hong Kong Dollars, the functional currency of the relevant group entities. They carry interest rate at Hong Kong Interbank Offered Rate plus 0.55% to 2% (2008: 0.40% to 0.80%) per annum. The fair value of the bank loans approximates the corresponding carrying amount.

The effective interest rates (which are also equal to contracted interest rates) on the bank loans ranged from 1.00% to 6.73% (2008: 1.70% to 6.21%). The bank overdrafts carry interest rate ranged from 3.67% to 9.87% (2008: 6.25% to 6.75%) per annum.

有關銀行貸款及銀行透支為無抵押及以港幣此種有關集團實體之功能貨幣計值。有關銀行貸款及銀行透支按香港銀行同業拆息加0.55厘至2厘(二零零八年:0.40厘至0.80厘)之年利率計息。銀行貸款之公平價值與相應之賬面值相若。

有關銀行貸款之實際利率(亦相等於訂約利率)介乎1.00厘至6.73厘(二零零八年:1.70厘至6.21厘)。銀行透支按介乎3.67厘至9.87厘(二零零八年:6.25厘至6.75厘)之年利率計息。

24. SHARE CAPITAL

24. 股本

		Number of shares 股份數目	Amount 金額 HK\$'M 港幣百萬元
Authorised:	法定股本:		
At April 1, 2007, March 31, 2008	於二零零七年四月一日、		
and March 31, 2009	二零零八年三月三十一日		
	及二零零九年三月三十一日		
– ordinary shares of HK\$0.10 each	-每股面值港幣0.10元		
	之普通股份	3,500,000,000	350.0
– ordinary shares of US\$0.10 each	-每股面值0.10美元		
	之普通股份	10,000	_
Issued and fully paid:	已發行及繳足股本:		
At April 1, 2007, March 31, 2008	於二零零七年四月一日、		
and March 31, 2009	二零零八年三月三十一日		
	及二零零九年三月三十一日		
– ordinary shares of HK\$0.10 each	一每股面值港幣0.10元		
	之普通股份	2,502,271,088	250.2

25. SHARE OPTION SCHEMES

The Group offers share options to attract, motivate and retain key employees who contribute to the growth of the Group. At the special general meeting held on August 28, 2002, the Company adopted a share option scheme ("2002 IDT International Option Scheme").

The Company's subsidiary, IDT Holdings (Singapore) Limited ("IDTS"), has operated a share option scheme (referred to as the "IDTS Option Scheme") in the year and was terminated on August 12, 2008.

The terms of each option scheme are described below:

(A) 2002 IDT International Option Scheme

The 2002 IDT International Option Scheme was adopted on August 28, 2002 and will continue in operation for a maximum of ten years from such date.

Pursuant to this scheme, the board of directors of the Company offered to grant options to selected eligible participants, including full-time employees and full-time executive directors of the Company or employees or any of its subsidiaries.

At March 31, 2009, the number of shares in respect of which options had been granted and remained outstanding under this scheme was 25,992,000 (2008: 36,882,000), representing 1.0% (2008: 1.5%) of the shares of the Company in issue at that date.

The limit on the total number of shares which may be issued upon exercise of all outstanding options granted and yet to be exercised under the 2002 IDT International Option Scheme, together with all outstanding options granted and yet to be exercised under any other share option scheme(s) of the Company, must not exceed 30% of the number of the Company's issued shares from time to time. Subject always to the aforesaid overall 30% limit, the total number of shares which may be issued upon exercise of all options to be granted, together with all options to be granted under other share option scheme(s) of the Company, must not exceed 207,179,540 shares, representing 10% of the issued share capital of the Company as at August 28, 2002, the adoption date of the 2002 IDT International Option Scheme. Such 10% limit may be refreshed or exceeded if approved by shareholders in general meeting subject always to the aforesaid overall 30% limit.

25. 購股權計劃

本集團藉購股權以吸引、激勵及挽留對本集團 增長作出貢獻之主要僱員。本公司於二零零二 年八月二十八日舉行之股東特別大會上採納新 設立之購股權計劃(「二零零二年萬威國際購股 權計劃」)。

本年度內,本公司附屬公司IDT Holdings (Singapore) Limited(「IDTS」)設立購股權計劃(以下稱為「IDTS購股權計劃」),並於二零零八年八月十二日終止。

各項購股權計劃之條款載述如下:

(A) 二零零二年萬威國際購股權計劃

二零零二年萬威國際購股權計劃於二零零 二年八月二十八日獲採納,並將於該日起 維持生效至長達十年。

根據此計劃,本公司董事會可向選定之合 資格參與者提呈授予購股權,此等參與者 可以為本公司之全職僱員及全職執行董 事,或其任何附屬公司之僱員。

於二零零九年三月三十一日,根據此計劃已授出而仍未行使之購股權所涉及之股份數目為25,992,000股(二零零八年:36,882,000股),相當於本公司於當日之已發行股份的1.0%(二零零八年:1.5%)。

因行使根據二零零二年萬威國際購股權計 劃授出但尚未行使之所有已發行購股權, 以及根據本公司任何其他購股權計劃授出 但尚未行使之所有購股權而可能發行之股 份總數,最多不得超過本公司其時之已發 行股份數目之30%。在時刻受上文所述整 體30%限額限制下,因行使所有將授出之 購股權,以及根據本公司其他購股權計劃 將授出之所有購股權而可能發行之股份總 數,不得超過207,179,540股股份,佔本 公司於二零零二年八月二十八日(即二零 零二年萬威國際購股權計劃之採納日期) 之已發行股本之10%。倘獲股東於股東大 會批准,該10%限額可予更新或可授出超 過該限額的購股權,惟時刻受上文所述整 體30%限額限制。

25. SHARE OPTION SCHEMES (continued)

(A) 2002 IDT International Option Scheme (continued)

The total number of the Company's shares issued and which may be issued upon exercise of all options granted to a participant in any 12-month period immediately preceding the date of grant shall not exceed 1% of the number of shares in issue as at date of such grant. If the grant of options is offered to a substantial shareholder or an independent non-executive director of the Company or any of their respective associates, the total number of the Company's shares issued and which may be issued to such participant upon exercise of all options granted in any 12-month period up to and including the date of grant shall not exceed 0.1% of the number of shares then in issue and having an aggregate value in excess of HK\$5,000,000.

The subscription price for an option granted under the 2002 IDT International Option Scheme shall be the highest of (i) the closing price of the Company's shares on the date of grant; (ii) the average closing price of the shares for the five business days immediately preceding the date of grant; and (iii) the nominal value of a share.

The vesting period of the share option is from the date of grant until the commencement of the exercise period.

An offer for grant of an option under this scheme must be accepted within 28 days from the date of offer, and HK\$1 is payable as consideration on acceptance. An option shall be exercisable during the period as determined by the board of directors of the Company or its authorised committee, which shall commence on a date after the expiry of a 6-month period after the date of grant and not exceed 10 years from the date of such grant.

25. 購股權計劃(續)

(A) 二零零二年萬威國際購股權計劃(續)

於緊接授出日期前任何十二個月期間,因行使授予任何一名參與者之所有購股權所發行及可能發行之本公司股份總數,不得超過授出購股權當日之已發行股份數數立主,執行董事或彼等各自之任何聯繫人士建議授予購股權,則於截至授出日期(包括孩子)此任何十二個月期間,因行使已該名時入上任何十二個月期間,因行使予該名時入時,直接發行及可能發行予。 與者之本公司股份總數,不得超過港幣5,000,000元。

根據二零零二年萬威國際購股權計劃授出 之購股權之認購價相當於下列最高者:(i) 本公司股份於授出日期之收市價;(ii)股份 於緊接授出日期前五個營業日之平均收市 價;及(iii)股份之面值。

購股權之歸屬期由授出日期開始,直至行 使期間開始為止。

根據此計劃要約授出之購股權必須於要約日期起計28日內獲接納,並須於接納時支付港幣1元作為代價。購股權可於本公司董事會或經其授權之委員會所釐定之期間內予以行使,即由授出日期後六個月期間屆滿當日開始,至該授出日期起計十年內屆滿。

25. SHARE OPTION SCHEMES (continued)

(A) 2002 IDT International Option Scheme (continued)

The movements of share options under the 2002 IDT International Option Scheme during the year ended March 31, 2009 and the balances at March 31, 2009 are set out below:

25. 購股權計劃(續)

(A) 二零零二年萬威國際購股權計劃(續)

二零零二年萬威國際購股權計劃下之購股權於截至二零零九年三月三十一日止年度之變動情況及於二零零九年三月三十一日之數目結餘如下:

Number of share options 購股權數目

n. d.	Date (e de la constant	Exercise price	Outstanding at	Granted during	Exercised during	Lapsed/ cancelled during	Outstanding at	Fair value at date of grant
Participants	Date of grant	Exercisable period	per share	4.1.2008 於二零零八年	the year	the year	the year 年內	3.31.2009 於二零零九年	per share 於授出日期
參與者	授出日期	行使期間	每股行使價 HK \$ 港幣元	四月一日尚未行使	年內授出	年內獲行使	失效 <i>/</i> 註銷	三月三十一日 尚未行使	之每股公平價值 公平價值 HKS
Directors	11.30.2005	12.1.2006 to 11.30.2015	0.529	11,440,000	-	-	2,080,000	9,360,000	
董事	2.1.2008	12.1.2006 至 11.30.2015 2.1.2009 to 1.31.2018	0.310	1,000,000	_	_	_	1,000,000	
	2.1.2008	2.1.2009 至 1.31.2018 2.1.2010 to 1.31.2018	0.310	1,000,000	_	_	_	1,000,000	
	2.1.2008	2.1.2010 至 1.31.2018 2.1.2011 to 1.31.2018	0.310	1,000,000	_	_	_	1,000,000	
Employees	5.21.2003	2.1.2011 至 1.31.2018 5.21.2005 to 5.20.2013	0.798	260,000	-	_	260,000	_	
Employees 僱員	5.21.2003	5.21.2005 至 5.20.2013 5.21.2006 to 5.20.2013	0.798	260,000	_	_	260,000	_	
	11.12.2004	5.21.2006 至 5.20.2013 11.13.2005 to 11.12.2014	1.788	260,000	-	_	260,000	-	
	11.12.2004	11.13.2005 至 11.12.2014 11.13.2007 to 11.12.2014	1.788	260,000	_	_	260,000	_	
	11.28.2005	11.13.2007 至 11.12.2014 11.29.2006 to 11.28.2015	0.548	1,612,000	_	_	780,000	832,000	
	11.28.2005	11.29.2006 至 11.28.2015 11.29.2007 to 11.28.2015	0.548	6,136,000	_	_	1,820,00	4,316,000	
	11.28.2005	11.29.2007 至 11.28.2015 11.29.2008 to 11.28.2015	0.548	4,654,000	_	_	1,170,000	3,484,000	
	10.4.2006	11.29.2008 至 11.28.2015 10.5.2008 to 10.4.2016	0.492	1,750,000	_	_	1,750,000	-	
	10.4.2006	10.5.2008 至 10.4.2016 10.5.2009 to 10.4.2016	0.492	1,750,000	_	_	1,750,000	_	
	7.6.2007	10.5.2009 至 10.4.2016 7.6.2009 to 7.5.2017	0.449	1,250,000	_	_	1,250,000	_	
	7.6.2007	7.6.2009 至 7.5.2017 7.6.2010 to 7.5.2017	0.449	1,250,000	_	_	1,250,000	_	
	8.20.2007	7.6.2010 至 7.5.2017 8.20.2009 to 8.19.2017	0.315	1,250,000	_	_	-	1,250,000	
	8.20.2007	8.20.2009 至 8.19.2017 8.20.2010 to 8.19.2017	0.315	1,250,000	_	_	_	1,250,000	
	3.3.2008	8.20.2010 至 8.19.2017 3.3.2010 to 3.2.2018	0.310	250,000	_	_	_	250,000	
	3.3.2008	3.3.2010 在 3.2.2018 3.3.2011 to 3.2.2018	0.310	250,000	_	_	_	250,000	
	5.14.2008	3.3.2011 至 3.2.2018 5.14.2010 to 5.13.2018	0.315	230,000	250,000		_	250,000	0.14
	5.14.2008	5.14.2010 to 5.13.2018 5.14.2010 至 5.13.2018 5.14.2011 to 5.13.2018	0.315	_	250,000	_	_	250,000	0.15
		5.14.2011 至 5.13.2018		_		_	-		
	7.2.2008	7.2.2010 to 7.1.2018 7.2.2010 至 7.1.2018	0.301		200,000	_		200,000	0.14
	7.2.2008	7.2.2011 to 7.1.2018 7.2.2011 至 7.1.2018	0.301	-	200,000	_	-	200,000	0.14
	11.7.2008	11.7.2010 to 11.6.2018 11.7.2010 至 11.6.2018	0.134	-	150,000	-	_	150,000	0.06
	11.7.2008	11.7.2011 to 11.6.2018 11.7.2011 至 11.6.2018	0.134	-	150,000	-	_	150,000	0.06
	1.15.2009	1.15.2011 to 1.14.2019 1.15.2011 至 1.14.2019	0.169	-	400,000	_	-	400,000	0.08
	1.15.2009	1.15.2012 to 1.14.2019 1.15.2012 至 1.14.2019	0.169	-	400,000	-	-	400,000	0.082
				36,882,000	2,000,000	-	12,890,000	25,992,000	
Exercisable at the end of the year 於年結時可行使								18,992,000	
Weighted average exercise price 加權平均行使價				HK\$0.513 港幣0.513元	HK\$0.227 港幣0.227元	-	HK \$ 0.571 港幣0.571元	HK\$0.462 港幣0.462元	

25. SHARE OPTION SCHEMES (continued)

(A) 2002 IDT International Option Scheme (continued)

The movements of share options under the 2002 IDT International Option Scheme during the year ended March 31, 2008 and the balances at March 31, 2008 are set out below:

25. 購股權計劃(續)

(A) 二零零二年萬威國際購股權計劃(續)

二零零二年萬威國際購股權計劃下之購股權於截至二零零八年三月三十一日止年度之變動情況及於二零零八年三月三十一日之數目結餘如下:

Number of share options 購股權數目

Participants	Date of grant	Exercisable period	Exercise price per share	Outstanding at 4.1.2007 於二零零七年	Granted during the year	Exercised during the year	Lapsed/ cancelled during the year 年內	Outstanding at 3.31.2008 於二零零八年	Fair value at date of grant per share 於授出日期
參與者	授出日期	行使期間	每股行使價 HK \$ 港幣元	四月一日 尚未行使	年內授出	年內獲行使	失效 <i>/</i> 註銷	三月三十一日 尚未行使	每股之 公平價值 HK\$ 港幣元
Directors	11.30.2005	12.1.2006 to 11.30.2015	0.529	11,440,000				11,440,000	761070
董事	*2.1.2008	12.1.2006 在 11.30.2015 12.1.2006 至 11.30.2015 2.1.2009 to 1.31.2018	0.310	- 11,440,000	1,000,000	_	_	1,000,000	0.142
	*2.1.2008	2.1.2009 在 1.31.2018 2.1.2010 to 1.31.2018							
		2.1.2010 至 1.31.2018	0.310	-	1,000,000	_	-	1,000,000	0.147
	*2.1.2008	2.1.2011 to 1.31.2018 2.1.2011 至 1.31.2018	0.310	-	1,000,000	-	-	1,000,000	0.151
Employees	5.21.2003	5.21.2005 to 5.20.2013	0.798	260,000	-	-	-	260,000	
僱員	5.21.2003	5.21.2005 至 5.20.2013 5.21.2006 to 5.20.2013	0.798	260,000	-	-	-	260,000	
	10.7.2004	5.21.2006 至 5.20.2013 10.8.2007 to 10.7.2014	1.808	260,000	-	-	260,000	-	
	11.12.2004	10.8.2007 至 10.7.2014 11.13.2005 to 11.12.2014	1.788	520,000	-	-	260,000	260,000	
	11.12.2004	11.13.2005 至 11.12.2014 11.13.2007 to 11.12.2014	1.788	520,000	-	-	260,000	260,000	
	11.28.2005	11.13.2007 至 11.12.2014 11.29.2006 to 11.28.2015	0.548	2,132,000	-	-	520,000	1,612,000	
	11.28.2005	11.29.2006 至 11.28.2015 11.29.2007 to 11.28.2015	0.548	7,800,000	-	-	1,664,000	6,136,000	
	11.28.2005	11.29.2007 至 11.28.2015 11.29.2008 to 11.28.2015	0.548	5,668,000	-	-	1,014,000	4,654,000	
	10.4.2006	11.29.2008 至 11.28.2015 10.5.2008 to 10.4.2016	0.492	3,750,000	-	-	2,000,000	1,750,000	
	10.4.2006	10.5.2008 至 10.4.2016 10.5.2009 to 10.4.2016	0.492	3,750,000	-	-	2,000,000	1,750,000	
	7.6.2008	10.5.2009 至 10.4.2016 7.6.2009 to 7.5.2017	0.449	-	1,250,000	-	-	1,250,000	0.207
	7.6.2008	7.6.2009 至 7.5.2017 7.6.2010 to 7.5.2017	0.449	_	1,250,000	_	-	1,250,000	0.214
	7.16.2008	7.6.2010 至 7.5.2017 7.16.2009 to 7.15.2017	0.420	-	250,000	-	250,000	-	0.182
	7.16.2008	7.16.2009 至 7.15.2017 7.16.2010 to 7.15.2017	0.420	-	250,000	-	250,000	_	0.188
	8.20.2008	7.16.2010 至 7.15.2017 8.20.2009 to 8.19.2017	0.315	_	1,250,000	_	-	1,250,000	0.147
	8.20.2008	8.20.2009 至 8.19.2017 8.20.2010 to 8.19.2017	0.315	-	1,250,000	-	-	1,250,000	0.151
	3.3.2009	8.20.2010 至 8.19.2017 3.3.2010 to 3.2.2018	0.310	-	250,000	-	-	250,000	0.145
	3.3.2009	3.3.2010 至 3.2.2018 3.3.2011 to 3.2.2018 3.3.2011 至 3.2.2018	0.310	-	250,000	-	-	250,000	0.151
				36,360,000	9,000,000	-	8,478,000	36,882,000	
Exercisable at the end of the year 於年結時可行使								20,228,000	
Weighted average exercise price 加權平均行使價				HK\$0.592 港幣0.592元	HK\$0.356 港幣0.356元	-	HK\$0.629 港幣0.629元	HK \$ 0.513 港幣0.513元	

25. SHARE OPTION SCHEMES (continued)

- (A) 2002 IDT International Option Scheme (continued)
 No share option was exercised during both years.
 - * It represents share options granted to a director who is appointed on April 1, 2008.

The Company has used the Black-Scholes option pricing model (the "Model") to value the share options granted during the year. The Model is one of the commonly used models to estimate the fair value of the option. The value of an option varies with different variables of certain subjective assumptions. Any change in the variables so adopted may materially affect the estimation of the fair value of an option.

Details of the fair values of share options determined at the date of grant using the Model with the inputs are as follows:

25. 購股權計劃(續)

- (A) 二零零二年萬威國際購股權計劃(續) 於本年度及往年度概無購股權獲行使。
- * 代表授予一名於二零零八年四月一日獲委任之 董事之購股權。

本公司已採用畢蘇期權定價模式(「該模式」)對年內授出之購股權進行估值。該模式為其中一種常用的期權公平價值估算模式。期權之價值取決於若干主觀假設的多項變數。所採用之變數如有變動,則期權公平價值之估算可能會受到重大影響。

以該模式釐定購股權於授出日期之公平價值的詳情,以及所輸入的資料如下:

		2009	2008
		111/40 404 111/40 040	LUKTO 240 LUKTO 445
Weighted average share price	加權平均股價	HK\$0.134 - HK\$0.310	HK\$0.310 - HK\$0.445
		港幣0.134元至港幣0.310元	港幣0.310元至港幣0.445元
Exercise price	行使價	HK\$0.134 - HK\$0.315	HK\$0.310 - HK\$0.449
		港幣0.134元至港幣0.315元	港幣0.310元至港幣0.449元
Expected volatility	預期波幅	46.885% - 52.46%	39.84% - 47.72%
Expected life	預期有效期	6 years - 6.5 years	5.5 years - 6 years
		6年至6.5年	5.5年至6年
Risk-free rate	無風險利率	1.167% - 3.418%	2.20% - 4.70%
Expected dividend yield	預期股息率	0.00%	0.00%

Expected volatility was determined by using the historical volatility of the Company's share price over the previous 5 years. The expected life used in the model has been adjusted, based on management's best estimate, for the effects of non transferability, exercise restrictions and behavioral considerations.

The Group recognised the total expense of HK\$0.6 million for the year ended March 31, 2009 (2008: HK\$0.4 million) in relation to share options granted by the Company.

預期波幅乃以本公司股價於過去五年的歷史波幅而決定。此模式中使用的預期有效期已按管理層就購股權不可轉讓的特點、行使限制及行為考慮因素而作出的最佳估計予以調整。

本集團於截至二零零九年三月三十一日止年度就本公司授出的購股權確認港幣0.6 百萬元(二零零八年:港幣0.4百萬元)之總開支。

25. SHARE OPTION SCHEMES (continued)

(B) IDTS Option Scheme

The IDTS Option Scheme was adopted on August 12, 1998 and terminated on August 12, 2008.

Pursuant to this scheme, the committee ("IDTS Committee") appointed by the board of directors of IDTS shall offer to grant options to selected eligible participants who may include full-time employees of IDT Holdings (Singapore) Limited ("IDTS") and its subsidiaries ("IDTS Group") and confirmed full-time employees of the Company and its subsidiaries not employed under the IDTS Group but who are involved in providing management services to the IDTS Group; and in both cases, the participants must have been in full-time employment for at least one year on or prior to the date of the grant of an option and are of the rank of supervisor (or equivalent rank) or above. A director of IDTS who satisfies the aforesaid criteria may only be granted an option if such grant of option and the related issue and allotment of shares of IDTS ("IDTS Shares") are approved by the shareholders of IDTS. Substantial shareholders of IDTS (as defined in the Companies Act of Singapore) are not eligible to participate in the IDTS Option Scheme.

The maximum number of IDTS Shares in respect of which options may be granted under the IDTS Option Scheme, when aggregated with any IDTS Shares subject to any other share option schemes of IDTS, shall not exceed 10% of the total issued share capital of IDTS from time to time. The total number of IDTS Shares in respect of which options may be granted to an eligible participant shall not exceed 25% of the total number of IDTS Shares in respect of which options may be granted under the IDTS Option Scheme. Not more than 50% of the total number of IDTS Shares in respect of which options may be granted under the IDTS Option Scheme may be granted to the executive directors of IDTS, general managers and staff of equivalent rank and above.

25. 購股權計劃(續)

(B) IDTS購股權計劃

IDTS購股權計劃於一九九八年八月十二日獲 採納,並於二零零八年八月十二日終止。

根據此計劃,IDTS董事會所委任之委員會 (「IDTS委員會」) 可向選定之合資格參與者 提呈授予購股權,此等人士可以包括IDT Holdings (Singapore) Limited(「IDTS」)及 其附屬公司(「IDTS集團」)之全職僱員,並 包括並非受僱於IDTS集團但負責提供管理 服務予IDTS集團之本公司及其附屬公司的 已確定全職僱員;而在此兩種情況,參與 者必須於獲授予購股權當日或之前最少全 職受僱一年,並任職主管(或同等職級)或 以上職級。須待IDTS股東批准授出購股權 並就此發行及配發IDTS股份(「IDTS股份」) 後,符合上述準則之IDTS董事方會獲授予 購股權。IDTS之主要股東(定義見新加坡 公司法)並不符合參與IDTS購股權計劃之 資格。

根據IDTS購股權計劃可能授出之購股權所涉及之IDTS股份上限數目,連同IDTS之任何其他購股權計劃所涉及之任何IDTS股份合計時,合共最多不得超過IDTS當時之已發行股本之10%。可授予每一位合資格。與者之購股權所涉及之IDTS股份總數之25%。不得超過根據IDTS購股權計劃可能授出之購股權所涉及之IDTS股份總數之25%。不得向IDTS之執行董事、總經理及同等及以上職級之員工,授予超過根據IDTS購股權計劃可能授出之購股權所涉及之IDTS股份總數逾50%。

25. SHARE OPTION SCHEMES (continued)

(B) IDTS Option Scheme (continued)

The subscription price for an option granted under the IDTS Option Scheme shall be the higher of (i) a price to be determined by the IDTS Committee, such price being not less than 85% of the average of the last dealt prices of the IDTS Shares ("IDTS Market Price") on the Singapore Exchange Securities Trading Limited ("SGX-ST") for the five consecutive trading days immediately preceding the date of grant; and (ii) the nominal value of a IDTS Share. In compliance with the requirements of Chapter 17 of the Rules Governing the Listing of Securities on the Stock Exchange (the "Listing Rules"), no option was granted with a subscription price set at a discount to the IDTS Market Price since September 1, 2001.

An offer for grant of an option under this scheme must be accepted within 30 days from the date of offer, and HK\$1 is payable as consideration on acceptance. A granted option shall be exercisable during the period commencing after the first anniversary of the date of grant (or such later date as the IDTS Committee may determine) and expiring on the date immediately preceding the fifth anniversary of the date of such grant.

Whilst the IDTS Option Scheme is subject to its scheme rules and the listing rules of the SGX-ST, the requirements under Chapter 17 of the Listing Rules, if more onerous, shall apply.

The vesting period of the scheme option is from the date of grant until the commencement of the exercise period.

There is no outstanding share option at March 31, 2008 and March 31, 2009. No share options was granted for both years.

25. 購股權計劃(續)

(B) IDTS購股權計劃(續)

根據IDTS購股權計劃所授出購股權之認購價,相當於下列較高者:(i)由IDTS委員會所釐定之價格,而該價格不少於IDTS股份於緊接授出日期前連續五個交易日在Singapore Exchange Securities Trading Limited(「新交所」)之平均最後買賣價(「IDTS市價」)之85%:及(ii) IDTS股份之面值。遵照聯交所證券上市規則(「上市規則」)第17章之規定,自二零零一年九月一日起,不得以對IDTS市價折讓之認購價授出購股權。

根據此計劃要約授出之購股權必須於要約日期起計30日內獲得接納,並須於接納時支付港幣1元作為代價。所授出之購股權可於授出日期(或IDTS委員會可能釐定之較後日期)第一週年起至緊接該授出日期第五週年前當日止期間予以行使。

儘管IDTS購股權計劃須受其計劃規則及新 交所之上市規則所規限,惟倘若上市規則 第17章之規定更為繁苛,則有關規定將告 適用。

購股權之歸屬期由授出日期開始,直至行 使期間開始為止。

於二零零八年三月三十一日及二零零九年 三月三十一日,並無尚未行使購股權。兩 年內並無授出購股權。

26. CAPITAL RISK MANAGEMENT

The Group manages its capital to ensure that entities in the Group will be able to continue as a going concern while maximising the return to stakeholders through the optimisation of the debt and equity balance. The Group's overall strategy remains unchanged from prior year.

The capital structure of the Group consists of bank borrowings and equity attributable to equity holders of the Company, comprising issued share capital and reserves.

The management of the Group reviews the capital structure on a regular basis. As part of this review, the management of the Group considers the cost of capital and the risks associates with the capital, and take appropriate actions to adjust the Group's capital structure.

27. FINANCIAL INSTRUMENTS Categories of financial instruments

26. 資本風險管理

本集團之資本管理旨在確保本集團內之所有實體均可持續經營,同時透過優化債務及股本結構為股東謀求最大回報。本集團之策略由去年 起維持不變。

本集團之資本架構包括銀行借貸及本公司股權 持有人應佔權益(包含已發行股本及儲備)。

本集團管理層定期審核資本結構。作為該審核 之一部分,本集團管理層考慮資本之成本及資 本之風險,並會採取適當措施調整本集團之資 本架構。

27. 財務工具 財務工具類別

		2009 HK\$'M 港幣百萬元	2008 HK\$'M 港幣百萬元
Financial assets Loans and receivables (including cash and	財務資產 貸款及應收款項(包括現金及		
cash equivalents)	等同現金項目)	921.8	1,070.7
Financial liabilities Held for trading	財務負債 持作買賣	4.4	0.2
Amortised cost	攤銷成本	456.0	561.0

Financial risk management objectives and policies

The Group's major financial instruments include trade and other receivables, long-term bank deposit, bank balances and cash, trade and other payables, bills payables, forward liabilities and borrowings. Details of these financial instruments are disclosed in respective notes. The risks associated with these financial instruments and the policies on how to mitigate these risks are set out below. The management manages and monitors these exposures to ensure appropriate measures are implemented on a timely and effective manner.

The financial instruments are fundamental to the Group's daily operations. The management manages and monitors these exposures to ensure appropriate measures are implemented on a timely and effective manner. There has been no change to the Group's exposure to market risks or the manner in which it manages and measures the risk.

財務風險管理目標及政策

本集團之主要財務工具包括應收賬款及其他 應收款項、長期銀行存款、銀行結餘及現金、 應付賬款及其他應付款項、應付票據、遠期負 債及借貸。該等財務工具詳情於各有關附註披 露。下文載列與該等財務工具有關之風險及如 何降低該等風險之政策。管理層管理及監控該 等風險,以確保及時和有效地採取適當措施。

財務工具為本集團日常營運的基礎。管理層管理及監察該等風險,以確保及時和有效地推行合適的措施。本集團所面對之市場風險,以及管理及衡量風險之方式並無變動。

27. FINANCIAL INSTRUMENTS (continued)

Financial risk management objectives and policies (continued)

Market risk

Currency risk

Several subsidiaries of the Group have foreign currency sales and purchases, which expose the Group to foreign currency risk.

The Group does not have a foreign currency hedging policy. However, the Group entered into certain foreign exchange forward contracts to manage the foreign currency exposures. Details of which are set out in note 22.

The carrying amounts of the Group's foreign currency denominated monetary assets and monetary liabilities at the reporting date are as follows:

27. 財務工具(續)

財務風險管理目標及政策(續)

市場風險

貨幣風險

本集團若干附屬公司進行外幣交易,以致本集 團須承受外幣風險。

本集團並無制定外匯對沖政策。然而,本集團 已訂立若干外匯遠期合約,以管理外匯風險。 有關詳情載於綜合財務報表附註22。

本集團以外幣定值之貨幣資產及貨幣負債於報告日期之賬面值載列如下:

			Liabilities 負債		ets 產
		2009	2008	2009	2008
		HK\$'M	HK\$'M	HK\$'M	HK\$'M
		港幣百萬元	港幣百萬元	港幣百萬元	港幣百萬元
USD	美元	24.4	28.4	579.3	574.2
Renminbi	人民幣	10.2	1.6	11.0	12.7
Euro	歐羅	_	0.6	9.9	70.9

Sensitivity analysis

The following table details the Group's sensitivity to a 5% (2008: 5%) increase and decrease in the functional currency of the respective group entities against the relevant foreign currencies. 5% (2008: 5%) is the sensitivity rate used when reporting foreign currency risk internally to key management personnel and represents management's assessment of the reasonably possible change in foreign exchange rates. The sensitivity analysis includes only outstanding foreign currency denominated monetary items and adjusts their translation at the year end for a 5% (2008: 5%) change in foreign currency rates. The analysis has excluded USD denominated monetary items as HKD, the functional currency of the group entity holding these monetary items, is pegged to USD. The directors consider that the currency risk in this regard is minimal. A positive number below indicates a decrease in post-tax profit for the years ended March 31, 2009 and 2008 where functional currency strengthens 5% against the relevant foreign currency. For a 5% weakening of functional currency of the respective group entities against the relevant foreign currency, there would be an equal and opposite impact on the post-tax profit and the balances below would be negative.

敏鋭度分析

下表詳列因應本集團對各有關集團實體之功能 貨幣兑有關外幣升值及減值5%(二零零八年: 5%)之敏鋭度。5%(二零零八年:5%)為向主 要管理人員在內部報告外匯風險所使用的敏鋭 度,及代表管理層對外幣匯率合理可能變動之 評估。敏鋭度分析僅包括現有以外匯定值的貨 幣資產,並於年底按5%(二零零八年:5%)的 外匯變動調整彼等的換算率。該分析並不包括 美元定值之貨幣項目,原因是持有此等貨幣項 目之集團實體之功能貨幣港元乃與美元掛鈎。 董事認為與此有關之貨幣風險屬微不足道。下 列正數表示倘功能貨幣兑有關外幣升值5%所 導致截至二零零九年及二零零八年三月三十一 日止年度分別出現税後溢利減少。倘各有關集 團實體之功能貨幣兑有關外幣貶值5%,將會 對稅後溢利造成相等及相反之影響,而下列結 餘將為負數。

27. FINANCIAL INSTRUMENTS (continued)

Financial risk management objectives and policies (continued)

Market risk (continued)

Sensitivity analysis (continued)

27. 財務工具(續)

財務風險管理目標及政策(續)

市場風險(續)

敏鋭度分析(續)

Effect on post-tax profit for the year 對除税後溢利 之影響

2009 2008 HK\$'M HK\$'M 港幣百萬元 港幣百萬元

人民幣 Renminbi 0.5 歐羅 2.9 Furo 0.4

For the outstanding foreign contracts, if the market bid forward foreign exchange rate of USD against the relevant currencies had been 5% higher/lower, post-tax profit for the year would increase/decrease by HK\$12.5M (2008: HK\$0.5M).

This analysis is prepared by using certain assumptions on a hypothetical situation. In management's opinion, the analysis is used for reference purpose and should not be considered a projection of the future profits or losses.

Interest rate risk

The Group is exposed primarily to cash flow interest rate risk in relation to variable-rate bank balances and bank borrowings (see notes 18 and 23 for details of these bank balances and bank borrowings). The Group currently does not have policy on hedging of interest rate risks. However, the management monitors interest rate exposures and will consider hedging significant interest rate risk should the need arise

The Group's exposures to interest rates on financial liabilities are detailed in the liquidity risk management section of this note. The Group's cash flow interest rate risk is mainly concentrated on the fluctuation of the Hong Kong Interbank Offered Rate and Singapore Interbank Offered Rate arising from the Group's Hong Kong and Singapore dollars borrowings at variable rates.

就未償付外匯合約而言,倘市場上競買美元兑 有關貨幣之遠期匯率時每調高/減低5%,則 本年度除税後溢利將增加/減少港幣12.5百萬 元(二零零八年:港幣0.5百萬元)。

此分析乃根據某些假定及假設情況而進行。管 理層認為此分析只用作參考,不應被視作未來 溢利或虧損的預測。

利率風險

本集團現金流量利率風險主要與浮動利率銀行 結餘及銀行借貸(該等銀行結餘及銀行借貸詳 情請參閱附註18及23)有關。本集團現時並無 任何利率風險對沖政策,但管理層會監察利率 風險及當有需要時將考慮對沖重大利率風險。

本集團於財務負債利率風險在流動資金風險管 理部份詳述。本集團現金流量利率風險主要集 中於由本集團之港幣及坡幣於不同利率之借 貸,及香港及新加坡銀行同業拆息變動所引致 之風險。

27. FINANCIAL INSTRUMENTS (continued)

Financial risk management objectives and policies (continued)

Market risk (continued)

Sensitivity analysis

The sensitivity analyses below have been determined based on the exposure to interest rates for variable-rate bank balances and bank borrowings at the balance sheet date. The analysis is prepared assuming these monetary assets and liabilities at the balance sheet date were outstanding for the whole year. A 50 basis point (2008: 50 basis point) increase or decrease is used when reporting interest rate risk internally to key management personnel and represents management's assessment of the reasonably possible change in interest rates.

If interest rates had been 50 basis points (2008: 50 basis points) higher/lower and all other variables were held constant, the Group's post-tax profit for the year ended March 31, 2009 would increase/decrease by HK\$1.4M (2008: increase/decrease by HK\$1.2M). This is mainly attributable to the Group's exposure to interest rates on its variable-rate bank balances and bank borrowings.

In management's opinion, the sensitivity analysis is unrepresentative of the inherent foreign exchange risk as the year end exposure does not reflect the exposure during the year.

Credit risk

As at March 31, 2009, the Group's maximum exposure to credit risk which will cause a financial loss to the Group due to failure to perform their obligations in relation to each class of recognised financial assets is the carrying amount of those assets as stated in the consolidated balance sheet. In order to minimise the credit risk, the management of the Group has delegated a team responsible for determination of credit limits, credit approvals and other monitoring procedures to ensure that follow-up action is taken to recover overdue debts. In addition, the Group reviews the recoverable amount of each individual trade receivable regularly to ensure that adequate impairment losses are made for irrecoverable amounts. In this regard, the directors of the Company consider that the Group's credit risk is significantly reduced.

The Group has no significant concentration of credit risk on trade receivables, with exposure spread over a number of counterparties and customers spread across diverse industries and geographical areas.

27. 財務工具(續)

財務風險管理目標及政策(續)

市場風險(續)

敏鋭度分析

以下敏鋭度分析乃根據於結算日之浮動利率銀行結餘及銀行借貸而釐定。該分析乃假設於結算日之此等貨幣資產及負債於全年維持不變而編製。增長或降低50個基點(二零零八年:50個基點)乃向主要管理人員在內部報告利率風險所使用的基點,並代表管理層對利率合理可能變動的評估。

倘利率提高/降低50個基點(二零零八年:50個基點)且所有其他變量保持不變,本集團截至二零零九年三月三十一日止年度之除稅後溢利可能增加/減少港幣1.4百萬元(二零零八年:增加/減少港幣1.2百萬元)。此乃主要歸因於本集團浮動利率銀行結餘及銀行借貸之利率風險。

在管理層之意見,此年終敏感度分析並不反映 全年之滙兑風險。

信貸風險

於二零零九年三月三十一日,本集團就對手方 未能就各類別已確認財務資產履行其責任而合 令本集團蒙受損失之最高信貸風險,為減輕 產負債表所載該等資產之賬面值。為減輕負 產負債表所載該等資產已指派一個小組負 。為減輕自 定信貸限額、信貸批核及其他監控程序, 定信貸限額、信貸抵取跟進措施。此 定信就收回逾期債項採取跟進措施。此 額 定就收回逾期債項採取跟進措施。 回金額確認 足 可收回金額確認 足 可收回金額確認 是 可以 而言,本公司董事認為本集團之信貸風險已大 為減輕。

本集團應收賬款並無高度集中之信貸風險,有 關風險乃分散至不同行業及地區之多個對手及 客戶。

27. FINANCIAL INSTRUMENTS (continued)

Financial risk management objectives and policies (continued)

Credit risk (continued)

The credit risk for bank deposits is considered minimal as such amounts are placed in banks with high credit ratings.

Liquidity risk

In the management of the liquidity risk, the Group monitors and maintains a level of cash and cash equivalents deemed adequate by the management to finance the Group's operations and mitigate the effects of fluctuations in cash flows. The management monitors the utilisation of bank borrowings and ensures compliance with loan covenants.

The following table details the Group's contractual maturity for its financial liabilities. For non-derivative financial liabilities, the table has been drawn up based on the undiscounted cash flows of financial liabilities based on the earliest date on which the Group can be required to pay. The table includes both interest and principal cash flows.

For derivative instruments settled on a net basis, undiscounted net cash outflows are presented.

Liquidity and interest risk tables

27. 財務工具(續)

財務風險管理目標及政策(續)

信貸風險(續)

銀行存款方面之信貸風險被視為極低,因該等 款項乃存放於高信貸評級之銀行。

流動資金風險

於管理流動資金風險方面,本集團監控及維持 管理層認為足夠之現金及等同現金項目水平, 以為本集團經營業務提供資金及減低現金流量 波動之影響。管理層監控銀行借貸之運用情況 及確保遵從貸款契諾。

下表詳列本集團財務負債之合約到期日。就非 衍生財務負債而言,該表乃根據按本集團可償 還之最早日期計算之財務負債之未貼現現金流 量編製。該表包括利率及本金現金流量。

就按淨額基準結算之衍生工具而言,其未貼現 之現金流出淨額如下。

流動資金及利率風險表

		Weighted average effective interest rate 加權平均 實際利率 %	Within 3 months 三個月內 HK\$'M 港幣百萬元	3 months to 1 year 三個月至 一年 HK\$'M 港幣百萬元	1 – 5 years 一至五年 HK \$ [*] M 港幣百萬元	Total undiscounted cash flows 未貼現 現金流量總額 HK\$'M 港幣百萬元	Carrying amount at 3.31.2009 於三月三十一日 賬面值 HK\$'M 港幣百萬元
2009	二零零九年						
Non-derivative financial liabilities	非衍生財務負債						
Trade and other payables	應付賬款及其他應付款項	-	92.9	12.7	0.2	105.8	105.8
Bills payable	應付票據	-	1.0	-	-	1.0	1.0
Bank overdrafts	銀行透支	8.13	18.9	-	-	18.9	18.6
Bank loans – variable rate	銀行貸款一浮動利率	2.12	186.0	147.3	-	333.3	330.6
Obligations under finance	財務租約債務						
leases		3.84	0.9	2.8	1.5	5.2	4.9
			299.7	162.8	1.7	464.2	460.9
Derivative settled net Foreign currency forward	按淨額基準結算之衍生工具 外匯遠期合約						
contracts	/ 1 — New / 13 H IN 3		4.3	0.1	-	4.4	4.4

27. FINANCIAL INSTRUMENTS (continued)

Financial risk management objectives and policies (continued)

Liquidity risk (continued)

Liquidity and interest risk tables (continued)

27. 財務工具(續) 財務風險管理目標及政策(續)

流動資金風險(續)

流動資金及利率風險表(續)

		Weighted average effective interest rate 加權平均 實際利率 %	Within 3 months 三個月內 HK\$'M 港幣百萬元	3 months to 1 year 三個月至 一年 HK\$′M 港幣百萬元	1 – 5 years 一至五年 HK\$'M 港幣百萬元	Total undiscounted cash flows 未貼現 現金流量總額 HK\$'M 港幣百萬元	Carrying amount at 3.31.2008 於三月三十一日 賬面值 HK\$'M 港幣百萬元
2008	二零零八年						
Non-derivative financial liabilities	非衍生財務負債						
Trade and other payables	應付賬款及其他應付款項	_	161.4	-	_	161.4	161.4
Bills payable	應付票據	1.76	7.3	-	-	7.3	7.2
Bank overdrafts	銀行透支	7.44	12.8	-	-	12.8	12.6
Bank loans – variable rate	銀行貸款-浮動利率	3.72	282.4	22.6	82.8	387.8	379.8
Obligations under finance	財務租約債務						
leases		3.84	0.9	2.6	4.5	8.0	7.4
			464.8	25.2	87.3	577.3	568.4
Derivative settled net Foreign currency forward	按淨額基準結算之衍生工具 外匯遠期合約						
contracts			0.2	-	-	0.2	0.2

Fair value

The fair value of financial assets and financial liabilities are determined in accordance with generally accepted pricing models based on discounted cash flow analysis using prices or rates from observable current market transactions as input.

The directors consider that the carrying amounts of financial assets and financial liabilities recorded at amortised cost in the consolidated financial statements approximate their fair values.

公平價值

財務資產及財務負債之公平價值乃採用從可觀 測現行市場交易之價格或利率作為輸入數據, 按現時相關之市場率以貼現現金流動分析之一 般公認之價格模式計算。

董事認為於綜合財務報表中以攤銷成本記錄之 財務資產及財務負債之賬面值與其公平價值相 若。

28. MAJOR NON-CASH TRANSACTIONS

During the year ended March 31, 2009, the Group entered into a finance lease in respect of property, plant and equipment with a total capital value at the inception of the lease of HK\$0.8 million (2008: HK\$7.9 million).

29. OPERATING LEASE COMMITMENTS

At the balance sheet date, the Group was committed to make the following future minimum lease payments under non-cancellable operating leases which fall due as follows:

28. 重大非現金交易

截至二零零九年三月三十一日止年度,本集團就物業、機器及設備訂立財務租約,有關資本總值於訂立租約時為港幣0.8百萬元(二零零八年:港幣7.9百萬元)。

29. 經營租約安排

於結算日,本集團根據不可撤銷之經營租約未 來最低租約付款承擔如下:

		2009 HK\$′M 港幣百萬元	2008 HK\$'M 港幣百萬元
Office equipment and motor vehicles	辦公室設備及汽車		
Within one year	一年之內	0.7	1.7
In the second to fifth year inclusive	二至五年內(包括首尾兩年)	1.1	0.2
		1.8	1.9
Rented premises	租賃物業		
Within one year	一年之內	30.6	52.5
In the second to fifth year inclusive	二至五年內(包括首尾兩年)	29.5	62.1
After five years	五年後	9.0	19.5
		69.1	134.1

Operating leases relate to office equipment, motor vehicles and rented premises with lease terms of between 2 to 10 years. All operating lease contracts contain market review clauses in the event that the Group exercises its option to renew. The Group does not have an option to purchase the leased asset at the expiry of the lease period.

Certain retail outlets include payment obligations with rentals varied with gross revenue. The additional rental payable (contingent rents) is determined generally by applying pre-determined percentages to future sales less the basic rentals of the respective leases.

經營租約乃關於辦公室設備、汽車及租賃物業之租約,租約期為兩至十年,所有經營租約包含市場修訂條款,容許本集團行使其續約權。本集團於租約期滿後無權購買租賃資產。

若干零售經銷店之付款承擔乃為租金隨總收入 變動,額外應付租金(或有租金)一般應用以未 來銷售額之既定百份比扣除個別租約的基本租 金後釐定。

30. CAPITAL COMMITMENTS

30. 資本承擔

		2009 HK\$′M 港幣百萬元	2008 HK\$'M 港幣百萬元
Capital expenditure in respect of acquisition of property, plant and equipment – authorised but not contracted for	有關購買物業、機器及設備 之資本開支 一已獲批准但尚未訂約	-	2.1
 contracted for but not provided in the consolidated financial statements 	一已訂約但尚未於綜合財務 報表作出撥備	1.9	12.6
		1.9	14.7

31. RETIREMENT BENEFITS SCHEMES

The Group principally operates defined contribution retirement schemes for all qualifying employees, including directors. The assets of the schemes are held separately from those of the Group in funds under the control of independent trustees.

The retirement scheme cost represents contributions payable to the funds by the Group at rates specified in the rules of the schemes. Where there are employees who leave the schemes prior to vesting fully in the contributions, the contributions payable by the Group are reduced by the amount of forfeited contributions.

The Group operates a Mandatory Provident Fund Scheme (the "MPF" Scheme) for all qualifying employees in Hong Kong. All qualifying employees are required to participate in the MPF Scheme. Mandatory benefits are being provided under the MPF Scheme.

The employees of the Company's PRC subsidiaries are members of the state-managed retirement benefits scheme operated by the PRC government. The Company's PRC subsidiaries are required to contribute a certain percentage of their payroll to the retirement benefits scheme to fund the benefits. The only obligation of the Group with respect to the retirement benefits scheme is to make the required contributions under the scheme.

31. 退休保障計劃

本集團主要為全體合資格僱員(包括董事)設立 定額供款退休保障計劃。該計劃之資產與本集 團之資產分開持有,並由獨立信託人以基金形 式監管。

退休保障計劃費用指本集團根據計劃條款中列 明之比率向基金撥支之供款。若僱員在可獲得 全數供款前即退出該計劃,則被沒收之僱主供 款將用以減低本集團日後應付之供款額。

本集團為香港全體合資格僱員設立強制性公積 金計劃(「強積金計劃」)。所有合資格僱員均須 參加強積金計劃,其強制性福利根據強積金計 劃提供。

本公司中國附屬公司之僱員為中國政府管理之 國家管理退休保障計劃成員。本公司之中國附 屬公司須向退休保障計劃提供工資之一定百分 率以支持基金運作。本集團就退休保障計劃之 僅有責任為根據計劃作出所須供款。

32. RELATED PARTY TRANSACTIONS/BALANCES

Compensation of key management personnel

The remuneration of key management during the year was as follows:

32. 關連人士交易主要管理人員酬金

本年度之主要管理人員酬金如下:

		2009 HK\$'M 港幣百萬元	2008 HK\$'M 港幣百萬元
Short-term benefits Post-employment benefits	短期福利 離職後福利	15.1 0.5	12.8 1.3
		15.6	14.1

The remuneration of key management is determined by the remuneration committee having regard to the performance of individuals and market trends.

主要管理人員之酬金由薪酬委員會按個別人士之表現及市場薪酬水平釐定。

33. PRINCIPAL SUBSIDIARIES

Details of the Company's principal subsidiaries, all of which are indirectly wholly-owned by the Company except for those subsidiaries within the LCD consumer electronic products business division which are 66% (2008: 64%) indirectly owned by the Company, at March 31, 2009 and 2008 are as follows:

33. 主要附屬公司

本公司各主要附屬公司(除液晶體顯示電子消費產品業務部門旗下分公司,本公司間接持有66%(二零零八年:64%)外,均為本公司間接全資擁有)於二零零九年及二零零八年三月三十一日之詳情如下:

	:	2009	2008		
		Nominal value		Nominal value	
	Place of	of issued	Place of	of issued	
	incorporation/	ordinary share/	incorporation/	ordinary share/	
Name of subsidiary	establishment	registered capital	establishment	registered capital	Principal activities
		已發行		已發行	
	註冊成立/	普通股份面值/	註冊成立/	普通股份面值/	
附屬公司名稱	成立地點	註冊資本	成立地點	註冊資本	主要業務
LCD consumer electronic products business 液晶體顯示電子消費產品業務					
IDT Holdings (Singapore) Limited *	Singapore	S\$35,122,525	Singapore	\$\$35,122,525	Investment holding
	新加坡	新加坡幣	新加坡	新加坡幣	投資控股
		35,122,525 元		35,122,525元	
Exact-Time Company Limited	Hong Kong	HK\$2	Hong Kong	HK\$2	Manufacture of consumer electronic products and plastic parts and provision of surface mount technology assembly services
香港利威電業有限公司	香港	港幣2元	香港	港幣2元	製造電子消費產品及塑膠部件 及提供表面接合技術服務

^{*} The Company is listed in Singapore.

33. PRINCIPAL SUBSIDIARIES (continued)

	2	2009	:	2008	
Name of subsidiary	Place of incorporation/ establishment	Nominal value of issued ordinary share/ registered capital 已發行 普通股份面值/	Place of incorporation/ establishment	Nominal value of issued ordinary share/ registered capital 已發行 普通股份面值/	Principal activities
附屬公司名稱	成立地點	註冊資本	成立地點	註冊資本	主要業務
Cheer Win Electronics (Shenzhen) Co. Ltd. (Note 2)	PRC	US\$420,000	PRC	US\$420,000	Manufacture and sales of consumer electronic products
展科電子(深圳)有限公司(附註2)	中國	420,000美元	中國	420,000美元	產銷電子消費產品
Huger Electronics GmbH	Germany	DM3,500,000 (Note 4)	Germany	DM3,500,000 (Note 1)	Marketing and distribution of consumer electronic products
	德國	3,500,000馬克 (附註4)	德國	3,500,000馬克 (附註1)	推廣及分銷電子消費產品
IDT Technology Limited	Hong Kong	HK\$2	Hong Kong	HK\$2	Trading of consumer electronic products
萬威科研有限公司	香港	港幣2元	香港	港幣2元	經銷電子消費產品
Rich Win Electronics Limited	Hong Kong	HK\$2	Hong Kong	HK\$2	Trading of consumer electronic products
利與電業有限公司	香港	港幣2元	香港	港幣2元	經銷電子消費產品
Digital media products business 數碼媒體產品業務					
King Win Electronics Limited	Hong Kong	HK\$20	Hong Kong	HK\$20	Manufacture of consumer electronic products
金威電業有限公司	香港	港幣20元	香港	港幣20元	製造電子消費產品
IDT Data System Limited	Hong Kong	HK\$2	Hong Kong	HK\$2	Trading of consumer electronic products
萬威電子文儀有限公司	香港	港幣2元	香港	港幣2元	經銷電子消費產品
IDT Sonicvision Limited	Hong Kong	HK\$100	Hong Kong	HK\$100	Trading of consumer electronic products
萬威影音科技有限公司	香港	港幣100元	香港	港幣100元	經銷電子消費產品

33. PRINCIPAL SUBSIDIARIES (continued)

		2009	2008		
Name of subsidiary	Place of incorporation/ establishment	Nominal value of issued ordinary share/ registered capital 已發行	Place of incorporation/ establishment	Nominal value of issued ordinary share/ registered capital 已發行	Principal activities
附屬公司名稱	註冊成立/ 成立地點	普通股份面值/ 註冊資本	註冊成立/ 成立地點	普通股份面值/註冊資本	主要業務
Electronic learning products business 電子教學產品業務					
Ming Win Electronics Limited	Hong Kong	HK\$2	Hong Kong	HK\$2	Manufacture of consumer electronic products
明威電業有限公司	香港	港幣2元	香港	港幣2元	製造電子消費產品
IDT Electronic Products Limited	Hong Kong	HK\$2	Hong Kong	HK\$2	Trading of consumer electronic products
萬威電子工業有限公司	香港	港幣2元	香港	港幣2元	經銷電子消費產品
Telecommunication products business 電訊產品業務					
Auto System Technology Limited	Hong Kong	HK\$20	Hong Kong	HK\$20	Manufacture of consumer electronic products
訊威科技有限公司	香港	港幣20元	香港	港幣20元	製造電子消費產品
Integrated Display Technology Telecommunications (Shenzhen) Co., Ltd. (Note 2)	PRC	RMB11,000,000	PRC	RMB11,000,000	Manufacture and sales of telecommunication products
萬威電訊(深圳)有限公司(附註2)	中國	人民幣11,000,000元	中國	人民幣11,000,000元	產銷電訊產品
Super Win Electronics Limited	Hong Kong	HK\$2	Hong Kong	HK\$2	Manufacture of telecommunication products
訊威電業有限公司	香港	港幣2元	香港	港幣2元	製造電訊產品
IDT Communication Technology Limited	Hong Kong	HK\$2	Hong Kong	HK\$2	Trading of telecommunication products
萬威通訊科技有限公司	香港	港幣2元	香港	港幣2元	經銷電訊產品
Tekcom Industries Limited	Hong Kong	HK\$10,000	Hong Kong	HK\$10,000	Trading of telecommunication products
德金(電訊)工業有限公司	香港	港幣10,000元	香港	港幣10,000元	經銷電訊產品

33. PRINCIPAL SUBSIDIARIES (continued)

		2009	:	2008		
Name of subsidiary	Place of incorporation/ establishment	Nominal value of issued ordinary share/ registered capital 已發行	Place of incorporation/ establishment	Nominal value of issued ordinary share/ registered capital 已發行	Principal activities	
附屬公司名稱	註冊成立/ 成立地點	普通股份面值/ 註冊資本	註冊成立/ 成立地點	普通股份面值/註冊資本	主要業務	
Sales and distribution business 銷售及分銷業務						
Oregon Scientific Asia Pacific Limited	Hong Kong	HK\$2	Hong Kong	HK\$2	Marketing and distribution of consumer electronic products	
歐西亞(亞太)有限公司	香港	港幣2元	香港	港幣2元	推廣及分銷電子消費產品	
Oregon Scientific Australia Pty Limited	Australia	A\$6,010,000	Australia	A\$6,010,000	Marketing and distribution of consumer electronic product:	
	澳洲	6,010,000澳元	澳洲	6,010,000澳元	推廣及分銷電子消費產品	
Oregon Scientific Brasil Ltda	Brazil	BRL11,332,974	Brazil	BRL11,332,974	Marketing and distribution of consumer electronic product	
	巴西	11,332,974雷亞爾	巴西	11,332,974雷亞爾	推廣及分銷電子消費產品	
Oregon Scientific (Deutschland) GmbH	Germany	DM2,550,000	Germany	DM2,550,000	Marketing and distribution consumer electronic product	
	德國	2,550,000馬克	德國	2,550,000馬克	推廣及分銷電子消費產品	
Oregon Scientific France S.A.R.L.	France	EUR3,500,000	France	EUR3,500,000	Marketing and distribution of consumer electronic product	
	法國	3,500,000歐羅	法國	3,500,000歐羅	推廣及分銷電子消費產品	
Oregon Scientific Global Distribution Limited	Hong Kong	HK\$2	Hong Kong	HK\$2	Marketing and distribution of consumer electronic product	
歐西亞環球有限公司	香港	港幣2元	香港	港幣2元	推廣及分銷電子消費產品	
Oregon Scientific Hong Kong Limited	Hong Kong	HK\$500,000	Hong Kong	HK\$500,000 (Note 3)	Marketing and distribution of consumer electronic product	
歐西亞香港有限公司	香港	港幣500,000元	香港	港幣500,000元 (附註3)	推廣及分銷電子消費產品	
Oregon Scientific Ibérica, S.A.	Spain	EUR300,000	Spain	EUR300,000	Marketing and distribution of consumer electronic product	
	西班牙	300,000歐羅	西班牙	300,000歐羅	推廣及分銷電子消費產品	
Oregon Scientific Italia S.p.A.	Italy	EUR2,156,000	Italy	EUR2,156,000	Marketing and distribution of consumer electronic product	
	意大利	2,156,000歐羅	意大利	2,156,000歐羅	推廣及分銷電子消費產品	

33. PRINCIPAL SUBSIDIARIES (continued)

	2009		2008		
Name of subsidiary	Place of incorporation/ establishment	Nominal value of issued ordinary share/ registered capital 已發行 普通股份面值/	Place of incorporation/ establishment	Nominal value of issued ordinary share/ registered capital 已發行 普通股份面值/	Principal activities
附屬公司名稱 ————————————————————————————————————	成立地點	註冊資本	成立地點	註冊資本 ——————	主要業務
Oregon Scientific South East Asia Pte. Limited	Singapore	S\$100,000	Singapore	S\$100,000	Marketing and distribution of consumer electronic products
	新加坡	新加坡幣100,000元	新加坡	新加坡幣100,000元	推廣及分銷電子消費產品
Oregon Scientific (U.K.) Limited	United Kingdom	GBP2,400,002	United Kingdom	GBP2,400,002	Marketing and distribution of consumer electronic products
	英國	2,400,002英鎊	英國	2,400,002英鎊	推廣及分銷電子消費產品
Oregon Scientific, Inc.	United States of America	US\$2,060,000	United States of America	US\$2,060,000	Marketing and distribution of consumer electronic products
	美國	2,060,000美元	美國	2,060,000美元	推廣及分銷電子消費產品
Oregon Scientific Enterprise (Shanghai) Company Limited (Note 2)	PRC	US\$2,440,000	PRC	US\$2,440,000 (Note 5)	Marketing and distribution of consumer electronic products
歐西亞貿易(上海)有限公司(附註2)	中國	2,440,000美元	中國	2,440,000美元 (附註5)	推廣及分銷電子消費產品
Oregon Scientific Trading (Beijing) Company Limited (Note 2)	PRC	US\$900,000	PRC	US\$900,000	Marketing and distribution of consumer electronic products
歐西亞商貿(北京)有限公司(附註2)	中國	900,000美元	中國	900,000美元	推廣及分銷電子消費產品
IDT (Japan) Limited	Japan	JPY30,000,000	Japan	JPY30,000,000	Trading of consumer electronic products
	日本	30,000,000日圓	日本	30,000,000日圓	經銷電子消費產品
IPM Concepts Limited	Hong Kong	HK\$2	Hong Kong	HK\$2	Trading of consumer electronic products
	香港	港幣2元	香港	港幣2元	經銷電子消費產品
Corporate 公司業務					
Integrated Display Technology Limited	Hong Kong	HK\$6,000,000	Hong Kong	HK\$6,000,000	Provision of group administrative services
萬威科技有限公司	香港	港幣6,000,000元	香港	港幣6,000,000元	提供集團行政服務
IDT Electronic Technology (Shenzhen) Company Limited (Note 2)	PRC	US\$6,300,000	PRC	US\$6,300,000	Provision of group research and development services
萬威電子科技(深圳)有限公司(附註2)	中國	6,300,000美元	中國	6,300,000美元	提供集團研究及開發服務
IDT Technology Development (Shenzhen) Company Limited (Note 2)	PRC	US\$420,000	PRC	US\$420,000	Provision of group research and development services
萬威科技開發(深圳)有限公司(附註2)	中國	420,000美元	中國	420,000美元	提供集團研究及開發服務

33. PRINCIPAL SUBSIDIARIES (continued)

Note 1: Huger Electronics GmbH has paid-up surplus of DM1,800,000 in addition to the issued share capital of DM3,500,000.

Note 2: These are wholly foreign owned enterprises established in the PRC

Note 3: Additional 499,998 shares of HK\$1 each was issued and allotted to the existing shareholder on April 23, 2007 and the registered and issued share capital was then increased to HK\$500,000.

Note 4: Huger Electronic GmbH has carried out a capital reduction of its issued share capital from DM3,500,000 to Euro25,000 on April 30, 2008.

Note 5: The registered share capital of the Company was increased from US\$2,200,00 to US\$2,440,000 on July 10, 2007.

Except for Exact-Time Company Limited, King Win Electronics Limited, Ming Win Electronics Limited and Super Win Electronics Limited which operate in the PRC and the investment holding companies which have no definite place of operation, all of the above subsidiaries operate principally in their respective place of incorporation/establishment.

The above table lists the subsidiaries of the Company which, in the opinion of the directors, principally affect the results or assets of the Group. To give details of other subsidiaries would, in the opinion of the directors, result in particulars of excessive length.

None of the subsidiaries had any debt securities outstanding at the end of the year, or at any time during the year.

33. 主要附屬公司(續)

附註1: 除已發行股本3,500,000馬克外, Huger Electronics GmbH擁有繳入盈餘1,800,000 馬克。

附註2: 於中國成立之全外資企業。

附註3: 於二零零七年四月二十三日,額外 499,998股每股面值港幣1元發行及配發予 現有股東,註冊及已發行股本其後增至港 幣500,000元。

附註4: Huger Electronic GmbH於二零零八年四月 三十日進行股本削減,據此其已發行股本 由3,500,000馬克削減至25,000歐羅。

附註5: 於二零零七年七月十日,該公司之註冊 股本由2,200,000美元增加至2,440,000美元。

除香港利威電業有限公司、金威電業有限公司、明威電業有限公司及訊威電業有限公司在中國經營以及投資控股公司沒有特定經營地點外,上述各主要附屬公司均主要在其註冊成立/成立地點經營。

上表只列出董事會認為對本集團業績或資產值 有重要影響之附屬公司。董事會認為詳細列明 其他附屬公司之資料將過於冗長。

於年結日或本年度任何時間內,各附屬公司均 無任何尚未償還之債務證券。

Offices & Facilities 辦事處及廠房

Hong Kong Headquarters IDT International Limited Integrated Display Technology Limited

Block C, 9/F., Kaiser Estate, 41 Man Yue Street, Hunghom, Kowloon, Hong Kong

Tel: 852 2764 7873 Fax: 852 2765 6620 Email: idthk@idthk.com Website: www.idthk.com

PRC manufacturing facilities IDT R&D Centre

Chentian Industrial Estate, Xixiang, Bao An, Shenzhen, PRC Tel: 86 755 2970 1188 Fax: 86 755 2970 9025

EUROPE

Oregon Scientific Italia S.p.A.

Centro Direzionale Colleoni, Palazzo Taurus 2, Viale Colleoni, 3 20041 Agrate Brianza (MI), Italy Tel: 39 039 656 181 Fax: 39 039 643 3111 Email: info@oregonscientific.it

Oregon Scientific Iberica, S.A.

Website: www.oregonscientific.it

C/Calendula, 95 Edificio O. Miniparc II, La Moraleja, 28109 Alcobendas, Madrid, Spain

Tel: 34 91 650 3795 Fax: 34 91 650 3856

Email: sales@oregonscientific.es Website: www.oregonscientific.es

Oregon Scientific (U.K.) Limited

Unit 1, The Switchback, Gardner Road, Maidenhead, Berkshire SL6 7RJ, UK Tel: 44 1 628 580 154 Fax: 44 1 628 634 981

Email: enquiries@oregonuk.com Website: www.oregonscientific.co.uk

Oregon Scientific France S.A.R.L.

3 Avenue Rue Francis de Pressense, 93200 Saint Denis, France Tel: 33 1 5593 2688 Fax: 33 1 5593 2699

Email: info@oregonscientific.fr Website: www.oregonscientific.fr

Oregon Scientific (Deutschland) GmbH Huger Electronics GmbH

Siemensstraße 3, 63263 Neu-Isenburg, Germany

Tel: 49 6102 7985 388 Fax: 49 6102 7985 389

Email: info@oregonscientific.de Website: www.oregonscientific.de

NORTH AMERICA

Oregon Scientific, Inc. Portland Office

19861 SW 95th Avenue, Tualatin, Oregon 97062, USA Tel: 1 503 783 5100

Fax: 1 503 691 6208 Email: info@oscientific.com

Website: www2.oregonscientific.com

Oregon Scientific, Inc. Massachusetts Office

200 Friberg Parkway, Suite 1010, Westborough, MA 01581, USA

Tel: 1 508 475 0030 Fax: 1 508 519 0078 Email: info@oscientific.com Website: www2.oregonscientific.com

LATIN AMERICA

Oregon Scientific Brasil Limitada

Av. Ibirapuera, 2.907sl. 1614/1615/1616, Bourbon Convention Ed. CommercialState - Moema, São Paulo-SP CEP 04029-200,

Brazil

Tel: 55 11 5091 6720 Fax: 55 11 5091 6711

Email: osb@oregonscientific.com.br Website: www.oregonscientific.com.br

ASIA PACIFIC

Oregon Scientific Global Distribution Limited

Oregon Scientific Hong Kong Limited

Block C, 9/F., Kaiser Estate, 41 Man Yue Street, Hunghom, Kowloon, Hong Kong Tel: 852 2764 7873

Tel: 852 2764 7873 Fax: 852 2765 7435

Email: info@oregonscientific.com Website: www.oregonscientific.com.hk www.oregonscientific.com

Oregon Scientific Enterprise (Shanghai) Limited

(Officially known as 歐西亞貿易(上海)

有限公司) 18F, Harbour Ring Huangpu Centre,

No. 98 Liu He Road, Shanghai 200001, PRC Tel: 86 21 6350 7072 Fax: 86 21 6350 7074

Email: os-shanghai@oregonscientific.com Website: www.oregonscientific.com.cn

Oregon Scientific Trading (Beijing) Co., Ltd

(Officially known as 歐西亞貿易(北京)

有限公司)

Room 1902 Building 10, Jianwai SOHO, 39 East 3rd-Ring Road, Chaoyang District,

Beijing 100022, PRC Tel: 86 10 5869 9065 Fax: 86 10 5869 9095

Email: os-beijing@oregonscientific.com Website: www.oregonscientific.com.cn

Oregon Scientific Australia Pty Limited

G01.4 Talavera Road, North Ryde, NSW 2113, Australia Tel: 61 2 8297 4700

Fax: 61 2 9262 2700

Email: info@oregonscientific.com.au Website: www.oregonscientific.com.au

Oregon Scientific (Japan) Limited IDT (Japan) Limited

Yuemu Building, 8/F., 1-14-5, Higashi-Ueno, Taito-ku, Tokyo 110-0015, Japan

Tel: 81 3 3837 3791 Fax: 81 3 3837 3980 Email: general@idtj.co.jp

Website: www.oregonscientific.com



IDT INTERNATIONAL LIMITED 萬威國際有限公司

(Incorporated in Bermuda with limited liability) (於百慕達註冊成立之有限公司) (Stock code 股份代號: 167)